Annual Report and Accounts

For the year ended 31 March 2023

Arts Council England, Grant-in-Aid and National Lottery Distribution 2022/23

Arts Council England HC 1509



Arts Council England grant-in-aid and National Lottery distribution annual report and accounts 2022-2023

For the period 1 April 2022 to 31 March 2023

Presented to Parliament pursuant to sections 34(3) and 35(5) of the National Lottery Act 1993 (as amended by the National Lottery Act 1998 and National Lottery Act 2006).

Ordered by the House of Commons to be printed on 28 June 2023

HC 1509



© Arts Council England Copyright 2023

OGL

This publication is licensed under the terms of the Open Government Licence v3.0 except where otherwise stated. To view this licence, visit nationalarchives.gov.uk/doc/opengovernment-licence/version/3.

Where we have identified any third party copyright information you will need to obtain permission from the copyright holders concerned.

This publication is available at www.gov.uk/official-documents.

Any enquiries regarding this publication should be sent to us at

Arts Council England The Hive 49 Lever Street Manchester M1 1FN

Website: www.artscouncil.org.uk

Phone: 0845 300 6200

Email: enquiries@artscouncil.org.uk Textphone: +44(0) 161 934 4428

ISBN 978-1-5286-4174-6

[Standard print version] Printed on paper containing 40% recycled fibre content minimum

[Standard print version] Printed in the UK Printed in the UK by HH Associates Ltd. on behalf of the Controller of His Majesty's Stationery Office

Contents

Trustees Annual Report

01. Chair's report: page 06

02. Chief Executive's report: page 09

Performance Report

03. Performance report: page 18

04. Sustainability report: page 72

Accountability Report

05. Trustees' report and management commentary: page 82

06. Remuneration and Staff report: page 118

07. Strategic report: page 146

08. Grant-in-Aid accounts: page 163

09. Lottery distribution accounts: page 310

10. National Lottery report: page 383

01. Chair's Report

When we launched our strategy 'Let's Create' in January 2020, I acknowledged that the next decade would pose challenges and that the creative and cultural sector had a special role in helping our whole society to respond to them. However, none of us could have predicted the size of the obstacles placed in our path by the coronavirus pandemic and the rising cost of living.

'Let's Create' may have been written before the precise nature of the challenges became clear, but it set out a vision of the changes that were needed if the creative and cultural sector were to remain responsive, relevant, and resilient into the future. That vision was shaped through extensive three-year conversations and consultations with the public and arts organisations across England and I believe it has helped us to observe the creative and cultural landscape from a new perspective. 'Let's Create' became a route map setting out how we might achieve our ambition that, by 2030, our country would be one in which the creativity of each of us is valued and given the chance to flourish, and where everyone has access to a remarkable range of high-quality cultural experiences. At its heart lie the goals of inclusiveness and excellence.

In November, we announced the first National Portfolio in which our funding decisions were firmly rooted in the Outcomes and Investment Principles of 'Let's Create'. This was a heavily competitive investment round with more than 1,700 organisations applying to receive the regular funding being part of the portfolio secures. In comparison, the last portfolio attracted around 1,200 applications.

We believe that the organisations selected to be part of the new portfolio have allowed us to achieve a balance of investment which will improve the overall strength of our nation's creative and cultural life. It ensures that more places receive a share of the investment we make with money from taxpayers and National Lottery players, with more people being able to enjoy ambitious creative activities and stimulating cultural experiences closer to their homes. As the development agency for creativity and culture, our role is to lift our eyes to the future. This portfolio recognises ambition and excellence in both emerging and established organisations across all artforms and at all scales. It should make sure that, wherever you live and whatever your background, you will be able to experience the passion and benefits that a full creative and cultural life can bring.

Inevitably, as a public body, the decisions have attracted scrutiny and discussion. This is only right. In a healthy society the investment of public money should be debated, but the principles on which those decisions are founded should also be explained and understood. Difficult choices were made but they were consistently applied and were shaped by the vision and ambition in 'Let's Create'.

I have touched briefly upon the unexpected challenges that we have faced over the last three years. One of those was the instruction we received from the then Secretary of State as the application process for the 2023-26 Investment Programme was being drawn up. Ministerial instructions to the Arts Council are not unusual, they are the mechanism by which a government can achieve its policy aims. This one directed us to move funding amounting to £24 million away from London. The process of shifting the proportion we spend out of London may have been speeded up by the instruction we received, but it is not a new idea. It is part of our commitment to making sure that everyone across the whole of England shares in the benefits that creative and cultural activities can bring. On one hand, our job was to increase investment elsewhere in the country, especially in those places where historically our investment has been low, to create the environment for creativity and culture to

flourish and provide opportunities for those with talent to develop and sustain their careers. While on the other, it was making sure that London remains a national and international cultural powerhouse and maintains its important place in our nation's creative ecology. It created a tough balance to achieve, and led to difficult decisions being taken. The government recognised that the decisions sit with the Arts Council. This protects both the sector and government from the risk of political interference, or the appearance of it, in individual funding decisions. We look forward to working with the ministerial team at the Department for Culture, Media and Sport in continuing to champion investment in creative practitioners and in arts organisations, museums, and libraries and the dividends it can bring to communities.

The impact of this investment on lives and communities can be seen in every corner of the country. It supports the economies of rural communities and of villages, towns and cities. It helps to nurture the talent of the next generation of creators, makers, and performers. It improves the health and wellbeing of people living across the country. It plays an active part in providing opportunities to children and young people, and those of all ages, to explore their creative and cultural life. And it provides the support and conditions in which ambition and quality can flourish.

As we look forward, there is an understandable anxiety about the future, given the experience of the past three years. Whatever the future holds, the Arts Council will continue to be guided by the principles of 'Let's Create' and will champion the importance of creativity and culture as an integral part of every aspect of our national life, identity and wellbeing.

Sir Nicholas Serota, CH Chair, Arts Council England

02. Chief Executive's report

Every day, in every corner of England, the people who work in our arts organisations, museums and libraries – and the individual creative practitioners who work with them – display the energy, enthusiasm and excellence that make our creative and cultural sector the envy of the world. It is seen in work of every scale, every artform, every discipline, everywhere.

Whether that is in the production of the 'Tempest' by the Royal Shakespeare Company. In Ballet Black's 'Nina: By Whatever Means'. In Weston Museum in Somerset. In York Library. Or in the collaboration between Seeta Patel Dance and Bournemouth Symphony Orchestra at Sadler's Wells. Whether that work is being done in Hull or Havering, Leeds or Leicester, Mansfield or Manchester, Norwich or Northumberland, Devon or Dover. They are united in drive, determination, and desire to give audiences the best experience possible. There is a unity of ambition.

These are the qualities that unite the 985 organisations that we welcomed to our new National Portfolio in April 2023. It is the largest number of arts organisations, museums, and libraries to ever join the portfolio. All of them will help to achieve the ambition and vision laid out in our strategy 'Let's Create'. More than a quarter of them – 275 to be precise – are new joiners. When 'Let's Create' was launched we said that we needed to be an Arts Council for the whole of England – our new National Portfolio is helping us to achieve just that.

I am pleased to say that this portfolio is one of the most diverse and inclusive we have supported. We have made investment decisions to support our ambition to make sure creativity and culture is more accessible and relevant to everyone, and better reflects the diversity of England as it is today. In our new National Portfolio, we have increased our investment in diverseled organisations as well as welcoming new organisations into the portfolio from across the country that have the ambition to produce and present high quality work. The organisations we are supporting include more Black, Asian, and Ethnically Diverse leaders, more Disabled leaders, and more women leaders. All our investments are about creating chances and offering choices. In short, they are about investing in organisations that want to deliver on the Outcomes we set out in 'Let's Create'.

As our Chair writes in his foreword, it is of course appropriate that the Arts Council is held to account for the decisions that we make. And it is inevitable that what we do not fund attracts more scrutiny than what we do. But if we reduce the overall picture to focus only on a few organisations, if we make that debate "either" "or", about access or excellence as if they exist only in opposition, if we start to argue for one artform at the expense of another, then there is a danger that our perspective becomes too narrow and too short term, focusing on individual elements, but failing to see the big picture. That picture is more complex. It is an entire cultural eco-system and its interdependencies.

As the development agency for creativity and culture we always strive to take a broader view. So, our strategy, 'Let's Create', is not singularly focused. It is about balance – and rebalancing. It is about stewardship, for here and now, and for the future. We recognise the complexity of the environment in which we invest with each part of the cultural sector reliant and working interdependently with many others. We do not think in categorical terms. We are not an "Either Or" organisation. Rather, I see us as an "And And" organisation.

That means it is about investing in libraries in Gloucestershire and in Barnsley. Supporting the National Football Museum in Manchester and the St Barbe Museum and Art Gallery in Lymington in the New Forest. It is about investing in the Royal Opera House in London and Phoenix Arts in Bordon in Hampshire. It is about investing in Paraorchestra in Bristol and the National Youth Brass Band in Bedford. It is about investing in the National Theatre in London and Live Theatre in Newcastle. It is about museums and libraries, about theatre and music, about literature and dance, about visual arts, and large-scale outdoor festivals and events, about arts and technology, arts and health and arts and the environment. It is about welcoming into our National Portfolio organisations that want to be the best at what they do and do so in an inclusive and relevant way. It is about creating chances and offering choices.

Making sure our sector is fit for the future is a big part of our work as the development agency for the arts and a big part of the ambition of 'Let's Create'. Many creative and cultural organisations are continuing to build on the innovative ways they used technology to connect with new audiences during the pandemic. Immersive technology offers new opportunities for both individual artists and organisations to share creative and cultural content more widely. We are now in the seventh year of our Future Art and Culture programme developed in partnership with British Underground which showcases our cultural sector's ambitious work in pushing the boundaries of arts and technology at the SXSW festival in Texas.

We are also proud of our record on encouraging the creative and cultural sector to look at how its work impacts on our environment. We were the first cultural organisation in the world to link our funding of arts organisations, libraries, and museums to a commitment to environmental responsibility. The partnership we formed a decade ago with Julie's Bicycle to deliver our environmental programme is still going strong. We

are now delivering another programme in partnership with them, and also with the Danish Arts Foundation, that explores new approaches to lessening the impact of international touring on the environment.

We have long been involved in showing how creative and cultural activities can benefit health and wellbeing. Since we published our joint compact with NHS England 15 years ago, we have continued to develop the role of creativity and culture in this field. In summer 2022 we published our first Creative Health and Wellbeing Plan and in April 2023 we invested £660,000 in the Creative Health Associates programme delivered by the National Centre for Creative Health. It will see an associate employed in each of the seven NHS regions in England as well as the appointment of a programme manager. They will help health and care professionals use creative approaches and activities to improve the health and wellbeing of people across the country.

The vision and ambition of 'Let's Create' is that everyone wherever they live, whoever they are, whatever their background should be able to benefit from an active creative and cultural life. Looking at our new National Portfolio, I believe that the investments we have made will set us on the pathway to help make that happen. More people in more places will get the chance to experience ambitious and high-quality creative activities and cultural events closer to where they live, helping everyone, everywhere to lead happier and more fulfilled lives. For me, there is no better reason to invest public money.

Dr Darren Henley, CBE

Chief Executive, Arts Council England

Our key numbers for 2022/23

During 2021/22 and 2021/22 our grant-in-aid income rose as we distributed a large proportion of the Culture Recovery Fund for DCMS. It also led to an unusually high number of grants being awarded due to Culture Recovery Fund-related activity. Over the last three years the volume of grants awarded and grant-in-aid funding has reduced back to a normal level.

Our total income (£m)

2020/21

• Lottery: 254

• Grant-In-Aid: 1,234

2021/22

• Lottery: 254

• Grant-In-Aid: 689

2022/23

• Lottery: 253

• Grant-In-Aid: 543

Our expenditure 2022/23 (£m)

National Portfolio Organisations: £622

• Arts Council National Lottery Project Grants: £106

• Development Funds: £41

• Capital: £13

• Music Education Hubs: £78

• Other Restricted: £87

Number of grant applications processed

2020/21: 27,8992021/22: 25,1662022/23: 17,703

Number of grants awarded

Grant-in-Aid

2020/21: 11,1372021/22: 2,6022022/23: 1,282

Lottery

2020/21: 8,1912021/22: 6,5902022/23: 4,587

Total number of grants awarded

2020/21: 19,3282021/22: 9,1922022/23: 6,139

Grant-in-Aid expenditure

Grants-in-Aid awards made by Arts Council England during 2022/23 were as follows:

[Page 7 of the standard print version shows a graph with the following approximate information:]

Transition/Transform Fund

• 2021/22 £M: 7

Culture Recovery Fund Grants

• 2021/22 £M: 150

Culture Investment Fund

• 2021/22 £M: 45

• 2022/23 £M: 50

CRF Repayable Finance

• 2021/22 £M: 4

• 2022/23 £M: 4

Other Restricted

• 2021/22 £M: 4

• 2022/23 £M: 8

Music Education Hubs

• 2021/22 £M: 85

• 2022/23 £M: 85

Capital

• 2021/22 £M: 20

• 2022/23 £M: 10

Development Funds

• 2021/22 £M: 6

• 2022/23 £M: 8

Arts Council National Lottery Project Grants

• 2021/22 £M: 7

• 2022/23 £M: 5

National Portfolio Organisations

• 2021/22 £M: 340

• 2022/23 £M: 345

Lottery expenditure

Lottery grants made by Arts Council England during 2022/23 were as follows:

Transition/Transform Fund

• 2022/23 £M: 4

Capital

• 2021/22 £M: 4

Developing Your Creative Practice

2021/22 £M: 202022/23 £M: 13

Development Funds

2021/22 £M: 552022/23 £M: 34

Arts Council National Lottery Project Grants

2021/22 £M: 1032022/23 £M: 100

National Portfolio Organisations

2021/22 £M: 752022/23 £M: 275

Our organisation

How we make things happen

601 FTE Employees

- 2.20% Median Gender pay Gap as at 1st April 2022
- 5.6% Negative median ethnicity pay gap as at 1st April 2021 (Median salary levels are 5.6% higher for Black, Asian and Ethnically diverse colleagues than for White colleagues)
- 71% of colleagues in Upper Pay Quartile are female
- Percentage of Disabled/Deaf staff has increased from 5.6% to 12% in the last five years

9 Offices

- Office utilisation efficiency has improved from 7.31m² to 6.08m² space per FTE
- 79% of workforce located outside of London, and we maintain a meaningful local presence in regional centres in England
- Successfully completed the relocation of our London office to smaller, naturally ventilated space, delivering annual savings of £330k pa and reducing carbon emissions

85 Governance Body Membership

- 15 National Council members
- 5 Area Councils

03. Arts Council Performance 2022/23

'Let's Create' is Arts Council England's strategy for creativity and culture in England, published in 2020. It sets out our vision for the next 10 years:

By 2030, we want England to be a country in which the creativity of each of us is valued and given the chance to flourish, and where every one of us has access to a remarkable range of high-quality cultural experiences.

This section shows our progress and achievements in 2022/23 against the three Outcomes in 'Let's Create': Creative People, Cultural Communities and a Creative and Cultural Country. Included in the report are examples of projects from across England, which tell the stories of the organisations and individuals our investment supports. To read 'Let's Create', go here https://www.artscouncil.org.uk/lets-create.

In 2022/23, much of the Arts Council's work was focused on processing applications to the 2023-26 Investment Programme. After publicising the programme widely we received 1,731 applications, an increase from 1,160 applications for the previous 2018-22 National Portfolio Organisation investment process. After assessing all applications, we chose a balanced portfolio of organisations who would help us deliver our strategy.

We are investing £446 million each year in 985 organisations which we believe and expect will make the biggest contribution to realising our 'Let's Create' vision over the next three years.

This Investment Programme is the first that gives applicants the opportunity to respond to the Outcomes and the investment principles outlined in 'Let's Create'. These principles were developed with input from those working in the cultural sector and people living and working in villages, towns and cities across England. They cover four areas: Inclusion and Relevance, Ambition and Quality, Dynamism and Environmental Responsibility.

There are two kinds of organisations in this Investment Programme. National Portfolio Organisations are those that deliver cultural and creative work, while Investment Principles Support Organisations help people and organisations in the cultural sector to integrate one or more of the investment principles into their work.

We look forward to seeing the work that these organisations produce, and also to hearing about the positive impact they have on their audiences and wider communities over the next three years.

In 2021 we published a delivery plan, which outlined how we would put 'Let's Create' into practice from 2021-24. This plan included an impact framework, a set of indicators for measuring the impact of our work. To gather the data needed for this we have invested in new large-scale national data collection surveys. We will report on the work of the organisations in the Investment Programme and the impact they have had in future annual reports. You can read more about the impact framework here https://www.artscouncil.org.uk/lets-create/delivery-plan-2021-2024/measuring-impact.

Beyond the Investment Programme, this year we also commissioned our new audience data platform for organisations, **Illuminate**, which is being delivered by PwC. We continued to support the cultural sector with our free Impact and

Insight Toolkit, which helps organisations to get data about what audiences think of their work. We extended our investment in **Elevate**, our programme to help diverse-led organisations become more resilient. We invested in our environmental programme with Julie's Bicycle. It now includes an improved version of the **Creative Climate Tools** to help cultural organisations make faster progress towards environmental responsibility in their work.

Throughout 2022/23 the arts organisations, museums and libraries we funded through our previous National Portfolio continued to deliver creative activities and cultural experiences in villages, towns and cities across England. Data on the reach of that work is still being collected and collated and will be published later in the year.

The Arts Council continued to deliver elements of the Government's £2 billion Culture Recovery Fund, designed to support the cultural sector during Covid-19, throughout 2022/23. We were the largest delivery partner for the fund, distributing over £1.1 billion to over 3,500 organisations, made up of £892 million in grants and £254 million in loans. This was the biggest single investment programme our organisation has delivered in its history.

The Culture Recovery Fund grant funding periods ended on 31 March 2022. In 2022/23 we focused on bringing the programme to an end, and over 99% of all activity and grants were completed. We continued to support grant and loan recipients where issues arose, and contributed to the Department for Culture, Media and Sport's evaluation of the programme.

We are now better placed to respond to challenges, crises, and opportunities in the future because of the skills, knowledge and lessons learnt through our work on the Culture Recovery Fund and our own response to the pandemic. We showed we could

give support to organisations that needed help quickly and in innovative ways. We successfully increased our connections with organisations – including in the commercial and supply chain sectors – which in the past we had less contact with. Another success was our collaboration with the Government and other arms length bodies to rise to the challenge of delivering the fund effectively. Reviews by auditors praised our delivery of the programme.

Creative People

Everyone can develop and express creativity throughout their life

Taking part in creative acts such as singing, photography or writing delights and fulfils us, and helps us to think, experiment, and better understand the world. Creative People is about making sure everyone can access creative activities and has the chance to develop their skills and talents throughout their lives.

To make this a reality, we will invest in a range of creative activities. They include amateur and commercial events, across all creative disciplines, taking place at home, in community spaces, and in dedicated cultural venues. We will focus on supporting the creative talents of ordinary people across the country, and making sure that more people can experience creativity throughout every stage of their lives, whether that is for their own enjoyment, or with the intention of starting a career in the creative industries. We will work to find out more about the kind of activities and experiences people want, and encourage the organisations we fund to put the public at the heart of their work.

Our investment in Creative People

In 2022/23 we assessed applications to our 2023-26 investment programme. As a result, we have welcomed **985 arts organisations, libraries and museums** into our new National Portfolio from 1 April 2023. Many of these organisations provide opportunities for people to get involved in activities that will help them develop their creative skills, such as youth drama groups, music lessons and writing workshops.

We have built a portfolio of regularly funded organisations who will help us deliver the vision of 'Let's Create', developing new projects and ideas and creating engaging cultural experiences in which people across the country can participate. We want an even wider range of people to participate in culture and have the opportunity to be creative through 'Let's Create' and the new portfolio.

 We delivered the first stages of Talent 25, an action research programme in partnership with De Montfort University, Leicester. The research tracks children from birth until their 25th birthday to understand the benefits of creative activities for young people and investigate how we can remove barriers to getting involved. The programme takes referrals from NHS GP practices and community groups. It has worked with 320 babies and their families and carers so far.

The National Saturday Club gives 13 to 16 year olds the opportunity to study creative subjects at their local university, college or cultural institution for free. It encourages young people to be creative and means they can develop skills in seven subject areas: art and design, craft and making, fashion and business, film and media, science and engineering, society and change, and writing and talking.

In 2021/22, 1,366 young people went to one of 74 Clubs in more than 50 places across England (see note 1). Young people who joined in said that the Clubs gave them confidence, the chance to develop new skills, and progression opportunities.

81% of young people attending Saturday Clubs in 2021/22 were from under-represented backgrounds, including those with disabilities or from lower socio-economic backgrounds. This is a rise from 46% in 2018.

96% of young members said that going to a Saturday Club influenced their future plans, with 81% saying they now know more about careers opportunities.

The **University of Northampton's** Art&Design National Saturday Club ran 17 sessions for 24 members in 2021/22. Club members really enjoyed joining in-person sessions after the period of lockdowns, and embraced connections to the area's long history of leatherworking and footwear design.

"The Saturday Club offers many opportunities for young people to experience a variety of possible career destinations, and to build their confidence in different subject areas. It enables them to explore and develop their skills across a variety of creative and practical classes and build an understanding of possible career goals which can then be supported by pursuing their future career dreams at university." Caroline Lloyd, Tutor, University of Northampton

One student said they felt 'honoured' to participate in Saturday Club. They explained that they had discovered the rewards of persistence in achieving their creative goals, and at the end of the sessions in March 2022 they eloquently spoke on behalf of the entire group to thank all the tutors, co-ordinators and student ambassadors for their contribution.

Another student with autism was sensitively supported throughout the sessions to work at a pace they found comfortable and grew incrementally to work outside her comfort zone. She demonstrably grew both in terms of personal confidence and skills, with greater ability to work productively with others and to persist with her own work when things became technically or conceptually difficult.

• In June 2022 the Department for Education published a new National Plan for Music Education. As part of the plan, the Department will continue to invest £79 million per year in Music Education Hubs, which are groups of organisations that provide music education for young people, in and out of the classroom. The Arts Council has continued as the administrative body for this funding, and in 2022/23 we have supported Hubs to recover from the effects of Covid-19. We launched the new Music Hub Investment Programme with events and consultation with people working in music, education, culture and the creative industries, as well as students and their families.

In 2021/22, Music Education Hubs (see note 2):

- Worked with 19,008 schools (over 86% of all schools).
- 837,866 children and young people participated in lessons with or supported by a Hub.
- Supported 11,517 ensembles, with 107,804 children taking part.

2022/23 was the beginning of **The National Youth Dance Company (NYDC)**'s tenth anniversary. The Company brings together talented young dancers from across the country to work and perform professionally, and 96% of the programme's alumni have gone on to further dance training. NYDC has developed a successful schools outreach programme and has run workshops across the country.

88% of people who took part in workshops said that their confidence has improved, with some going on to audition for the main company.

Adhya Shastry started dancing Bharatanatyam, the classical Indian dance form, when she was nine years old at the performing arts group Kalakunj in Reading. She went on to study contemporary dance and ballet through a Centre for Advanced Training (CAT) scheme at The Place in London and joined NYDC for 2021/22. In May 2022, Adhya won the BBC Young Dancer of the Year title.

- Our national programme, Celebrating Age, delivered in partnership with the Baring Foundation, came to an end in 2022. During the programme (2017-22), 32 projects received a total of £3 million funding for up to three or four years. Funded projects worked with a total of 548 partners across the programme. Projects spanned a wide range of artforms, and included workshops, programmes, events, festivals, exhibitions and performances in arts and cultural venues, housing and care settings, and a range of public spaces. Some commissioned new works of art from older artists, and/or explored ageing or oral histories. 31,000 people joined in with over 2,500 activities, and nearly three quarters of the participants were aged 65 and over. Half of the participants said that their day-to-day activities are limited because of a long-term health condition or disability (a quarter said they were limited 'a lot') (see note 3).
- We commissioned and published a toolkit produced by Common Vision and Creative United called Learning from the Pandemic (https://www.artscouncil.org.uk/learningthrough-the-pandemic), which brings together case studies and practical ideas from the first two years of the pandemic that helped communities to participate in creativity and

culture. These range from creative sessions for house-bound people, creativity boxes for families to unpack and explore, and live streamed library Rhyme Time sessions for babies and toddlers.

We invested in projects that support health and wellbeing, where people of all ages were involved in and benefited from creative activities.

- Around 11,000 people were supported by the Thriving Communities Fund – an average of 296 participants per project. The Thriving Communities programme provided thousands of people with an opportunity to connect with others through planned and coordinated activities. Local partners have helped to empower people to feel they could take more control of their lives, feel less isolated and make connections (see note 4).
 - Around a third of participants supported were from Black and minority ethnic groups, suggesting that these communities were more strongly represented compared with the national population.
 - Just less than half of the participants reported having a long-standing health condition or disability, which is nearly twice the national figure.
 - Four in ten participants reached by the programme live in the top 30% of the most deprived communities in England.

This provides evidence of the contribution that the programme has made in engaging communities most likely to suffer from health inequalities. Local evaluations from the projects reported that social capital and social connectedness are important drivers of improving wellbeing at both a community and individual level.

Hospital Rooms received a National Lottery Project Grant of £95,000 to make sure that art and creativity were offered at a new mental health hospital being built in Tooting. Service users and staff participated in the project, which also provided training for young artists, in collaboration with National Portfolio Organisation National Opera Studio.

"The wellbeing and enjoyment of each participant was put at the forefront. Seeing some of the students at the College being shy and apprehensive at the start of the course and then watching how the facilitators where able to put people at ease was exceptional."

- Peer Support Worker, Recovery College, Springfield Hospital

This successful work will be extended as Hospital Rooms and National Opera Studio are part of our National Portfolio for 2023-26.

Notes

- 1: National Saturday Clubs data runs in accordance with the academic year; this data is from 2021/22.
- 2: Music Education Hubs collect data for academic years; this data is from 2021/22.
- 3: https://www.artscouncil.org.uk/celebrating-age-programme-evaluation-final-report
- 4: https://www.artscouncil.org.uk/thriving-communities-fundevaluation-report

Cultural Communities

Villages, towns and cities thrive through a collaborative approach to culture

This 'Let's Create' Outcome focuses on communities and the places they live. We want to make sure that opportunities to engage in culture are more evenly spread across the country and that people in villages, towns and cities have a greater say in what creative and cultural opportunities are available in their neighbourhood. We are committed to working with local stakeholders to increase opportunities for children and young people, and to make sure that investment in culture leads to more socially cohesive and economically robust communities, where residents experience improved physical and mental wellbeing. We use capital investment to make sure that more places across England have the physical and digital infrastructure they need to support high quality cultural and creative experiences. We support towns, cities and villages to use culture to connect internationally and to reflect the diverse influences, experiences and knowledge of their diaspora communities.

Over the last two years we have laid the foundations of our place-based approach from identifying priority places and refocusing our ways of working to create more time for staff to undertake development work in them, to establishing a new national portfolio that reaches more places than ever before. We continue to support all places across England through our three-pronged approach:

- Increasing investment and staff development time in priority places
- A universal offer available to all parts of the country

 Ensuring that our investment in places where joint investment in culture is relatively high works harder to deliver improved public benefits

Our investment in Cultural Communities

In 2021, we identified 54 priority places across England where engagement and our investment was too low. In our baseline year (2019/20), National Lottery Project Grants and Developing Your Creative Practice investment in the places that would later become priority places was just £10 million. In 2021/22, we invested £16.4 million through National Lottery Project Grants and Developing Your Creative Practice in priority places, and in 2022/23 this increased by a further 14% to £18.7 million.

Through our National Portfolio investment process in 2022/23 we significantly rebalanced our investment across the country, ensuring that from 2023/24 our National Portfolio investment in Priority Places will increase by 141%.

- 141% New Portfolio increase in investment in Priority Places
- 95% New Portfolio increase in investment for Levelling Up for Culture Places

Priority Place case study: Rochdale

Rochdale is an ethnically diverse urban area in North West England. There is a strong ambition for culture in the town, despite just 39 per cent of adults regularly engaging with it.

Work to develop cultural capacity and ambition in Rochdale began in 2017 with the consultation 'Revealing Rochdale'. This showed that partners were committed to developing a high-quality cultural offer for Rochdale that could shape the borough and tackle the low levels of engagement and investment in cultural activity.

Arts Council England supported **Your Trust** (formerly Link for Life) as they developed a new cultural strategy (**Pioneering Creativity https://www.rochdale.gov.uk/directory-record/1043/pioneering-creativity-strategy**) in 2020, and met senior staff across the local authority and Rochdale Development Agency (the organisation responsible for attracting inward investment into the borough) to advocate for the impact that culture could have on its corporate priorities.

Using Town Fund Mobilisation funding, the Council commissioned a cultural asset strategy to understand what infrastructure would be needed to meet the strategy's visions.

The Arts Council made Rochdale a priority place in 2021. Our staff provided advice and support based on the priorities identified in the Pioneering Creativity Strategy and Cultural Asset Strategy, and has since invested:

- £696,352 from our Capital Investment Programme into the building where new National Portfolio Organisation
 Cartwheel Arts will be based
- £4,199,365 Cultural Development Fund grant to redevelop Touchstones Arts and Heritage Centre, home to new National Portfolio Organisation Your Trust

These projects connect with and add value to a larger £8.3 million Town Hall capital programme supported by National Lottery Heritage Fund.

The Council created a Strategic Development Lead: Culture and Visitor Economy to develop cultural development further across the borough. It continued to develop local cultural policy, including a new festivals strategy and a visitor economy strategy with culture as a key focus. Rochdale Borough Council went on to receive investment from the UK Shared Prosperity Fund.

The Arts Council's advocacy, advice and investment helped grow the capacity for culture in Rochdale, and positioned culture at the heart of corporate priorities.

Capacity for culture in Rochdale now includes a cultural strategy, a Cultural Compact, culture embedded in key local strategies, a Principal Culture Officer, four National Portfolio Organisations, and two new major capital developments. In 2023/24, annual National Portfolio Organisation investment in Rochdale will increase 341% from the 2019/20 baseline. Two new organisations (**Cartwheel Arts** and **Your Trust**) join the National Portfolio, as well as a major uplift to existing National Portfolio Organisation **M6**.

Investment in Rochdale through National Lottery Project Grants and Developing Your Creative Practice has grown from £115,797 in 2019/20 to an average annual investment of £208,057 over the first two years of the 2021-24 Delivery Plan, an increase of 79%.

Our universal offer includes the majority of our funds such as National Portfolio Organisation funding, Developing Your Creative Practice and National Lottery Project Grants, ensuring that cultural opportunities are available across England. Support for touring is an important element of our universal offer. In 2022/23 National Portfolio Organisations toured to cities, towns and villages, and we invested £1,381,629 across 32 awards through our National Lottery Project Grants touring strand. Major National Lottery Project Grants-funded touring projects which reached communities in our priority places, in Levelling Up for Culture places, and across the rest of England included:

• The Rural Touring Dance Initiative, a three-year programme working with local presenters to bring high quality performances to rural communities

 RUSH: A Joyous Jamaican Journey which celebrates the arrival of reggae music in Britain with the Windrush generation to reach mid-scale audiences in urban communities

Creative People and Places delivery partner Super Slow Way co-commissioned **Small Bells Ring**, a floating library on a narrowboat created by artists Heather Peak and Ivan Morison that houses the UK's largest collection of short stories. In 2022/23 the narrowboat, RV Furor Scribendi, visited communities along the Leeds and Liverpool Canal.

We supported the Commonwealth Games Cultural Programme with a direct grant of £3 million that supported 165 projects and 56 commissions, reached 2.4 million attendees and over 40,000 participants, and involved 3,647 artists. A further £3.1 million National Lottery Project Grants investment was awarded to organisations and individuals for projects aligned to the Birmingham 2022 Commonwealth Games.

Effective place-based development means working with local stakeholders and communities. Local Cultural Education Partnerships and Cultural Compacts are important place-based groups working together across sectors to make sure that arts and culture are at the heart of local strategies, including economic development. These groups play a central role in increasing opportunities for children and young people. In 2022/23 we invested £400,000 in Cultural Compacts, and in October 2022 we launched a national peer learning programme to support place-based groups of organisations to share learning and better address the cultural needs of their communities.

Stoke Creates is a network of organisations with expertise in culture, industry, education, and civic leadership. It works with arts and cultural organisations in Stoke-on-Trent and North Staffordshire to develop and support their work in local communities. Since becoming a Cultural Compact, Stoke Creates has launched several initiatives and projects that support and develop advocacy in arts, creativity and culture. They have established an 'Exchange Forum' which has more than 30 members, giving local artists and creative organisations within Stoke the opportunity to network and access new opportunities. Stoke Creates has also set up philanthropy network **Made in Stoke**, and supported organisations applying to join the 2023-26 National Portfolio.

Our **Creative People and Places** programme focuses funding on parts of the country where engagement with creativity and culture is significantly below the national average. Creative People and Places projects are delivered by place-based groups and driven by the aspirations of local communities.

In 2022/23, we brought 39 Creative People and Places programmes covering 57 local authority areas into the National Portfolio

In 2022/23 we ran a comprehensive induction programme for the new Creative People and Places projects, and established Action Learning Sets with their directors. Since 2013, people have taken part in Creative People and Places activities over 14 million times. We published 10 years of learning from our Creative People and Places programme this year which you can read about here https://www.artscouncil.org.uk/blog/10-years-creative-people-and-places-0.

One of our Creative People and Places projects is **Leftcoast**, who worked with its consortium members Blackpool Council's library service and Blackpool Coastal Housing and architects Lee Ivett and Ecaterina Stefanescu to create **Wash Your Words: Langdale Library and Laundry Room**. This is a multipurpose space with a workshop programme which brought an empty office space back into community use, providing families with access to books, laundry facilities and cultural opportunities. Leftcoast and partners worked with communities across Blackpool to understand their needs and interests, and the resulting project is testing a community ownership model and how facilities can be shared for both environmental and economic benefit. The project was shortlisted for a RIBA Award in 2023.

We are committed to working with local stakeholders to increase opportunities for children and young people.

- Through our Place Partnership Fund we invested £800,000 in the Kirklees Year of Music 2023, a year-long programme to strengthen the music scene in Kirklees. A key strand of the project is a Young People's Year of Music delivering music education, aspiration, skills, and inclusion for children and young people across the borough.
- We invested £2 million in extending the National Literacy Trust's Connecting Stories programme which reaches 14 place-based hubs. The project improves children and young people's access to literary experiences and helps provide books in communities where levels of reading for pleasure have been low. Since 2020, Connecting Stories has reached more than 200,000 individuals and been supported by 43 publishers and 95 authors and other creatives.

We want cultural investment to help communities improve their social cohesion and be more economically robust. We are committed to investing in projects where the physical and mental wellbeing of residents is improved too.

- In 2022/23 we made the first grants through our new Place Partnership strand of National Lottery Project Grants and invested £7 million across 11 projects. These projects will see a change in the cultural provision in their communities, with almost all of them including activities for children and young people. Many of the funded projects focus on social cohesion, health and wellbeing, pride in place, and economic development. Nuneaton and Bedworth's Creative Explorers Place Partnership Project is a 21-month journey with the local authority, arts organisations, artists and communities working together to create a unique cultural identity for Nuneaton and Bedworth through a programme of activity that will build skills, generate civic pride and confidence, develop the visitor economy and lead to a creative borough.
- Our funding supported projects to foster social inclusion in communities that have limited access to arts and culture:
 - The Volunteering Futures programme invested £4.6 million in 19 projects which delivered high quality volunteering opportunities for young people and others who have experienced barriers
 - Through Know Your Neighbourhood we distributed £4.4 million to Libraries Connected, the Association of Independent Museums, and Creative Lives to run projects in 2023/24 that help people at risk of chronic loneliness to participate in arts, culture and heritage opportunities. The programme's initial strand focused on a volunteer recruitment programme to deliver activities to build on the work of 'warm hubs' which had been set up as energy bills were rising to provide warm, friendly spaces for individuals and families to spend time in and also help those who feel socially isolated or lonely

- The 'Let's Create' Jubilee fund saw £5 million distributed via local Community Foundations to support over 700 community-led events that brought communities together in celebration and fostered civic pride
- In 2022 the final evaluation of the Great Place scheme was published. The programme was launched by Arts Council England and The National Lottery Heritage Fund in 2016 and supported 16 projects across a range of areas. The evaluation concluded that the new approaches to working in areas and delivering culture led to improved social, cultural and economic outcomes for local partners:
 - Local pride and people's sense of belonging to an area increased.
 - Training and development opportunities were created, increasing the skills of cultural practitioners, providing training to stakeholders outside of the cultural sector, and offering opportunities to target audiences across their local communities.
 - Projects successfully engaged audiences from low-income areas – with a fifth of participants coming from the 10% most deprived areas in England – and audiences from Black, Asian and Ethnically Diverse groups, accounting for a fifth of all audiences in year 3.
 - Culturally, local partners have had opportunities to deliver new, engaging work that might not otherwise have been realised.

There is growing evidence that creative and cultural activity can lead to improved health and wellbeing.

 In July 2022 we published our first Creative Health and Wellbeing Plan which brings together key partners including the Department for Health and Social Care, NHS England, NHS Improvement, and Public Health England (now the Office of Health Improvement and Disparities), as well as national charities such as Age UK, Mind, and Scope. We invested £666,000 in the **Creative Health Associates Programme** led by the National Centre for Creative Health following the Plan's publication.

Raw Material Music and Media, a purpose-built creative hub in Brixton, worked with 250 community members who previously faced barriers to creative access. The project focused on individuals of all ages experiencing mental ill health.

- "It's genuinely helping a lot with my mental health and the community as well as the people are super kind, welcoming and easy to work with and talk to. Appreciate the sessions a lot more than you can imagine. Thank you for the opportunities and being able to work with others and experiment and grow with music!"
- GJ, 21
- "Your support has been the gift of my life. I spent the last 25 years working in a kitchen and I've never had a chance to experience anything like this."
- Antonio, older adult member

Public libraries are at the heart of our work in developing our place-based approach. Libraries and museums often reach into places with few or no other cultural buildings. The number of libraries supported through the National Portfolio has more than doubled from 7 to 18, and National Portfolio investment in libraries has increased by 166% to £4,162,720.

We work closely with them to ensure that they play a central role in supporting levelling up and community building, developing employability and helping to deliver health, wellbeing and loneliness strategies and providing better access for more people to digital technology including the internet — helping to close what is referred to as the digital divide. To help achieve this we refreshed our guidance for National Lottery Project Grants so that libraries can use that programme to deliver the four Universal Library Offers (Reading, Health and Wellbeing, Digital and Information, and Culture and Creativity).

 Our ongoing partnership with the British Library is demonstrating the range of activities that public libraries in England offer. We invested £3.4 million in LibraryOn (https://libraryon.org/) from 2021-24 to support library services with digital projects and improve their online presence.

We will use capital investment to make sure that more places across England have the physical buildings and spaces, and digital technology they need to support high quality cultural and creative experiences. In addition to our own capital programmes we deliver the Cultural Investment Fund on behalf of the Department for Culture, Media and Sport (DCMS).

• In 2022/23 we awarded £32 million to eight new projects through the third round of the Cultural Development Fund. The newly funded projects include a £5 million investment in a partnership between the public sector (East Lindsey District Council), a cultural organisation (Magna Vitae) and a leisure operator (Mellors Group) in Skegness. The partnership will establish a new international 'Culture House' through transformation of the Embassy Theatre and regeneration of Skegness Pier and the surrounding area, providing new creative business space, pathways to creative employment and active cultural participation, and a year-round visitor economy.

- We invested over £21 million in 36 new projects through the Museum Estate and Development Fund in 2022/23. Projects that were funded in previous rounds opened their doors to the public, including Gosport Historic Diving Museum where investment from the Museums Estate and Development Fund meant that two thirds of the building have been brought back into a safe and usable condition, with improved access and more collections on display.
- We invested £4.9 million in 27 projects through the Libraries Improvement Fund in 2022/23. Capital projects supported in previous rounds that were completed this year included a new Digital and Performance Suite in Leicester's iconic St Barnabas Library with public PCs, a video editing room, film making equipment, a performance area and viewing screen. The space has allowed the library service and partners to provide performance activities and digital and production skills workshops for children, families and adults across the city.

Our investment will support towns, cities and villages to use culture to connect internationally and to reflect the diverse influences, experiences and knowledge of their diaspora communities.

 Coventry City of Culture – a year-long celebration which reflected the diversity of Coventry – came to an end in 2022/23. One of the programme highlights was Rivers of the World – collaborative artworks linking children and young people in primary and secondary schools in the UK with children and young people in partner schools in developing countries around the world. The annual Yaram Masquerade Festival Tour in Newham
was funded through National Lottery Project Grants this year.
It programmes world-class acts and artists from the wider
West African diaspora, and caters primarily for the
Senegambian diaspora communities in the area. In 2022 the
festival spread its wings and went on tour to reach
Senegambian diaspora communities in Coventry,
Manchester, Brighton and Leeds.

A Creative and Cultural Country

England's cultural sector is innovative, collaborative, and international

This 'Let's Create' Outcome focuses on the professional cultural sector, encouraging organisations and individuals to work innovatively, collaboratively and internationally to create the best possible art and cultural content for people across this country to enjoy. To do this, the cultural sector needs to nurture and engage with talent that reflects the diversity of this country. The sector needs to work in partnership with higher and further education and the wider creative industries, and to learn from best practice across the world.

During 2022/23 we worked on several international projects designed to create links between individuals and organisations in England with their international peers.

 The Horizon Showcase in Edinburgh is a support, development and international showcasing programme which includes residencies, bursaries, showcasing opportunities and onward touring support. Horizon is delivered by a group of six organisations: Battersea Arts Centre, FABRIC, Fierce, GIFT, MAYK, and Transform. Early Evaluation (https://www.horizonshowcase.uk/wp-content/uploads/2023/03/1815_HorizonEvaluationReport_v1.pdf) findings already show a return on investment in international showcasing in theatre and dance.

Horizon Showcase outcomes:

33 Horizon Showcase lead artists and performers

2,531 audience members

£21,781 in box office revenue

847 employment days

- We delivered our International Touring and Environmental Responsibility Programme in partnership with the Danish Arts Foundation and Julie's Bicycle. The programme was designed to share inspiring approaches to environmentally responsible touring for other cultural organisations to learn from. 20 participants – 10 from the UK and 10 from Denmark – were selected in 2022/23 from more than 90 applications to undertake a seminar programme led by Julie's Bicycle. The programme will expand next year as Arts and Culture Norway (Kulturradet) joins as a partner.
- Cultural Bridge (https://www.cultural-bridge.info/) helps to join up creative and cultural partnerships in the UK and Germany. In 2022/23 the pilot programme brought together Arts Council England, Creative Scotland, Arts Council Wales, Arts Council Northern Ireland, Goethe Institute London, and the Fonds Soziokultur and the British Council in Germany to support seven new collaborations across the UK and Germany. The collaborations received up to €25,000 each to start projects which explore socially engaged practice.

 Fifteen new Cultural Bridge partnerships (https://www.cultural-bridge.info/current-projects/) were

announced in January and will work together in 2023-24.

Cultural Bridge outcomes:

16 funded organisations

70 artists and practitioners

187 community participants

750 people engaged as audiences

• The Magnetic (https://fluxusartprojects.com/residencies) programme brought together eight venues in the UK and France to create artist residencies. UK-based artists are hosted by four venues in France: CAPC in Bordeaux, CRAC Occitanie in Sète, FRAC Grand Large in Dunkirk, and Villa Arson in Nice. And in the UK, French-based artists worked with: Grizedale Arts in England, Flax Art Studios in Northern Ireland, Cove Park in Scotland, and Aberystwyth Arts Centre in Wales. Magnetic will gradually build a network of partner institutions with shared commitments and values.

We also focused on driving innovation and supporting the sector to use new technologies for the creation and distribution of cultural content.

• The seventh annual showcase Future Art and Culture took place at SXSW in Austin, Texas, in March 2023. Developed and delivered in partnership with British Underground, Future Art and Culture builds the international profile of our cultural sector's work in arts and technology and showcased British work exploring the boundaries of art and technology. Future Art and Culture was presented through exhibitions, panel discussions, partnerships and networking events. One of the Future Art and Culture projects was In Pursuit of Repetitive Beats by Darren Emerson and East City Films, which was originally presented as part of the Coventry City of Culture Programme before premiering at SXSW. Alongside these innovative experiences, Future Art and Culture also curated

the **UK Immersive Takeover** at UK House in Austin, which was a series of panels and discussion events with the projects' creators.

We also focused on driving innovation and supporting the sector to use new technologies for the creation and distribution of cultural content.

• The Digital Culture Network provides free and practical support to the cultural sector. Our Tech Champions are specialists in their fields and help the sector to explore and use the benefits of technology to achieve their goals, find new ways to reach and engage audiences, develop sustainable business models, and maximise income opportunities. See page 68 for the Digital Culture Network Key Performance Indicator data. We received excellent feedback from the sector in 2022/23:

"Rapid fire response times and top-level knowledge. As always, the DCN Champion's support was first-rate and made my challenge surmountable, and they gave me the tools to make a solid plan of approach too...It's great to have this resource to tap into experts in their field. Once again, excellent support from DCN."

- ArtReach Trust Ltd

"We left the meeting feeling energized and excited about how we can develop our marketing. The support was outstanding."

- South Gloucestershire Council Library Service

"In the consultation, I had an opportunity to share my ideas and the challenge I face in trying to work with a medium I have no language for and very limited understanding – but a vague idea that it could be very powerful. The DCN Champion was a great listener and from the outset, gave me ideas and examples of other projects and concepts which had been brought to life using an aspect of digital technology. I have got some language now and the very early stages of knowing that it is possible to do something very exciting – bringing to life some 900-year-old carvings. I was particularly impressed that the Tech Champion had done some research before we spoke – this shortened my briefing and made the meeting efficient. Thank you."

St Kyneburgha Building Preservation Trust

The Digital Culture Awards were held on 29 March 2023. The nine categories celebrate innovation in areas including digital content creation and distribution, online audience engagement, digital income development strategies, data-led decision-making and overall commitment to digital skills development and capacity building.

We The Curious won the Income Generation category in the 2023 Digital Culture Awards, for work on their online shop to generate income for their charitable aims. We The Curious is an educational charity and interactive science centre in the heart of Bristol's harbourside. Their gift shop aims to enhance and extend visitors' experience with products that spark curiosity while being sustainable and affordable.

We The Curious was praised for "a transformational project and a great example of internal digital upskilling for digital resilience" (Emma Roberts, Income Generation Judge).

 We invested money from the Department for Education in Music Education Hubs. They continue to be fundamental in supporting a diverse and dynamic music and music education workforce, with 11,357 staff from a range of backgrounds and skills.

- We are partnering with Bloomberg Philanthropies to manage the Digital Accelerator Programme in the UK. We are currently providing advice and support to 45 organisations of varying size, discipline and geography to enhance their digital infrastructure and skills, helping to ensure their long-term success.
- We support organisations to work innovatively and sustainably through our investment in the Arts and Culture Impact Fund. The £20 million fund is managed by the innovation agency Nesta. During 2022/23 the fund loaned £1.82 million to four organisations which the Arts Council invests in. These loans will support them to develop new projects that will benefit their communities.

Supporting individual artists, communities and cultural organisations

2022/23 was critical for creative and cultural practitioners, who are still grappling with the after-effects of the pandemic. The cultural sector is highly dependent on the talent, skills and availability of freelancers, and the Arts Council continues to provide investment and opportunities to help attract, retain and sustain individuals and organisations through National Lottery Project Grants (NLPG) and Developing Your Creative Practice (DYCP).

In 2022/23 we awarded 2,982 National Lottery Project Grants totalling £105,471,233.

The Old Market Theatre

TOMtech: Training Artists for the New Immersive

Brighton and Hove's The Old Market theatre's 2023 TOMtech programme includes the building of a large-scale, 360-degree suite where immersive programmes can be developed, as well as being used as a mid-scale touring venue.

To be able to support artists and producers to create new work, The Old Market have developed a Spatial Narrative/Lightform lab training programme. At the end of the project, it expects to have six micro-commissions which the public can visit. The Old Market will be guided by their youth board 'Tastebreakers', giving young people from diverse backgrounds the meaningful opportunity to input into programming.

The programme will include 1927, Marshmallow Laser Feast, and musicians Soumik Datta and Halina Rice. Halina Rice delivered her training support to over 30 emerging creatives in March 2023, and performed a series of immersive gigs in the venue using the theatre's new projection equipment.

Future ambitions for the programme include working with local NHS partners to deliver social prescribed activity, and delivering an environmental-themed under water immersive experience which is tailored to suit Neurodiverse audiences, in particular those with autism, severe learning difficulties, profound and multiple learning difficulties, or dementia.

Music Managers Forum, London

The Music Managers Forum represents over 1,400 UK-based music managers. It is committed to providing long-term professional development to its members, helping them to upscale their businesses and support the widest diversity of creative talent.

Supported by National Lottery Project Grants, the Accelerator Programme for Music Managers is a ground-breaking grants and training initiative which celebrated its fourth edition in 2022. In the programme, 24 managers from across the UK receive funding of up to £15,000 from YouTube Music alongside sessions with experts and industry partners, supported by Creative Scotland and the Scottish Music Industry Association.

Almost 100 artists, songwriters, producers and DJs were supported in 2022, including:

- Anique Cox, who oversaw Bree Runway's astonishing rise to international acclaim
- Rich Goodwin, who took Rotherham's The Reytons to number one in the UK album chart
- Rapheal Adekunle, putting Swindon on the map by signing three acts to different major labels, alongside his phenomenal successes with S1mba, whose breakout track Rover has been streamed more than 700 million times

The Accelerator Programme for Music Managers is now widely recognised as one of the UK's most successful development networks for music entrepreneurs. Previous Accelerator alumni have achieved major successes with artists including PinkPantheress, FLO, Moonchild Sanelly, Squid, ShyGirl, Moses Boyd and Wes Nelson.

We launched a **Supporting Grassroots Live Music** timelimited fund through our National Lottery Project Grants programme in 2019. A 2022/23 evaluation shows the impact that the fund has had on supporting talent within the industry and diversifying audiences (see note 5):

Note 5: https://www.artscouncil.org.uk/supporting-arts-museums-and-libraries/supporting-grassroots-live-music

Key outcomes from the evaluation:

- 80% (45) respondents had supported more artists
- 63% (35) had supported a more diverse range of artists
- 63% (35) were programming a wider range of genres
- **59%** (33) had developed a more diverse audience
- 64% (36) had engaged more with local individuals and/or groups
- **59%** (33) worked with higher quality artists
- 34% (19) had produced more live streamed/watch on demand content
- 43% (24) reached a younger audience
- 63% (35) developed crucial new relationships/networks
- 46% (26) had improved their sound/ lighting equipment
- 29% (16) had improved their environmental performance

- 13% (7) had improved their venue accessibility
- 38% (21) had developed new income streams
- 45% (25) described themselves as more financially resilient
- 41% (23) had changed their long-term business models

Supporting freelancers

In 2022/23 we invested £14 million in freelancers through our Developing Your Creative Practice funding programme.

The 2022 evaluation of the programme showed that Developing Your Creative Practice:

- Reached a wide range of people
- Supported diversity, flexibility, and autonomy
- Helped practitioners to make a step change
- Supported development activity that otherwise would not have happened.

The evaluation also found that the fund has resulted in greater innovation, more development of talent, increased collaboration, improved access to international opportunities, and more sustainable and resilient careers. It has supported improved diversity in the workforce and given people the skills to progress into leadership roles.

We invested an additional £29 million in freelancers through National Lottery Project Grants.

In Summer 2022 a group of freelancers delivered 'Freelance Futures' (https://www.freelancefutures.org/), a 9 week programme of events that brought together freelance practitioners, organisations, funders and policy makers to focus on improving conditions for freelancers. As well as the live conversations, workshops and discussions, resources were developed to support freelancers and organisations to help improve the conditions of freelancers working in the creative and cultural sector.

Our new National Portfolio Organisations, 2023-26:

Applicants to the 2023-26 National Portfolio were encouraged to consider how they could better support creative practitioners through their work.

There was a strong commitment from applicants to the National Portfolio to supporting creative and cultural practitioners to begin and sustain careers in the creative industries, and to supporting the development of pathways into the creative industries:

- 68% (670) of new National Portfolio Organisations have planned activities to develop and improve pathways towards careers in the creative industries
- 71% (704) of new National Portfolio Organisations have planned activities to give more opportunities to people to start a professional career in the creative industries, especially those who are underrepresented
- 73% (721) of new National Portfolio Organisations have planned activities to make sure that people have opportunities to sustain their careers and fulfil their potential in the creative industries, especially those who are underrepresented

Our new Investment Principles Support Organisations, 2023-26:

- 10 Investment Principles Support Organisations (IPSOs) will target their support on creative and cultural practitioners specifically, including five organisations who are new to the portfolio: Deaf Explorer CIC, TheSpace CIC, MeWe Foundation, Culture Central, and PIPA
- There are also five continuing Portfolio members that will provide targeted support for practitioners: Arts Marketing Association, OutdoorArtsUK, London Arts in Health Forum, Culture, Health and Wellbeing Alliance CIC.

Graeae Theatre Company, London

We supported Graeae Theatre Company to deliver the National Leadership Programme throughout 2021 and 2022 through the Transforming Leadership Fund.

This programme aimed to establish a new generation of arts leaders and break down the barriers that independent D/ deaf, disabled, and neurodivergent artists face by building connections with local and national drama schools and local arts providers. The programme did this through accredited training, leadership development, mentoring and provision of artistic space.

Graeae Theatre Company reported visible development and growth of D/deaf and disabled artists and leaders as well as significantly increasing the network of disabled artists, noting that the different strands of activity worked together to accelerate change in the industry.

The keystone of the programme was **Beyond**, a relationship-building and professional development activity designed to transform the careers of D/deaf and disabled artists by helping to create new connections to artistic development opportunities, advice, training, mentoring and creative spaces.

Beyond had a national network of theatres: Cast Doncaster, Leicester Curve, Hull Truck, Live Newcastle, Northern Stage, Nottingham Playhouse, Bolton Octagon, and Shakespeare North. The programme supported 48 artists over two years – six times the target reach – and led to significant visible leadership and artistic growth among the artist cohort.

Graeae plans to extend **Beyond** nationally over the next three years as a National Portfolio Organisation.

Culture, media and sport key performance indicators

The Secretary of State for Culture, Media and Sport (DCMS) sets priorities and key performance indicators (KPIs) for Arts Council England. These performance indicators may be reviewed over the duration of the Arts Council's management agreement with DCMS. The data for the first four Key Performance Indictors (KPIs 1-4) reflect 2021/22 due to the schedule in which we collect data from our National Portfolio Organisations.

It is important to note that the data for the KPIs below applied to the 2018-23 National Portfolio Organisations (NPO). We will report on the new 2023-26 organisations in future Annual Report and Accounts.

KPI 1: Contributed and earned income in National Portfolio Organisations

Total earned and contributed

[Page 29 of the standard print version shows a graph with the following information:]

All England (£000s):

Earned

• 2019/20: £893,160

• 2020/21: £219,953

2021/22: £598,331

Contributed

• 2019/20: £251,337

• 2020/21: £251,896

• 2021/22: £257,005

Earned By Area

By Arts Council Area (£000s):

London

• 2019/20: £393,446

• 2020/21: £87,821

• 2021/22: £252,059

Midlands

• 2019/20: £173,414

• 2020/21: £43,369

• 2021/22: £108,357

North

2019/20: £129,2742020/21: £38,061

• 2021/22: £88,773

South East

2019/20: £123,9932020/21: £28,6102021/22: £92,456

South West

2019/20: £73,0312020/21: £22,0902021/22: £56,684

Total

2019/20: £893,1602020/21: £219,9532021/22: £598,331

Contributed By Area

By Arts Council Area (£000s):

London

2019/20: £144,337
2020/21: £142,601
2021/22: £153,912

Midlands

2019/20: £24,7882020/21: £30,6992021/22: £26,474

North

• 2019/20: £33,550

• 2020/21: £30,177

• 2021/22: £28,410

South East

• 2019/20: £36,190

• 2020/21: £37,881

• 2021/22: £37,105

South West

• 2019/20: £12,470

• 2020/21: £10,537

• 2021/22: £11,101

Total

• 2019/20: £251,337

• 2020/21: £251,896

• 2021/22: £257,005

The effects that Covid-19 had on National Portfolio Organisations continued in 2021/22. Organisations' fundraising activities often rely on bringing people together to share an experience, which stopped entirely at the start of the pandemic and reduced significantly in the year following.

Contributed income – for example money given to an organisation as a gift or grant – was relatively stable. Cultural organisations faced lots of challenges to their business models and ways of earning income; however they have managed to fundraise through good stewardship as well as making the most of existing supporter networks, experimenting with digital fundraising tools, exploring new corporate partnerships, and campaigning for emergency funding.

Earned income has seen some recovery from its low base in 2020/21 when the nation was in lockdown, and it had decreased by 75 per cent from the year before. With lockdowns lifting, 2021/22 saw a 172 per cent increase on 2020/21 figures. While this is clearly a strong recovery, especially in London and the South East, this is still 33 per cent down from pre-pandemic figures. This is largely due to lockdown closures in the first quarters of the 2021/22 period.

KPI 2: Percentages for each protected characteristic (Black/Asian/Ethnically Diverse, LGBTQ+, Female, Disabled, Age) and a breakdown by socio-economic background

NPO Senior Leadership Positions

SL1 19/20

Black, Asian, Ethnically Diverse: 8%

• LGBTQ+: 13%

• Female: 52%

Disabled: 9%

20/21

Black, Asian, Ethnically Diverse: 13%

• LGBTQ+: 14%

• Female: 54%

• Disabled: 10%

21/22

Black, Asian, Ethnically Diverse: 15%

LGBTQ+: 15%Female: 58%

• Disabled: 14%

SL₂

19/20

- Black, Asian, Ethnically Diverse: 11%
- LGBTQ+: 11%
- Female: 39%
- Disabled: 8%

20/21

- Black, Asian, Ethnically Diverse: 12%
- LGBTQ+: 12%
- Female: 50%
- Disabled: 10%

21/22

- Black, Asian, Ethnically Diverse: 16%
- LGBTQ+: 14%
- Female: 52%
- Disabled: 13%

SL3

19/20

- Black, Asian, Ethnically Diverse: 11%
- LGBTQ+: 7%
- Female: 40%
- Disabled: 6%

20/21

- Black, Asian, Ethnically Diverse: 9%
- LGBTQ+: 8%
- Female: 39%
- Disabled: 7%

21/22

- Black, Asian, Ethnically Diverse: 14%
- LGBTQ+: 11%
- Female: 47%
- Disabled: 11%

NPO Board

Black, Asian or Ethnically diverse

• 2019/20: 18%

• 2020/21: 19%

• 2021/22: 24%

LGBTQ+

• 2019/20:8%

• 2020/21:9%

• 2021/22: 12%

Female

• 2019/20: 49%

• 2020/21: 48%

• 2021/22: 51%

Disabled

• 2019/20: 9%

• 2020/21:9%

• 2021/22: 12%

NPO Permanent Workforce Age Spread

0-19

• 2019/20:1%

• 2020/21:1%

• 2021/2022: 1%

20-34

• 2019/20: 37%

• 2020/21: 34%

• 2021/2022: 35%

35-49

• 2019/20: 31%

• 2020/21:33%

• 2021/2022: 32%

50-64

• 2019/20: 22%

• 2020/21: 24%

• 2021/2022: 23%

65-74 (65+ 19/20)

• 2019/20:3%

• 2020/21:3%

• 2021/2022: 3%

75+

• 2019/20:0%

• 2020/21:0%

• 2021/2022: 0%

Prefer not to say

• 2019/20: 2%

• 2020/21:1%

• 2021/2022: 1%

Not known

• 2019/20:3%

• 2020/21:3%

• 2021/2022: 3%

NPO Permanent Workforce

Black, Asian or Ethnically diverse

• 2019/20: 10%

• 2020/21: 10%

• 2021/2022: 12%

LGBTQ+

• 2019/20: 10%

• 2020/21:11%

• 2021/2022: 13%

Female

• 2019/20: 59%

• 2020/21:61%

• 2021/2022: 60%

Disabled

• 2019/20: 7%

• 2020/21:8%

• 2021/2022: 10%

Prefer not to say

• 2019/20: 2%

• 2020/21:1%

• 2021/2022: 1%

Not known

• 2019/20:3%

• 2020/21:3%

• 2021/2022: 3%

NPO Socio-Economic

Other

- Board %: 3%
- Permanent Staff %: 2%

Prefer not to say

- Board %: 6%
- Permanent Staff %: 8%

Don't know

- Board %: 11%
- Permanent Staff %: 20%

Not applicable

- Board %: 1%
- Permanent Staff %: 1%

Retired

- Board %: 2%
- Permanent Staff %: 1%

Long Term Unemployed

- Board %: 2%
- Permanent Staff %: 1%

Short Term Unemployed

- Board %: 2%
- Permanent Staff %: 2%

Self-employed

- Board %: 1%
- Permanent Staff %: 1%

Traditional Professional Occupations

• Board %: 12%

• Permanent Staff %: 10%

Middle or Junior Managers

• Board %: 5%

Permanent Staff %: 5%

Routine Manual and Service Occupations

• Board %: 5%

Permanent Staff %: 5%

Semi-Routine Manual and Service Organisations

• Board %: 5%

• Permanent Staff %: 4%

Technical and Craft Occupations

• Board %: 8%

• Permanent Staff %: 9%

Senior Managers and Administrators

• Board %: 14%

• Permanent Staff %: 10%

Clerical and Intermediate Occupations

• Board %: 4%

Permanent Staff %: 5%

Modern Professional Occupations

• Board %: 22%

• Permanent Staff %: 18%

We ask all National Portfolio funded organisations to provide diversity monitoring information on the leadership roles of Chief Executive, Artistic Director and Chair, which we refer to as "Senior Leadership". We regularly see a wide variety of data provided for this question, spanning a range of job titles. The senior leadership data demonstrates a notable improvement in the percentage of Black, Asian and Ethnically Diverse leadership of arts organisations which has increased to 15 per cent in 2021/22 from 8 per cent in 2018/19 for SL1 – chair or equivalent posts, from 11 per cent in 2018/19 to 16 per cent in 2021/22 for SL2 – chief executive or similar positions, and from 11 per cent in 2018/19 to 14 per cent in 2021/22 for SL3 – artistic director or corresponding roles.

We see a similar trend for disabled leadership of arts organisations, which has increased from 9 per cent to 14 per cent for SL1 – chair or similar positions, 8 per cent to 13 per cent for SL2 - chief executive or comparative roles, and 6 per cent to 11 per cent for SL3 - artistic director or nearest equivalent posts.

The positive change reflects the wider work which has taken place to develop career pathways, the Arts Council's investment in leadership programmes as well as organisations being encouraged to consider how they will diversify their workforce and leadership.

National Portfolio Organisation Boards continue to make progress in becoming more inclusive and representative of contemporary society across England. The data shows improvements across all protected characteristic categories measured against including Disability, Race, Sex and Sexual Orientation. However, there is still significant progress needed to make arts organisations, libraries, and museums more reflective of England's society as it is today in terms of their audiences and visitors, workforce and leadership. We are

committed to continuing to support the creative and cultural sector as it becomes more inclusive, representative, accessible and relevant to the communities it serves across the whole of the country.

This is our first outturn of National Portfolio Organisation socioeconomic data so there is no comparative data available from the portfolio.

Data on Arts Council England's staff can be found in the Staff Report section of the Annual Report and Accounts (page 139).

KPI 3: Proportion of international engagements undertaken by National Portfolio Organisations

National Portfolio Organisation International Touring

2019/20

- % Touring Internationally: 28%
- % With International Dimension: 51%

2020/21

- % Touring Internationally: 0%
- % With International Dimension: 28%

2021/22

- % Touring Internationally: 39%
- % With International Dimension: 33%

As the restrictions and impact of Covid-19 have reduced, artists and organisations have been able to resume international touring and collaboration. This can be seen in the increase in National Portfolio Organisations who have toured internationally or have a touring dimension to their work between 2020/21 and 2021/22. Organisations and individuals have adapted to the

additional barriers and costs associated with working in Europe since the UK's exit from the European Union.

KPI 4: The total number of children and young people attending events and activities provided by Arts Council England National Portfolio Organisations in areas of low cultural engagement

Performances

20/21

Known: 20,590

Estimated: 10,019

• Total: 30,609

21/22

• Known: 580,887

• Estimated: 169,655

• Total: 650,542

Exhibitions

20/21

• Known: 36,462

• Estimated: 3,481,975

• Total: 3,518,437

21/22

• Known: 237,530

• Estimated: 186,774

• Total: 424,304

Screenings 20/21

Known: 8,822Estimated: 20

• Total: 8,842

21/22

Known: 25,222Estimated: 1,752Total: 26,974

Festivals

20/21

Known: 1,401Estimated: 6,371

• Total: 7,772

21/22

Known: 12,306Estimated: 21,318

• Total: 33,624

Total

20/21

• Known: 67,275

• Estimated: 3,498,385

• Total: **3,565,660**

21/22

• Known: 855,945

• Estimated: 279,499

• Total: 1,135,444

There is a marked increase seen in the known attendance of children and young people at performances, exhibitions, screenings and festivals from 2020/21 to 2021/22, which is a likely result of the lifting of restrictions that had been in place as

a result of the Covid-19 pandemic. The large estimated audience for exhibitions in 2020/21 corresponds to an increased number of online exhibitions and virtual experiences for children and young people during that period. While these experiences could reach new audiences with a far wider viewership than a live event, it was challenging to count the exact audience figures for them. Audience figures are therefore estimated, instead of known. With the return of more in-person events and exhibitions in 2021/22, we can see a large increase in known audiences, corresponding with a decrease in attendance for virtual events.

KPI 5: Percent of overall Arts Council funding spent in areas of low cultural engagement as defined by the Active Lives Survey.

Proportion of overall investment in areas of low engagement

[Page 33 of the standard print version shows a graph with the following information:]

• 2019/20: 20%

• 2020/21: 21%

• 2021/22: 22%

• 2022/23: 22%

Over half of the Arts Council's investment is distributed through the National Portfolio which means that over 50% of our investment does not change year on year, but only when we run a National Portfolio investment process. This can mean that shifts in the proportion of investment in smaller funds whilst meaningful on the ground get lost when agglomerated with National Portfolio Organisation investment. We will however see a more significant shift towards investing in areas of low engagement in 2023/24 when our newly identified portfolio comes into effect.

- Funding for multi year programmes (National Portfolio Organisations, Creative People and Places etc) has been split across years based on Grantium payment schedules, all other funds are reported based on the decision year.
- 2020/21 included one-off funds such as the Emergency Response Fund and Culture Recovery Fund.
- The areas of low engagement are Local Authorities taken from the last Active Lives Survey in 2018.

KPI 6: The number of organisations and individuals engaging with the Digital Culture network (breakdown by five Arts Council Areas)

2022/23 Digital Culture Network Engagement By Region With Year-On-Year

London

+20.9%

• 2021-22: 196

• 2022/23: 237

North

+13.7%

• 2021-22: 168

• 2022/23: 191

South East

+11.60%

• 2021-22: 147

• 2022/23: 164

South West

+3%

• 2021-22:99

• 2022/23: 102

Midlands

-13.1%

• 2021-22:99

• 2022/23:86

Multi-region

+242.9%

• 2021-22:7

• 2022/23: 24

Greater London

+133.3%

• 2021-22: 3

• 2022/23:7

As is evident by the full year results and 2022/23, the demand for support from the Digital Culture Network (DCN) continues with a total of 811 engagements in 2022/23 compared to 719 in 2021/22 (a 12.8 per cent increase). It is clear that working at full capacity, the Digital Culture Network can provide vital support for organisations where digital skills and the pace of the digital environment continue to provide challenges to organisations in the sector.

We have delivered 16 events including webinars and workshops, attended by 1,064 people, in addition to our core casework and the Digital Culture Awards which were attended in-person and online this year. We continue to publish companion pieces and learning resources to our Knowledge Hub.

KPI 7: The Arts Council's delivery of Cultural Property functions

A: Issue export licences within five working days of the Arts Council receiving the application (unless information is missing from the application, the application needs to be referred to an Expert Adviser, or further enquiries need to be made in respect of the object's provenance)

2022/23 Applications

[Page 34 of the standard print version shows a graph with the following information:]

- April (100%): 380
- May (99%): 477
- June (99%): 449
- July (100%): 565
- August (100%): 325
- September (100%): 424
- October (100%): 361
- November (100%): 392
- December (100%): 529
- January (100%): 575
- February (100%): 590
- March (100%): 492

B: Report to the Department for Culture, Media and Sport on the applications considered at each Reviewing Committee on the Export of Works of Art and Objects of Cultural Interest (RCEWA) meeting within two weeks of the meeting.

Over 2022/23 the Committee considered 19 applications with an average of 78% applications considered within two weeks. Late applications were due to the complexity of the cases, and were reported to DCMS explaining the issues that arose.

C: KPI: Submit Government Indemnity Scheme claims with recommendation to the Department for Culture, Media and Sport within two weeks of receipt of all paperwork.

Over 2022/23 one claim was assessed which was received on 23 March; GIS assessed and submitted a report to DCMS with a recommendation to pay out on 17 April.

In addition to the KPI above, through the Government Indemnity Scheme in 2022/23:

- 731 indemnities were issued
- 29,203 individual works of art and cultural items were loaned
- With a total indemnity value of £21.9 billion

Without the Government Indemnity Scheme many ambitious exhibitions and loans would be financially unviable.

04. Sustainability report

The sustainability report covers the whole organisation and the costs have been apportioned to both Grant-in-Aid and Lottery distribution accounts.

Overall Performance

In 2022/23, CO2 related emissions from gas were broadly the same as pre-pandemic levels. This counter intuitive figure is due to the lower level of heat provided from passive sources (people, lighting, IT equipment) – a boiler plant is designed to heat buildings at a pre-determined minimum temperature so will compensate when other passive heat sources are not present. CO2 from electricity was down by about 50 per cent from prepandemic levels, as was travel, but these two categories are showing an upward trend in line with the gradual return to prepandemic levels of activity. During the year we moved our London office into a smaller non air-conditioned space thereby reducing our impact on CO2.

Our waste figures are significantly lower than pre-pandemic levels. This is due to a reduction in the use of paper as a result of an increased use of digital technology.

Our water consumption is lower than pre-pandemic levels. This is expected to reduce further once the full effect of our London office move is taken into account.

Our main focus has been to reduce the size of our estate in line with the principles set out in the Government Estate Strategy (smaller, better and greener). Our office efficiency ratio is now 6.08m²/FTE and, as a result of the London office move, we've reduced the size of the office estate by 600m² (14 per cent).

We're also engaged with the GPA NetZero Programme on capital investment to reduce CO2 at our Birmingham office.

Travel

CO₂ (tonnes)

Rail

- 2020/21:1
- 2021/22:12
- 2022/23:38

Air

- 2020/21:0
- 2021/22: 4
- 2022/23:11

Car

- 2020/21:2
- 2021/22: 19
- 2022/23: 27

Total

- 2020/21: **3**
- 2021/22: **34**
- 2022/23:77

Cost (£)

Rail

- 2020/21: 5,618
- 2021/22: 67,203
- 2022/23: 245,517

Air

- 2020/21:0
- 2021/22: 6,100
- 2022/23: 9,096

Petrol

• 2020/21: 2,871

• 2021/22: 27,970

• 2022/23: 46,222

Total

• 2020/21: **8,488**

• 2021/22: **101,273**

• 2022/23: 300,835

Miles

Rail

• 2020/21: 8,349

• 2021/22: 195,654

2022/23: 670,984

Air

• 2020/21:0

• 2021/22: 25,008

• 2022/23: 72,018

Car

2020/21: 7,177

• 2021/22: 69,925

2022/23: 115,556

Total

• 2020/21: **15,527**

• 2021/22: **290,587**

• 2022/23: 858,557

Waste

Non-financial indicators (tonnes)

Total

• 2020/21: **17.69**

• 2021/22: **164.38**

• 2022/23: 29.98

Landfill

• 2020/21: 0.24

• 2021/22: 0.24

• 2022/23: 0.24

Reused/recycled

• 2020/21: 17.45

• 2021/22: 164.14

• 2022/23: 29.73

Financial indicators (£)

Total

• 2020/21: **7,742**

• 2021/22: **12,506**

• 2022/23: 7,615

Landfill

• 2020/21:537

• 2021/22: 1,957

• 2022/23: 2,024

Reused/recycled

2020/21: 7,206

• 2021/22: 10,549

• 2022/23: 5,591

Greenhouse Gas Emissions

CO2 (tonnes)

Total Gross Emissions (CO2)

2020/21:68

• 2021/22: 104

• 2022/23: 109

Gross Emissions Scope 1 (direct)

• 2020/21:33

• 2021/22: 52

• 2022/23:51

Gross Emissions Scope 2 (indirect)

2020/21: 352021/22: 522022/23: 58

Energy Consumption (kWh)

Electricity

2020/21: 123,7222021/22: 245,1902022/23: 270,960

Gas

2020/21: 178,9612021/22: 284,3322022/23: 280,233

Financial Indicators (£)

Expenditure Energy

2020/21: 31,2142021/22: 78,4942022/23: 103,482

Finite Resource Consumption

Non-financial (m3)

Supplied

2020/21: 1,453.412021/22: 3,004.832022/23: 3,013.54

Per Full Time Equivalent (FTE)

2020/21: 2.572021/22: 5.312022/23: 5.01

Financial Indicators (£)

Water Supply Costs (Office Water)

2020/21: 5,6852021/22: 10,490

• 2022/23: 7,440

Financial Expenditure (£)

Scope 1 (Gas)

• 2020/21: 9,839

• 2021/22: 21,056

• 2022/23: 24,674

Scope 2 (Elec)

• 2020/21: 21,374

• 2021/22: 57,438

• 2022/23: 78,808

Scope 3 (Travel)

• 2020/21:8,488

• 2021/22: 101,273

• 2022/23: 300,835

Total

• 2020/21: 39,702

2021/22: 179,767

• 2022/23: 404,317

CO2 Whole Estate (Tonnes)

Scope 1 (Gas)

• 2020/21:33

• 2021/22: 52

• 2022/23:51

Scope 2 (Elec)

• 2020/21:35

• 2021/22: 52

• 2022/23:58

Scope 3 (Travel)

• 2020/21:3

• 2021/22: 34

• 2022/23:77

Total

• 2020/21:71

• 2021/22: 138

• 2022/23: 185

Water Usage (m3) and Expenditure (£)

Water (m3)

• 2020/21: 1,453

• 2021/22: 3,005

• 2022/23: 3,014

Water Cost (£)

• 2020/21: 5,685

• 2021/22: 10,490

• 2022/23: 7,440

Waste – Non Financial (Tonnes)

Landfill Waste

• 2020/21: 0.24

• 2021/22: 0.24

• 2022/23: 0.24

Recycled Waste

• 2020.21: 17.45

• 2021/22: 164.14

• 2022/23: 29.73

Total

• 2020/21: 17.69

• 2021/22: 164.38

• 2022/23: 29.98

Waste – Financial Indicators (£)

Landfill Waste

• 2020/21:537

• 2021/22: 1,957

• 2022/23: 2,024

Recycled Waste

• 2020/21: 7,206

• 2021/22: 10,549

• 2022/23: 5,591

Total

• 2020/21: 7,742

• 2021/22: 12,506

• 2022/23: 7,615

We published our initial Environmental Action Plan for the Arts Council in September last year and are now working through the relevant actions across our six Priority Areas of People, Place, Travel, Technology, Procurement, and Pension. Our environmental policy includes commitments that by 2023/24 we will have reduced our office energy use and business travel carbon emissions by 25 per cent compared with 2019/20 and we have actions in the plan relating to these targets. We have committed to refreshing the plan on an annual basis and an updated version will be published this autumn. Alongside this we will publish our carbon footprint for 2022/23.

The 2022/23 annual environmental report on the 2018-23 portfolio is also due to be published in autumn this year. The previous annual report is available here (https://www.artscouncil.org.uk/our-organisation/annual-reports/arts-council-england-grant-aid-and-lottery-distribution-annual-0).

As part of our new environmental programme, Julie's Bicycle are supporting Arts Council England through the development of climate literacy e-learning. This will be rolled out to all staff this year. The 2023-26 environmental programme, in partnership with Julie's Bicycle, was launched in April. This will support organisations and practitioners to take action, with strands focusing on decarbonisation, resilience, justice and governance, to accelerate and scale our collective response to the climate and ecological crises. The first strand of the new programme, Transforming Energy, will build on the successful Spotlight programme and has a decarbonisation focus. Registration for the programme will open in the summer.

In addition, Julie's Bicycle continue to offer free carbon calculation tools through the Creative Climate Tools platform (previously the Creative Green Tools). The tools have been refreshed and a series of further updates will be implemented

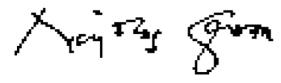
through to September. The Creative Climate Tools platform supports the sector in understanding their environmental impacts and where changes can be made.

Most of the data used in the preparation of this report is based on the information provided by our suppliers. However, at the time of writing (April 2023), data for some of the locations was not available. In line with HM Treasury guidance, estimates have been made based on the previous quarter's actuals. All conversion factors used to produce CO2 outputs for travel have been taken from those produced by DEFRA.

We will continue to monitor and report progress on KPIs that have a direct impact on carbon emissions and our efficiency targets (eg office space utilisation).

Work Has

Dr Darren Henley CBE Chief Executive21 June 2023



Sir Nicholas Serota CH Chair 21 June 2023

05. Trustees' report and management commentary

Governance Statement

Arts Council England was established by Royal Charter on 13 March 1994, taking over those responsibilities in England previously discharged by the Arts Council of Great Britain. The Arts Council of England, trading as Arts Council England, is a registered charity, charity registration number 1036733.

This is a single trustees' report and management commentary which covers the requirements for both the Grant-in-Aid accounts and the Lottery distribution accounts during the period 1 April 2022 to 31 March 2023.

Role, Mission, Objectives and Activities for the Public Benefit

The current objects of Arts Council England as stated in its Royal Charter are to:

- develop and improve the knowledge, understanding and practice of the arts
- increase accessibility of the arts to the public in England
- advance the education of the public and further any other charitable purpose which relates to the establishment, maintenance and operation of museums and libraries (which are either public or from which the public may benefit) and to the protection of cultural property

 advise and co-operate, where it is appropriate to do so, with Departments of our Government, our Scottish administration, the Northern Ireland Executive and the Welsh ministers, local authorities, the arts councils and equivalent organisations in the museums and libraries sector for Scotland, Wales, and Northern Ireland (or their successors) and other bodies on any matter related to the objects

The Royal Charter is at the core of our mission as reflected in our strategic framework, 'Let's Create'.

Information about our strategic framework, our outcomes and activities to achieve these, as well as our funding programmes can be found on pages 18-71.

Arts Council England's Governance Framework

Arts Council England is an arm's-length non-departmental public body. It is also a registered charity. Accountability to Ministers is managed through the usual control mechanisms for arm's-length bodies.

Arts Council England is regulated in accordance with a Framework Agreement agreed with the Secretary of State for Culture, Media and Sport. As a registered charity and a chartered body, Arts Council England is also subject to a range of obligations and accountabilities set out in regulations and law. We prepare our accounts for Grant-in-Aid and Lottery distribution separately to comply with accounts directions issued by the Secretary of State and Charity Commission regulations.

Arts Council England is fully compliant with relevant principles around governance best practice for public service and charitable bodies as set out in the **Corporate governance in**

central government departments: Code of good practice 2017.

National Council

Meet National Council, our non-executive board who hold overall responsibility for the governance of the Arts Council.

Abigail Pogson

National Council Member

Andrew Miller, MBE

National Council Member

Bill Bush

National Council Member

David Bryan, CBE

London Area Chair

Deborah Shaw

National Council Member

Elisabeth Murdoch, CBE

National Council Member

Helen Birchenough

South West Area Chair

Jamie Njoku-Goodwin

National Council Member

Kate Willard OBE

North Area Chair

Paul Roberts OBE

Chair, Performance and Audit Committee and Chair, Remuneration Committee

Professor Roni Brown

South East Area Chair

Sukhy Johal, MBE

Midlands Area Chair

Sir Nicholas Serota, CH

Chair

Arts Council England

Baroness Fleet, Veronica Wadley CBE

National Council Member

YolanDa Brown, OBE DL

National Council Member

Senior Leadership Team

Meet our Senior Leadership Team, comprising of senior directors, and our Executive Board members.

Abid Hussain

Director, Diversity

Catherine Nesus

Director, Development Agency Change Programme

Dr Darren Henley, CBE

Chief Executive

Emmie Kell

Director of Museums and Cultural Property

Francis Runacres, MBE

Executive Director, Enterprise and Innovation

Hazel Edwards

Area Director, South East

Ian Matthews

Director, Human Resources and Estates

Irene Constantinides

National Director of Communication

Laura Dyer

Deputy Chief Executive Places, Engagement and Libraries

Michelle Dickson

Director, Strategy

Mags Patten

Executive Director Public Policy and Communication

Navees Rahman

Chief Finance and Resources Officer

Peter Knott

Area Director, Midlands

Phil Gibby

Area Director, South West

Richard Russell

Chief Operating Officer

Ruth Alaile

Director, Governance and Planning

Sanj Jagait

Chief Data Officer

Sarah Maxfield

Area Director, North

Simon Mellor, OBE

Deputy Chief Executive, Arts and Museums

Tonya Nelson

Area Director, London

Arts Council England's Non-Executive Governance Structure

Arts Council England's governance framework consists of a National Council, five Area Councils, an Executive Board, and a number of committees and panels that National Council has delegated responsibilities to Area Councils, panels and committees as shown below:

National Council

(15 members including the Chair)

Role

- Govern and hold overall authority for Arts Council England
- Retain overall responsibility for the work and conduct of the organisation
- Make decisions on Arts Council England's mission, objectives, priorities and strategies

- Make decisions on grants above a certain threshold
- Monitor delivery of ten-year strategic framework
- Approve corporate plan
- Approve Grant-in-Aid and Lottery accounts

Five Area Councils

(Chairs sit on National Council, 14 other members, including local authority reps, artists, and arts and culture practitioners)

Role

- Advise on policy and strategy
- Make decisions and recommendations on National Portfolio applications

Museums Accreditation Committee

(16-20 members)

Role

- Make decisions on Accreditation status and applications from museums and galleries in the UK
- Provide quality assurance
- Advocate for the Scheme

Performance and Audit Committee

(Chair sits on National Council, four National Council members and four independent members)

Role

- Assess and advise on the organisation's financial risk, performance management, governance and value for money
- Performs the responsibilities of an Audit and Risk Assurance Committee

Designation Scheme Panel

(10 members)

Role

- Make decisions on Designation applications from museums, libraries and archives
- Provide quality assurance
- Advocate for the Scheme

Remuneration Committee

(Chair sits on National Council, four other National Council members)

Role

 Make decisions on senior executive salaries, bonuses and other terms and conditions

Acceptance in Lieu Panel

(6-24 members)

Role

 Advise on items offered to the Nation in lieu of Inheritance Tax or through the Cultural Gifts Scheme, on Conditional Exemption and on Immunity from Seizure

Arts Council Collection Acquisition Committee

(8 members)

Role

 Advise on new additions to the Arts Council Collection with reference to the Acquisitions and Disposal and Collections Development policy

Race Advisory Group (RAG)

(Chairs sit on National Council Area Council, Membership open to all National and Area Council members of Black, Asian or Ethnically diverse heritage, two reps from each Area. Time limited group)

Role

- To advise Executive Board and National Council as it seeks to implement new strategy
- To highlight emerging issues and challenges for individuals of Black, Asian and Ethnically diverse heritage in the arts and culture sector and work with Executive Board and National Council to address them
- To review and monitor the impact of ACE's policies, decisions and other actions

Disability Advisory Group (DAG)

(Chair sits on National Council, deputy chair, Membership open to all National Council and Area Council members with lived experience of disability, deafness and/or neuro-divergence. Time limited group)

Role

- To advise Executive Board and National Council as it seeks to implement new strategy
- To highlight emerging issues and challenges for D/deaf, neuro-divergent and disabled people in the arts and culture sector including conscious and unconscious ableism, and work with the Executive Board and National Council to address these
- To review and monitor the impact of the Arts Council's policies, decisions and other actions on D/deaf, neurodivergent and disabled people

Non-Executive Governance National Council Membership of National Council

Members of National Council are appointed by the Secretary of State for Culture, Media and Sport who seeks to ensure that National Council has an appropriate range of knowledge, skills and experience.

The composition of National Council in 2022/23 was as follows:

- Sir Nicholas Serota CH: (Chair)
- Professor Roni Brown: (South East Area Council Chair)
- Kate Willard OBE: (North Area Council Chair)
- Helen Birchenough: (South West Area Council Chair)
- Sukhy Johal MBE: (Midlands Area Council Chair)
- David Bryan CBE: (London Area Council Chair) (From 1 January 2023)
- Ruth Mackenzie CBE: (London Area Council Chair) (Until 31 December 2022)
- YolanDa Brown OBE: (From 15 May 2022)

- **Bill Bush:** (From 15 May 2022)
- Catherine Mallyon CBE: (Until 25 April 2022)
- Andrew Miller MBE
- Elisabeth Murdoch CBE
- Jamie Njoku-Goodwin: (From 15 May 2022)
- Abigail Pogson: (From 15 May 2022)
- Paul Roberts OBE
- **Deborah Shaw:** (From 15 May 2022)
- Baroness Fleet CBE (Veronica Wadley): (From 15 May 2022)

Highlights of National Council Meetings in 2022/23

During 2022/23, National Council and its committees considered key strategic issues and routine business planning; the topics considered included:

- the "Let's Create" Delivery Plan
- Music Education Hubs
- Quarterly Investment Risk Reporting
- Development Approach to Capital
- National Portfolio programme budgets for 2022/23 to 2025/26
- National Portfolio application decisions
- Children and Young People and "Let's Create"
- Museums and Cultural Property Update
- Capital Grant in Aid awards
- Area Council Appointments
- Strategic Risk Update
- Acceptance in Lieu update

Further details about National Council's work during the year are available in the minutes from its meetings published on the Arts Council's website.

Summary of National Council's review of its effectiveness

On 10th May, National Council held a review of their effectiveness, which was externally facilitated with peer review support. The review session was informed by a self-assessment created by the Governance Team and a survey seeking the views of National Council and Executive Board members.

National Council felt they had a good working relationship with Executive Board and praised Nick Serota's performance as Chair, noting that he encourages an open and candid committee and has a strong relationship with the Chief Executive and Executive Board. They also expressed admiration for the leadership he had shown throughout the last year.

The following points were also raised for consideration:

- How the contributions and relationships between the National and Area Councils could evolve after the last four years, which have been dominated by developing the new strategy, the outcomes from the pandemic and handling the National Portfolio process.
- The ways in which the Race Advisory Group and Disability Advisory Group could continue to develop and feed into National Council.

- Finding more time outside of formal meetings to ensure National Council remains a cohesive team.
- Whether more use can be made of Key Performance Indicators around outcomes and change to provide National Council with a deeper understanding of Arts Council England's work.
- Exploring whether more agenda space can be found by handling routine matters and updates through other available channels.

The next steps will be a validation of the self-assessment and benchmarking by peers. Following that, a series of recommendations will be developed with National Council.

National Council Attendances

National Council normally meets six times a year; however in 2022/23, there were additional meetings.

National Council Attendances

Sir Nicholas Serota CH

- National Council: 10/10
- Performance and Audit Committee*: -
- Remuneration Committee: 1/1

Helen Birchenough

- National Council: 9/10
- Performance and Audit Committee*: –
- Remuneration Committee: –

Professor Roni Brown

- National Council: 7/10
- Performance and Audit Committee*: -
- Remuneration Committee: -

YolanDa Brown OBE

- National Council: 9/10
- Performance and Audit Committee*: –
- Remuneration Committee: –

David Bryan CBE

- National Council: 2/3
- Performance and Audit Committee*: –
- Remuneration Committee: –

Bill Bush

- National Council: 10/10
- Performance and Audit Committee*: –
- Remuneration Committee: -

Sukhy Johal MBE

- National Council: 10/10
- Performance and Audit Committee*: –
- Remuneration Committee: -

Ruth Mackenzie CBE

- National Council: 6/7
- Performance and Audit Committee*: –
- Remuneration Committee: -

Andrew Miller MBE

- National Council: 10/10
- Performance and Audit Committee*: –
- Remuneration Committee: –

Elisabeth Murdoch CBE

- National Council: 9/10
- Performance and Audit Committee*: –
- Remuneration Committee: 1/1

Jamie Njoku-Goodwin

- National Council: 8/10
- Performance and Audit Committee*: 3/4
- Remuneration Committee: –

Abigail Pogson

- National Council: 10/10
- Performance and Audit Committee*: 3/4
- Remuneration Committee: –

Paul Roberts OBE

- National Council: 10/10
- Performance and Audit Committee*: 4/4
- Remuneration Committee: 1/1

Deborah Shaw

- National Council: 10/10
- Performance and Audit Committee*: –
- Remuneration Committee: -

Kate Willard OBE

- National Council: 6/10
- Performance and Audit Committee*: 1/4
- Remuneration Committee: 1/1

Independent members of performance and audit committee

Penny Ciniewicz CB

- National Council: –
- Performance and Audit Committee*: 3/4
- Remuneration Committee: –

Guillaume Fleuti

- National Council: –
- Performance and Audit Committee*: 4/4
- Remuneration Committee: -

Clive Parritt

- National Council: -
- Performance and Audit Committee*: 4/4
- Remuneration Committee: -

Tracy Staines

- National Council: -
- Performance and Audit Committee*: 3/4
- Remuneration Committee: -

Where less than nine meetings is reflected in a member's register above, it refers either to the number of meetings they had left before completing their final term and leaving council, or the number of meetings since they started.

^{*} Performance and Audit Committee attendance is inclusive of four meetings from 9 June 2022 to 16 March 2023.

Committees and Sub-Committees

Area Councils

There are five Area Councils covering the breadth of England and reflecting Arts Council England's operational structure, appointed to assist National Council in developing, championing and investing in the arts and culture.

They support and promote the organisation's mission and objectives by providing advice on draft policies, making funding decisions and acting as advocates for the arts and culture, creating a live connection at an area level.

Each Area Council consists of 15 members including the Chair who is also a member of National Council. Area Councils meet five times a year.

Performance and Audit Committee

National Council has appointed a Performance and Audit Committee to review and report on the systems of risk and internal control, governance and performance management.

The Performance and Audit Committee is chaired by Paul Roberts, a member of National Council. All National Council members receive papers and minutes of Performance and Audit Committee meetings. The Chair of the Performance and Audit Committee provides a report to National Council following each meeting, and as he deems necessary. The Performance and Audit Committee also provides a full report to National Council on its performance once a year. The Performance and Audit Committee is comprised of four National Council members and four independent members.

Key areas scrutinised by the Performance and Audit Committee during 2022/23 included findings from internal audit reviews, the external audit of the annual report and accounts, key budgets, compliance with Government Functional Standards, mid-year impact and performance, and the Arts Council's risk management processes. The Performance and Audit Committee also considered the strength of our fraud detection and our health and safety compliance and performance.

The Performance and Audit Committee undertook an annual self-evaluation of its effectiveness in March 2023. Members noted that overall the outcomes of the review that took place in March 2022 have been addressed sufficiently. Priorities for the upcoming year 2023/24 will include: reflecting on the lessons learned from the 2023-26 Investment Programme; reviewing progress in delivering actions intended to make the Arts Council a more inclusive place to work; scrutiny of the actions identified in the refreshed Delivery Plan under 'How the Arts Council will change'; oversight of the arrangements being put in place to support the Culture Recovery Fund loans programme; developing the committee's focus on performance, through deep dives on the use of data and information in the organisation; and agenda management to enable the Committee to hold extended discussions on key items.

Remuneration Committee

National Council has appointed a Remuneration Committee to deal with the matters set out in the remuneration report. The Remuneration Committee normally meets annually. Further details on this committee can be found in the Remuneration Report.

Race Advisory Group

This time limited advisory group was set up to advise Arts Council England as it seeks to deliver 'Let's Create', as well as to challenge and eliminate racism and support the sector to recover and restructure in the wake of Covid-19. Among other areas, it has advised on the priorities for the 'Let's Create' Delivery Plan, the Inclusivity and Relevance Investment Principle, our equality objectives and equality action plans, and our approach to inclusivity as an employer and an organisation.

Disability Advisory Group

The Disability Advisory Group consists of D/ deaf, neuro-diverse and disabled members of Area and National Councils and was set up on a time-limited basis to examine the emerging issues and challenges for those societal groups in the arts and culture sector (including conscious and unconscious ableism) and to monitor the impact of our policies and decisions. As with the Race Advisory Group above, it has also inputted into the 'Let's Create' Delivery Plan, the Inclusivity and Relevance Investment Principle, our equality objectives and equality action plans and our approach to inclusivity as an employer and organisation.

Executive management

National Council has delegated responsibilities for the implementation of its strategy and operational matters to the Chief Executive and Executive Board. The Chief Executive has been authorised by National Council to undertake the day-to-day administration and management of the business and staff of the organisation and is responsible to National Council for those matters.

As Arts Council England's Accounting Officer, the Chief Executive is responsible for its overall efficiency and effectiveness and has responsibility for reviewing the effectiveness of the system of internal control. This review is informed by the internal auditors, the Deputy Chief Executives, and Executive Directors within Arts Council England, and comments from the external auditors in their management letter and other reports. The Accounting Officer may, on occasion, be required to give evidence to Parliament's House of Commons Public Accounts Committee.

Executive Board comprises of the Chief Executive, two Deputy Chief Executives, and four other Executive Directors. The Chief Executive is appointed by National Council with the approval of the Secretary of State for Culture, Media and Sport (DCMS).

Executive Board meets formally throughout the year to consider key policy, strategic and operational matters, and provide advice to National Council. It also oversees the financial performance and risk management of Arts Council England as a whole. Appropriate management structures have been created throughout the organisation to assist Executive Board members to oversee their respective departments and areas of responsibility.

Executive Board is supported by a Management Committee, a National Investment Panel, whose membership includes the two Deputy Chief Executives and the five Area Directors, and other panels and decision-making groups.

There are written terms of reference and procedures for National Council and its sub-committees and Executive Board.

Membership of Executive Board in 2022/23

Name: Dr Darren Henley CBE

Job Title: Chief Executive

• Name: Laura Dyer MBE

Job Title: Deputy CEO, Places, Engagement and Libraries

Name: Simon Mellor OBE

Job Title: Deputy Chief Executive, Arts and Museums

• Name: Elizabeth Bushell

Job Title: Executive Director and Chief Financial Officer (until

November 2022)

Name: Mags Patten

Job Title: Executive Director, Communication and Public

Policy

• Name: Navees Rahman

Job Title: Chief Finance and Resources Officer (from March

2023)

• Name: Richard Russell

Job Title: Executive Director and Chief Operating Officer

Name: Francis Runacres MBE

Job Title: Executive Director, Enterprise and Innovation

Risk Management and Internal Control

Risk management

National Council ensures there are effective arrangements for internal control including risk management at Arts Council England. The system of internal control is based on an ongoing process designed to identify and prioritise risks to the achievement of Arts Council England's policies, aims and objectives, to evaluate the likelihood of those risks being realised and the impact should they be realised, and to manage them efficiently, effectively and yet economically.

The Arts Council takes the view that the absolute mitigation of all risk is neither possible nor desirable. We believe that it is important that we support and encourage innovation and can take managed risks in support of our mission.

We identify and manage risk at three levels:

- Strategic: the principal risks, opportunities and uncertainties affecting the achievement of our mission and strategic outcomes
- Operational: risks to the delivery of the themes set out in our Delivery Plan
- Programmes/Projects Risk: risks to the delivery of individual programmes, projects and to particular areas of our work

Our system of risk management and internal control is designed to manage risk to an acceptable level rather than eliminate all risk of failure to achieve requirements and objectives.

The Arts Council's appetite for risk varies according to the nature of the activity. The level of risk that we are willing to take is one of the key factors we consider when making decisions on how best to invest, develop and champion culture.

We seek to minimise exposure to financial, legal, compliance and reputational risk.

The Arts Council has a high appetite for artistic and creative risk. We value creativity, originality and ambition. None of these can be achieved without experimentation and innovation. We want to offer artists and arts and culture organisations the commitment and freedom that allows them to experiment and take risks. In our investment decisions we carefully weigh the opportunities and potential benefits of projects alongside possible risks.

Acceptance of risk is always subject to ensuring that potential benefits and opportunities – and risks – are fully understood before decisions are made, and that sensible measures to mitigate risk are established.

System for managing risk

The Department for Culture, Media and Sport (DCMS) has designated the Chief Executive of Arts Council England as Accounting Officer, with clear responsibility and accountability for maintaining a sound system of internal control within the organisation. Internal audit provides the Accounting Officer with an objective evaluation of, and opinion on, the overall adequacy and effectiveness of the organisation's framework of governance, risk management and control. Risk management forms part of the organisation's ongoing activity and is addressed as a matter of standard practice in its corporate programme and project plans. It continues to be a key element of how Arts Council England monitors its corporate policies and initiatives and is integrated into business planning across the organisation.

Arts Council England has in place a wide range of policies dealing with control issues for corporate governance, financial management (including counter fraud), project management, health and safety, training and development, information technology, and risk management, all of which are reviewed and updated periodically as part of the organisation's business planning process.

Arts Council England operates a range of controls over the funding programmes it operates to ensure the grant funding provided is used for the purposes intended. These controls are designed to be commensurate with the level of risk associated with each funding programme and the organisation's appetite

for risk. The controls include ensuring signed funding agreements are in place, monitoring payment conditions before payments are released, reviewing activity returns and regularly monitoring risks to funded organisations.

The risk management process is facilitated and monitored by the Governance and Planning Department. The management of key risks is subject to independent review and assurance through the internal audit process, which reports to management as well as the Performance and Audit Committee. National Council reviews the strategic risk register annually.

During 2022/23, Arts Council England continued to manage risk at the strategic, operational, and individual project and programme levels. Strategic risks are identified through periodic workshops with senior staff, through escalation from operational risk registers, or as they arise. They are then agreed by Executive Board and assigned an Executive Board lead and risk owner or 'manager' who manages mitigating actions and controls thereafter.

We reported quarterly to Executive Board and Performance and Audit Committee on progress in implementing relevant controls and mitigating actions on strategic risks. Operational risks are also monitored on a regular basis, with progress on implementing relevant controls and mitigating actions reported to the Executive Board. Programme and project level risks are monitored by the relevant programme lead or project board on a timescale appropriate to the programme or project.

The arts and culture sector that we support, like all other sectors of the economy, is still in the process of rebuilding post the pandemic. The future outlook for the sector is impacted by cost pressures, and the general economic environment.

The major risks to the achievement of our role as the National Development Agency for creativity and culture and our strategy, 'Lets Create', are set out below:

Economic pressures continue to impact the sector and our ability to deliver 'Let's Create'

Inflationary pressures across the UK, supply chain issues, and the increased cost of building materials, as well as energy costs and pay pressures resulting from inflation, could limit the cultural sector's ability to deliver the strategy and impact on Capital development projects.

The Arts Council is working with organisations to deliver at a level appropriate to funding, taking inflation into account. We continue to increase our understanding of the data concerning the financial impact on the sector and make the case to Government on intervention and the impact of inflationary pressures.

Travel regulations and restrictions, and rising freight and fuel costs, impact on international touring, an important source of income for the sector

Increases in global freight cost, cost of travel and insurance have the potential to reduce the sector's ability to tour internationally, resulting in loss of income and exposure outside of the UK.

To help aid international touring, we encouraged organisations to apply for international touring work through the over £30,000 Touring strand of National Lottery Project Grants. The Arts Council is also working to build international partnerships. We are a member of the On the Move organisation which promotes artist access and helps inform the sector and navigate touring

difficulties. Additionally, we have established new network partnerships with the Nordic and Baltic states and have initiated bilateral partnership projects with Germany, France and Italy.

Funding pressure on Local Authorities, which leads to reduced local investment in the arts and culture and reduced local momentum to deliver 'Let's Create' outcomes

Economic and inflationary pressures are also severely impacting on local government, the largest investor in the arts and culture sector in England. This has exacerbated our concerns over the possibility of further reductions in local authority investment. We will continue to work with the Local Authorities, elected Mayors, the Local Government Association, the Ministry of Housing, Communities and Local Government, Local Enterprise Partnerships and others to maintain libraries, museums and arts organisations, and make the case for the vital role that they play in our local communities.

We are not seen as responding appropriately to issues around equality, diversity and inclusion by colleagues and external stakeholders

To address this risk, we developed a set of Equality Objectives to inform all our work and we are monitoring our progress in delivering them. We have set internal targets for our staff diversity to ensure that the Arts Council reflects the communities it supports. (see Performance Report for more details).

We publish an annual Equality and Diversity report which assesses the diversity of audiences, leaders, producers and creators of creativity and culture. We measure our progress by collecting, analysing and reporting on data relating to equality and diversity of the work, organisations and projects that we fund.

In 2022-23, the Arts Council commissioned an independent review of Equality, Diversity and Inclusion within Arts Council England, and have appointed the Nous Group to undertake a review of the Arts Council's internal culture, policies and practices. We expect it to report in Summer 2023.

Our future income

Our two main sources of income are Exchequer Grant-in-Aid and funding from the National Lottery.

We continue to monitor the impact of the economy on our National Lottery income, together with the potential impact of the transition to a fourth National Lottery licence in February 2024.

Data security and personal data

Arts Council England continues to maintain its performance in responding effectively to information requests, identifying opportunities to proactively disclose information, and embedding good information handling behaviours across the organisation.

There were no major security incidents involving data at the Arts Council during 2022/23. During this period, 22 personal data security breaches were reported. One personal data breach was reported to the Information Commissioner's Office (ICO). The ICO considered our report and concluded that the actions we took to mitigate the breach were sufficient and so decided not to take any further action. The Arts Council dealt with all incidents immediately; each was investigated to see if

any changes needed to be made to the Arts Council's systems and processes.

Our Senior Information Risk Owner chairs the Information Governance Subcommittee which oversees the framework and processes in place to monitor information assets and associated risks along with developing a culture of awareness among all staff. The subcommittee is supported in its work by the Data Protection Officer who assists the organisation to monitor internal GDPR compliance and inform and advise on our data protection obligations.

Whistleblowing policy

Arts Council England's whistleblowing policy is derived from the Public Interest Disclosure Act 1998 (PIDA) which exists to protect any members of staff who make disclosures in good faith about wrongdoing or activity which is against the public interest. The policy is made available to all permanent and temporary staff and is published on our intranet. There was one whistleblowing claim during 2022/23 which was investigated and not upheld.

UK sanctions against Russia

As a result of the war in Ukraine, Government departments were asked to review their business arrangements to ensure that they were not involved in any contracts or transactions which would breach the sanctions placed on certain individuals who were deemed to have close links with the Russian government. Arts Council England reviewed its finance and grants systems and confirmed that no transactions had taken place with sanctioned individuals or organisations. The Arts Council issued a statement on the Russian invasion of Ukraine on 11 March 2022 which can be read here

https://www.artscouncil.org.uk/news-andannouncements/invasionukraine#:~:text=We%20do%20not%20believe%20that,and% 20activities%20in%20the%20UK.

Compliance with Government Functional Standards

Government functional standards are a suite of 15 management standards that set expectations for functional work across all Government departments, including arm's-length bodies, and provide a stable basis for assurance, risk management and capability improvement. Formulated by the Cabinet Office, these standards are intended to form a framework to support the efficient and effective delivery of public services. For 2022/23, we complied with all of the mandatory requirements of these standards relevant to our operations with the exception of one aspect of Functional Standard 007: Security. We do not currently use the Government classification markings but plan to introduce these as part of our new records management system.

Conflicts of interest

As a public body we have a code of ethics that makes sure all staff adhere to the Seven Principles of Public Life, the Bribery Act 2010 and the Government rules on code of conduct in non-departmental public bodies. In particular, staff are required:

- 1. to act, and be seen to act, with independence and impartiality while working for the Arts Council
- to take steps to avoid conflicts of interest, by registering and declaring any conflicts between personal interests and the work of the Arts Council as they arise

A register of interests for all National Council and Executive Board members is available at the following link:

https://www.artscouncil.org.uk/national-council/national-council-register-interests

In March 2021 the Government also issued the 12 Principles of Governance for all Non-Executive Directors of Public Bodies:

https://www.gov.uk/government/publications/public-bodies-non-executive-director-principles/12-principles-of-governance-for-all-public-body-neds

Internal audit

The annual programme of internal audit work is carried out by an external firm of accountants to standards defined in the Public Sector Internal Audit Standards. The work of internal audit is informed by the risk register, an assessment of the assurance requirements – particularly on the most significant risks facing Arts Council England – and the key day-to-day processes and systems in place. The annual internal audit plan is based on this analysis. It is endorsed by Management Committee and approved by the Performance and Audit Committee. The internal auditors receive all Performance and Audit Committee papers and attend the Performance and Audit Committee meetings.

They provide periodic progress reports including the findings of follow-up reviews, building up to an annual report on internal audit activity. This annual report includes the internal auditors' opinion on the overall adequacy and effectiveness of the systems that internal audit have reviewed. The Performance and Audit Committee reviews and discusses the progress report and the annual assurance report. Internal audit services are being provided by RSM.

In their 2022/23 annual report, RSM stated that, in their opinion:

"The organisation has an adequate and effective framework for risk management, governance and internal control. However, our work has identified further enhancements to the framework of risk management, governance and internal controls to ensure that it remains adequate and effective."

Review of effectiveness of internal control

The Accounting Officer and the Chair of Council, as the representatives of the Trustees, have responsibility for reviewing the effectiveness of the system of internal control. This review of the effectiveness of the system of internal control is informed by the work of the internal auditors the executive managers within Arts Council England who have responsibility for the development and maintenance of the internal control framework, and comments made by the external auditors in their management letter and other reports. A review of the effectiveness of our system of internal control has taken place. National Council and the Performance and Audit Committee have been advised about the findings in the review and a plan to address weaknesses and ensure continuous improvement of the system is in place.

Assessment of the effectiveness of internal control during 2022/23

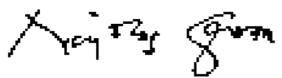
The effectiveness of the Arts Council's internal controls is monitored through a set of operational metrics reviewed by Executive Board and the Performance and Audit Committee. This is supported by a programme of internal audit reviews. For 2022/23, internal audit completed reviews of the following areas:

- 1) Post Event Assurance CRF2
- 2) PHSO Complaint review
- 3) PAC CRF Advisory Review
- 4) Post Event Assurance CRF3
- 5) National Portfolio Organisations decision making
- 6) Finance System Implementation Post-Implementation Review
- 7) Safeguarding Considerations within Funding
- 8) Follow Up reviews
- 9) Cyber Security Follow Up (including Security Functional Standard Review

Where weaknesses have been identified during the course of internal audit's work, the findings and the action that management have taken to address key weaknesses have been reported to the Performance and Audit Committee. Throughout 2022/23 we monitored our strategic, operational and project risks in accordance with our risk management policy. We also continued to revise and refine our risk management policies and procedures.

Dr Darren Henley CBE Chief Executive

21 June 2023



Sir Nicholas Serota CH Chair

21 June 2023

Grants to Locally Governed Organisations

All grants awarded by Arts Council England are subject to funding agreements with clearly laid out terms and conditions. We satisfy ourselves that relevant conditions are met before payment is made.

Public Sector Information

On 1 April 2009 Arts Council England became a provider of official statistics under the extended scope of the Statistics and Registration Act 2008. This means that when Arts Council England produces, manages and disseminates official statistics we strive to abide by the Code of Practice for Official Statistics published by the UK Statistics Authority in January 2009.

The code sets out a number of important principles and practices to ensure that the official statistics meet the needs of Government and society and are both trustworthy and trusted.

Better Payment Practice Code

We attempt to abide by the Better Payment Practice Code, and in particular pay bills in accordance with our contracts. Invoices are normally settled within our suppliers' standard terms, usually 30 days, and we aspire to settle valid invoices within 10 days. During 2022/23,100 per cent of invoices were paid within 30 days (2021/22: 100 per cent) and we paid 94 per cent per cent of invoices within five days (2021/22: 97.6 per cent).

Corporate Information

Principal address as at 31 March 2023

The Hive 49 Lever Street Manchester M1 1FN

Banker

Government Banking Service National Westminster Bank plc Premier Place Devonshire Square London EC2M 4BA

Auditor

Comptroller and Auditor General National Audit Office 157-197 Buckingham Palace Road Victoria London SW1W 9SP

Administrators, actuaries and investment advisers to the Arts Council Retirement Plan

Hymans Robertson LLP 20 Waterloo Street Glasgow G2 6DB

Administrators, actuaries and investment advisers to the West Yorkshire Pension Fund

Aon Hewitt 25 Marsh Street Bristol BS1 4AQ

Solicitors

A number of specialised solicitors have been appointed to our external solicitor pool.

06. Remuneration and staff report

1 April 2022 - 31 March 2023

Part-Audited Information

The remuneration report covers the whole organisation and the costs have been apportioned to both Grant-in-Aid and Lottery distribution accounts. The salary and pension disclosures for senior staff, the disclosures required by the Hutton Review and the Compensation Scheme – Exit Packages have been audited.

The Remuneration Committee

Arts Council England has a Remuneration Committee for specific matters relating to the remuneration and performance of its Chief Executive and Executive Directors. The committee operates within written terms of reference, and usually meets once during the year to agree annual pay increases and performance bonuses for the Executive Board. The Chief Executive makes reward recommendations to the committee in respect of those staff on Executive Board who report directly to him, but any salary increases and bonus payments to the CEO and Executive Directors must be approved by the Remuneration Committee. At the meeting on 18 May 2022 where decisions were taken about 2021/22 Executive Board and CEO remuneration, the members of the committee were Sir Nicholas Serota, Paul Roberts (Chair), Elizabeth Murdoch and Kate Willard.

Council Members' Remuneration (Audited)

Our supplemental charters issued in 2002 and 2006 provide us with the authority to remunerate our National Council members, who are also Area Council Chairs, and our National Chair. Remuneration amounts are set by the Department for Culture, Media and Sport (DCMS) and agreed by the Charity Commission.

Those members of National Council who are also Chairs of Area Councils were entitled to remuneration of £6,858 each per annum during 2022/23 (2021/22: £6,659). During 2022/23, six members of National Council served as Area Council Chairs. The Chair's salary for the period 2022/23 was £40,000 (2021/22: £40,000). Remuneration and expenses paid to National Council members are shown in the table [list] below.

Executive Directors' Remuneration – (Audited)

For 2022-23 the Arts Council's Remuneration Committee awarded an annual pay increase of £1,093 for the Executive Board. This is in line with the annual pay increase awarded to staff for the year. The CEO opted not to take a consolidated salary increase. The Remuneration Committee also agreed a non-consolidated performance bonus of £2,000 for each Executive Director. The CEO was awarded a non-consolidated performance bonus of £17,499 which he opted not to receive. £10,000 of this sum was distributed to the First Generation scholarship fund at Manchester Metropolitan University. The First Generation scholarship fund is a scheme which supports young people from backgrounds where it is unusual to enter higher education. The remaining amount was distributed to the Arts Council's Staff Development Fund.

National Council Members – Salary and Expenses (Audited)

Sir Nicholas Serota CH

Position: Chair of the Arts Council

Salaries: £40,000Expenses: £1,335

Total: £41,335

Total 21/22: £40,909

Professor Roni Brown

Position: Chair – South East Area Council

Salaries: £6,858Expenses: £155

Total: £7,014

Total 21/22: £7,074

Kate Willard OBE

Position: Chair – North Area Council

• Salaries: £6,858

Expenses: –Total: £6,858

Total 21/22: £6,659

David Bryan CBE

Position: Chair – London Area Council

• Salaries: £1,715

Expenses: –
Total: £1,715
Total 21/22: –

Ruth MacKenzie CBE

 Position: Chair – London Area Council (left 31 December 2022)

Salaries: £5,144Expenses: £138

• Total: £5,282

• Total 21/22: £6,659

Helen Birchenough

Position: Chair – South West Area Council

Salaries: £6,858Expenses: £1,390

• Total: £8,248

Total 21/22: £7,529

Sukhy Johal MBE

• Position: Chair - Midlands Area Council

Salaries: £6,858Expenses: £346Total: £7,205

• Total 21/22: £6,797

Andrew Miller MBE

• Position: Member

Salaries: –

• Expenses: £1,107

• Total: £1,107

• Total 21/22: £114

Elisabeth Murdoch CBE

Position: Member

Salaries: –

• Expenses: -

• Total: –

• Total 21/22: -

Paul Roberts OBE

• Position: Member

• Salaries: -

• Expenses: £571

• Total: £571

• Total 21/22: £346

Bill Bush

• Position: Member

• Salaries: -

• Expenses: -

• Total: -

• Total 21/22: -

YolanDa Brown OBE

• Position: Member

• Salaries: -

• Expenses: -

• Total: -

• Total 21/22: -

Abigail Pogson

• Position: Member

• Salaries: -

• Expenses: £231

• Total: £231

Total 21/22: –

Deborah Shaw

• Position: Member

• Salaries: -

• Expenses: £709

• Total: £709

• Total 21/22: -

Baroness Fleet, Veronica Wadley CBE

Position: Member

• Salaries: -

• Expenses: £464

• Total: £464

Total 21/22: –

Jamie Njoku-Goodwin

• Position: Member

• Salaries: -

• Expenses: -

• Total: -

• Total 21/22: -

Other expenditure

• Salaries: -

• Expenses: £743

• Total: £743

• Total 21/22: £3,665

Total

• Salaries: £74,291

• Expenses: £7,189

• Total: £81,480

• Total 21/22: £79,752

Members reside in different parts of the country and therefore their expenses will vary accordingly.

Executive Directors' Remuneration – (Audited)

Member: Dr Darren Henley CBE

Chief Executive

2022/23

- Salary £000s: 150
- Sale of Annual Leave: –
- Variable Performance Payment £000s: –
- Employers' Pension Contributions £000s: 30
- Total Remuneration £000s: 180

2021/22

- Salary £000s: 150
- Sale of Annual Leave: –
- Variable Performance Payment £000s: –
- Employers' Pension Contributions £000s: 30
- Total Remuneration £000s: 180

Member: Laura Dyer MBE

Deputy CEO (Places, Engagement and Libraries)

2022/23

- Salary £000s: 127
- Sale of Annual Leave: -
- Variable Performance Payment £000s: 2
- Employers' Pension Contributions £000s: 25
- Total Remuneration £000s: 154

2021/22

- Salary £000s: 126
- Sale of Annual Leave: -
- Variable Performance Payment £000s: –
- Employers' Pension Contributions £000s: 25
- Total Remuneration £000s: 151

Member: Simon Mellor OBE

Deputy CEO (Arts and Museums)

2022/23

- Salary £000s: 127
- Sale of Annual Leave: 5
- Variable Performance Payment £000s: 2
- Employers' Pension Contributions £000s: 25
- Total Remuneration £000s: 159

2021/22

- Salary £000s: 126
- Sale of Annual Leave: 5
- Variable Performance Payment £000s: –
- Employers' Pension Contributions £000s: 25
- Total Remuneration £000s: 156

Member: Elizabeth Bushell*

Chief Finance Officer

2022/23

- Salary £000s: 73
- Sale of Annual Leave: 4
- Variable Performance Payment £000s: 2
- Employers' Pension Contributions £000s: 14
- Total Remuneration £000s: 93

2021/22

- Salary £000s: 112
- Sale of Annual Leave: 2
- Variable Performance Payment £000s: –
- Employers' Pension Contributions £000s: 22
- Total Remuneration £000s: 136

Member: Navees Rahman**

Chief Finance and Resources Officer

2022/23

- Salary £000s: 9
- Sale of Annual Leave: –
- Variable Performance Payment £000s: –
- Employers' Pension Contributions £000s: 2
- Total Remuneration £000s: 11

Member: Mags Patten

Executive Director (Public Policy and Communications)

2022/23

- Salary £000s: 114
- Sale of Annual Leave: –
- Variable Performance Payment £000s: 2
- Employers' Pension Contributions £000s: 23
- Total Remuneration £000s: 139

2021/22

- Salary £000s: 112
- Sale of Annual Leave: –
- Variable Performance Payment £000s: –
- Employers' Pension Contributions £000s: 22
- Total Remuneration £000s: 134

Member: Francis Runacres MBE

Executive Director (Enterprise and Innovation)

2022/23

- Salary £000s: 114
- Sale of Annual Leave: -
- Variable Performance Payment £000s: 2
- Employers' Pension Contributions £000s: 23
- Total Remuneration £000s: 139

2021/22

- Salary £000s: 112
- Sale of Annual Leave: –
- Variable Performance Payment £000s: –
- Employers' Pension Contributions £000s: 22
- Total Remuneration £000s: 134

Member: Richard Russell Chief Operating Officer 2022/23

- Salary £000s: 113
- Sale of Annual Leave: –
- Variable Performance Payment £000s: 2
- Employers' Pension Contributions £000s: 23
- Total Remuneration £000s: 138

2021/22

- Salary £000s: 112
- Sale of Annual Leave: 4
- Variable Performance Payment £000s: –
- Employers' Pension Contributions £000s: 22
- Total Remuneration £000s: 138
- * Elizabeth Bushell left in November 2022 and therefore the salary shown above is for only part of the year. Her FYE salary would have been £113k
- ** Navees Rahman started in March 2023 and therefore the salary shown above is for only part of the year. his FYE salary was £114k

The Hutton Review asks organisations to disclose the median remuneration of Arts Council England's staff and the ratio between this and the remuneration of the highest paid Director. The following calculation is based on the full-time equivalent staff number at the reporting period end date on an annualised

basis and compares this to the normal annual remuneration of the Arts Council's CEO, Darren Henley.

Hutton Review Disclosures – (Audited)

Highest paid Director's remuneration

• 2022/23 £: 149,736

• 2021/22 £: 149,736

Median remuneration

• 2022/23 £: 33,708

• 2021/22 £: 32,615

Ratio

• 2022/23 £: 4.44

• 2021/22 £: 4.59

Upper quartile

• 2022/23 £: 44,697

• 2021/22 £: 43,604

Ratio

• 2022/23 £: 3.35

• 2021/22 £: 3.43

Lower quartile

• 2022/23 £: 29,850

• 2021/22 £: 27,672

Ratio

• 2022/23 £: 5.02

• 2021/22 £: 5.41

The range of staff remuneration during the year was £20,021 to £149,736 (2021/22: £18,928 to £149,736). the "highest paid director's remuneration" did not change compared to 2021/22 as the chief executive did not receive a pay award. all other staff received a flat-rate pay increase of £1,093.

Staff Costs (Audited)

Staff costs comprise:

Salaries and wages

Total £000s: 27,658

• Restricted £000s: 3,327

Less Charged To Lottery £000s: 11,431

• Total 2022/23 £000s: 12,900

• Total 2021/22: 10,512

Employer's National Insurance

• Total £000s: 2,676

• Restricted £000s: 357

Less Charged To Lottery £000s: 1,075

• Total 2022/23 £000s: 1,244

• Total 2021/22: 1,100

Employer's pension contributions

• Total £000s: 4,516

Restricted £000s: 612

Less Charged To Lottery £000s: 1,802

Total 2022/23 £000s: 2,102

• Total 2021/22: 1,975

Redundancy Costs

• Total £000s: 170

Restricted £000s: –

Less Charged To Lottery £000s: 55

• Total 2022/23 £000s: 115

• Total 2021/22: 2

Agency staff

Total £000s: 549

• Restricted £000s: 154

Less Charged To Lottery £000s: 89

Total 2022/23 £000s: 306

• Total 2021/22: 156

Total

• Total £000s: 35,569

• Restricted £000s: 4,450

Less Charged To Lottery £000s: 14,452

• Total 2022/23 £000s: 16.667

• Total 2021/22: 13,745

Emoluments By Bands (Audited)

The number of employees whose remuneration, including redundancy pay, exceeded £60,000 for the year is detailed below. These figures do not include executive directors who are listed in the remuneration report.

Pension Scheme

Emoluments for the Year: £60,000-£69,999

Defined Benefit: 15

Defined Contribution: 2

No Pension: –

• Total 2022/23: 17

Emoluments for the Year: £70,000-£79,999

- Defined Benefit: 6
- Defined Contribution: 1
- No Pension: -
- Total 2022/23: 7

Emoluments for the Year: £80,000-£89,999

- Defined Benefit: 11
- Defined Contribution: –
- No Pension: –
- Total 2022/23: 11

Emoluments for the Year: £90,000-£99,999

- Defined Benefit: 2
- Defined Contribution: –
- No Pension: –
- Total 2022/23: 2

Emoluments for the Year: £110,000-£119,999

- Defined Benefit: 2
- Defined Contribution: –
- No Pension: –
- Total 2022/23: 2

Total 2022/23: 39

Compensation Scheme – Exit Packages (Audited)

Details of redundancies and other exit packages agreed during 2021/22 are as follows:

Exit Package Cost Band: < £9,999 2022/23

- Number of Compulsory Redundancies: 1
- Number of Other Departures Agreed: –
- Total Exit Packages During 2022/23: 1 2021/22
- Number of Compulsory Redundancies: 1
- Number of Other Departures Agreed: –
- Total Exit Packages During 2021/22: 1

Exit Package Cost Band: £10,000 – £24,999 2022/23

- Number of Compulsory Redundancies: –
- Number of Other Departures Agreed: –
- Total Exit Packages During 2022/23: 2021/22
- Number of Compulsory Redundancies: –
- Number of Other Departures Agreed: –
- Total Exit Packages During 2021/22: 0

Exit Package Cost Band: £25,000 – £49,999 2022/23

- Number of Compulsory Redundancies: 3
- Number of Other Departures Agreed: –
- Total Exit Packages During 2022/23: 3 2021/22
- Number of Compulsory Redundancies: –
- Number of Other Departures Agreed: –
- Total Exit Packages During 2021/22: 0

Exit Package Cost Band: £50,000 – £99,999 2022/23

- Number of Compulsory Redundancies: 1
- Number of Other Departures Agreed: -
- Total Exit Packages During 2022/23: 1 2021/22
- Number of Compulsory Redundancies: –
- Number of Other Departures Agreed: -
- Total Exit Packages During 2021/22: 0

Exit Package Cost Band: £100,000 – £149,999 2022/23

- Number of Compulsory Redundancies: -
- Number of Other Departures Agreed: –
- Total Exit Packages During 2022/23: 2021/22
- Number of Compulsory Redundancies: -
- Number of Other Departures Agreed: -
- Total Exit Packages During 2021/22: 0

Total number of exit packages by type 2022/23

- Number of Compulsory Redundancies: 5
- Number of Other Departures Agreed: –
- Total Exit Packages During 2022/23: 5 2021/22
- Number of Compulsory Redundancies: 1
- Number of Other Departures Agreed: –
- Total Exit Packages During 2021/22: 1

Total resource cost £000s 2022/23

- Number of Compulsory Redundancies: 170
- Number of Other Departures Agreed: -
- Total Exit Packages During 2022/23: 170 2021/22
- Number of Compulsory Redundancies: 8
- Number of Other Departures Agreed: -
- Total Exit Packages During 2021/22: 8

Redundancy and other departure costs have been paid in accordance with the provisions of the Arts Council's job security policy. The Arts Council pays exit costs when employment ends but provides for exit costs at the point when there is sufficiently detailed information to do so.

Tax Arrangements of Public Sector Appointees

In accordance with HM Treasury guidance on disclosure, the following disclosures set out the number of interim staff and the assurances given about tax status.

There were no new off-payroll engagements during 2022/23 for more than £245 per day and that had lasted for longer than six months.

There were no existing off-payroll engagements which reached six months in duration, between 1 April 2022 and 31 March 2023, for more than £245 per day.

It is Arts Council England's policy to only employ people off payroll once the relevant assurances have been received. There were no off-payroll engagements of Board members and/or senior officials with significant financial responsibility between 1 April 2022 and 31 March 2023.

- Number of off-payroll engagements of Board members and/or senior officials with significant financial responsibility, during the financial year: –
- Number of individuals who have been deemed 'Board members and/or senior officials with significant financial responsibility', during the financial year: 9

Transfer Values

This is the actuarially assessed capitalised value of the pension scheme benefits accrued by a member at a particular point in time. The benefits valued are the member's accrued benefits and any contingent spouse's pension payable from the scheme. A transfer value is a payment made by a pension scheme or arrangement to secure pension benefits in another pension scheme or arrangement when the member leaves a scheme and chooses to transfer the benefits accrued in their former scheme.

The calculation of the pension figures shown relate to the benefits that the individual has accrued as a consequence of their total membership of the pension scheme, not just their service in a senior capacity to which the disclosure applies.

The figures include the value of any pension benefit in another scheme or arrangement which the member has transferred to the Arts Council Retirement Plan. They also include any additional pension benefit accrued to the member as a result of buying additional pension benefits at their own cost. Transfer values are worked out in accordance with the Occupational

Pension Schemes (Transfer Values) (Amendment) Regulations 2008 and do not take account of any actual or potential reduction resulting from Lifetime Allowance Tax which may be due when the pension benefits are taken.

Increase in Transfer Value (Net of Inflation) (Audited)

Member: Darren Henley CBE

Chief Executive

- Accrued Pension (Lump Sum) at 31 March 2023 £000s: 24 (73)
- Increase in Pension (Lump Sum) in Year (Net of Inflation) 2022/23 £000s: (-1)
- Transfer Value at 31 March 2023 £000s: 229
- Increase in Transfer Value (Net of Inflation) 2022/23 £000s: -
- Transfer Value at 31 March 2022 £000s: 342

Member: Laura Dyer MBE

Deputy CEO (Places, Engagement and Libraries)

- Accrued Pension (Lump Sum) at 31 March 2023 £000s: 55 (164)
- Increase in Pension (Lump Sum) in Year (Net of Inflation) 2022/23 £000s: -3 (-10)
- Transfer Value at 31 March 2023 £000s: 694
- Increase in Transfer Value (Net of Inflation) 2022/23 £000s: -
- Transfer Value at 31 March 2022 £000s: 940

Member: Simon Mellor OBE

Deputy CEO (Arts and Museums)

- Accrued Pension (Lump Sum) at 31 March 2023 £000s: 25 (76)
- Increase in Pension (Lump Sum) in Year (Net of Inflation) 2022/23 £000s: -1 (-2)
- Transfer Value at 31 March 2023 £000s: 452
- Increase in Transfer Value (Net of Inflation) 2022/23 £000s: -
- Transfer Value at 31 March 2022 £000s: 493

Member: Elizabeth Bushell

Chief Finance Officer

- Accrued Pension (Lump Sum) at 31 March 2023 £000s: 34 (103)
- Increase in Pension (Lump Sum) in Year (Net of Inflation) 2022/23 £000s: -1 (-3)
- Transfer Value at 31 March 2023 £000s: 313
- Increase in Transfer Value (Net of Inflation) 2022/23 £000s: -
- Transfer Value at 31 March 2022 £000s: 485

Member: Mags Patten

Executive Director (Public Policy and Communications)

- Accrued Pension (Lump Sum) at 31 March 2023 £000s: 24 (73)
- Increase in Pension (Lump Sum) in Year (Net of Inflation)
 2022/23 £000s: (-1)
- Transfer Value at 31 March 2023 £000s: 248
- Increase in Transfer Value (Net of Inflation) 2022/23 £000s: -
- Transfer Value at 31 March 2022 £000s: 358

Member: Francis Runacres MBE

Executive Director (Enterprise and Innovation)

- Accrued Pension (Lump Sum) at 31 March 2023 £000s: 31 (93)
- Increase in Pension (Lump Sum) in Year (Net of Inflation)
 2022/23 £000s: -1 (-4)
- Transfer Value at 31 March 2023 £000s: 519
- Increase in Transfer Value (Net of Inflation) 2022/23 £000s: -30
- Transfer Value at 31 March 2022 £000s: 598

Member: Richard Russell

Chief Operating Officer

- Accrued Pension (Lump Sum) at 31 March 2023 £000s: 48 (143)
- Increase in Pension (Lump Sum) in Year (Net of Inflation) 2022/23 £000s: -3 (-8)
- Transfer Value at 31 March 2023 £000s: 620
- Increase in Transfer Value (Net of Inflation) 2022/23 £000s: -
- Transfer Value at 31 March 2022 £000s: 820

Member: Navees Rahman

Chief Financial and Resources Officer

- Accrued Pension (Lump Sum) at 31 March 2023 £000s: --
- Increase in Pension (Lump Sum) in Year (Net of Inflation) 2022/23 £000s: --
- Transfer Value at 31 March 2023 £000s: 1
- Increase in Transfer Value (Net of Inflation) 2022/23 £000s: –
- Transfer Value at 31 March 2022 £000s: –

CETV figures are calculated using the guidance on discount rates for calculating unfunded public service pension contribution rates that was extant at 31 March 2023. HM treasury published updated guidance on 27 April

2023; this guidance will be used in the calculation of 2023-24 CETV figures.

The above table [list] shows the increase in transfer value that is funded by the employer net of the increase in accrued pension due to inflation. This increase also excludes contributions paid by the employee (including the value of any benefits transferred from another pension scheme or arrangement or purchased via an Additional Voluntary Contribution contract) and uses common market valuation factors for the start and end of the period.

Staff Report

As Covid-19 restrictions relaxed in early spring 2022, we reopened our offices to colleagues and set out guidance for new hybrid working for all staff. These included regular team contact days in the offices, with a continuation of virtual meeting practices in those circumstances which would benefit from a fast and effective way of getting colleagues in disparate locations together. This has created considerable savings in our travel budget and has been received well by most colleagues, who value the flexibility it gives them.

Over the course of the year, our headcount has fallen from 679 to 643. The organisation had flexed from 2020 to provide extra resource in support of the Cultural Recovery Fund and other new and critical programmes, with new secondments and fixed-term contract roles created to support this. These have now drawn to a close. Our voluntary leaver rate was 13.2 per cent (85 from 643 contracted staff and 79 new colleagues joined the organisation in this year).

In 2022/23 some initiatives we launched in our own people space included:

- An external review into our inclusion and diversity work and climate. Results and recommendations from this are expected in summer 2023
- Improved policies and platforms for colleagues to flag up and implement workplace adjustments for their access needs
- A review of how we can adjust roles and responsibilities to align with our need to become an organisation that develops as well as funds the arts and culture sector
- Ongoing developments in our recruitment process and platforms to build on the diversity of our workforce
- Commencement of a review of access for Disabled, Deaf and Neurodiverse colleagues across all areas of the organisation
- We began collecting data on the socio-economic background and neurodiversity of our people, as a benchmark for future EDI initiatives in this area

The development of new policy and learning and development in key EDI subject areas

In 2022/23, the Civil Service Pay Guidance permitted us to award a maximum consolidated salary increase that would be equivalent to 3 per cent of our paybill. We agreed with the union to distribute this to colleagues in the form of a £1,093 flat rate consolidated increase per head of staff.

The number of staff working for Arts Council England who are from Black, Asian, and ethnically diverse backgrounds fell slightly from 13.5 per cent to 12.4 per cent.

% of staff who identify as Black, Asian and ethnically diverse

[Page 73 of the standard print version shows a graph with the following approximate information:]

• 2013: 10.5%

• 2014: 11%

• 2015: 10%

• 2016: 9%

• 2017:9%

• 2018: 9.5%

• 2019: 11.5%

• 2020: 12%

• 2021: 14%

• 2022: 13.5%

• 2023: 12%

Our numbers of disabled, deaf and neurodiverse staff rose from 10.3 per cent in 2021/22 to 12 per cent in 2022/23.

% of staff who identify as disabled or deaf

[Page 74 of the standard print version shows a graph with the following approximate information:]

- 2013:4%
- 2014:4%
- 2015: 3.5%
- 2016: 3.75%
- 2017: 4.75%
- 2018: 5.25%
- 2019: 6.75%
- 2020: 6.75%
- 2021:7%
- 2022: 10.3%
- 2023: 12%

A total of 16.8 per cent of our staff body is LGB, broadly the same as last year.

% of staff who identify as lesbian, gay or bisexual

[Page 74 of the standard print version shows a graph with the following approximate information:]

- 2013: 8.25%
- 2014: 9.5%
- 2015: 9.75%
- 2016: 11%
- 2017: 13%
- 2018: 13%
- 2019: 14%
- 2020: 14.2%
- 2021: 14.3%
- 2022: 16.9%
- 2023: 16.8%

Trade union facility time

The Trade Union (Facility Time Publication Requirements) Regulations 2017 took effect on 1 April 2017 and mean that public sector employers are now required to publish certain information on trade union officials and facility time in their annual report.

Facility time covers duties carried out for the trade union or as a union learning representative, for example, accompanying an employee to a disciplinary or grievance hearing. It will also cover training received and duties carried out under the Health and Safety at Work Act 1974.

The information for Arts Council England is as follows:

Relevant union officials

What was the total number of Arts Council England employees who were relevant union officials during the relevant period?

- Number of employees who were relevant union officials during the relevant period: 14
- Full-time equivalent employee number: 13

Percentage of time spent on facility time

How many of Arts Council England employees who were relevant union officials employed during the relevant period spent a) 0%, b) 1%- 50%, c) 51%-99% or d) 100% of their working hours on facility time?

Percentage of Time: -

• Number of Employees: -

Percentage of Time: 1-50%Number of Employees: 20

Percentage of Time: 51%-99%

Number of Employees: –

Percentage of Time: 100%Number of Employees: –

Percentage of pay bill spent on facility time

The figures below show the percentage of Arts Council England's total pay bill spent on paying employees who were relevant union officials for facility time during the relevant period.

- Total cost of facility time: £23,954
- Total pay bill: £34,849,692
- Percentage of the total pay bill spent on facility time, calculated as: (total cost of facility time ÷ total pay bill) x 100: 0.07%

Paid trade union activities

 Time spent on paid trade union activities as a percentage of total paid facility time hours calculated as: (total hours spent on paid trade union activities by relevant union officials during the relevant period ÷ total paid facility time hours) x 100: 100% We the

Dr Darren Henley CBE Chief Executive21 June 2023

X . 524 Gros

Sir Nicholas Serota CH Chair

21 June 2023

07. Strategic report

Strategic report Grant-in-aid

Our income

Arts Council England receives Grant-in-Aid from the Department for Culture, Media and Sport (DCMS). DCMS provided Grant-in-Aid of £543 million for the year (2021/22: £690 million), which included £384 million for various revenue grants programmes and £55.4 million of capital funds to allocate as grants. It also included funding from the Department for Education of £82.1 million (2021/22: £82.2 million) to support plans for music and cultural education. The graph below shows our total income from both Grant-in-Aid and the National Lottery over the last five years. Lottery income has remained fairly level throughout the period; Grant-in-Aid income increased substantially during 2020/21 and 2021/22 due to the Culture Recovery Fund programme.

Our Income

[Page 78 of the standard print version shows a graph with the following approximate information:]

2018/19

• GIA £M: 500

Lottery £M: 220

2019/20

• GIA £M: 500

• Lottery £M: 290

2020/21

• GIA £M: 1250

• Lottery £M: 290

2021/22

• GIA £M: 700

• Lottery £M: 280

2022/23

• GIA £M: 580

• Lottery £M: 280

Grant-in-Aid Restricted Income

The Arts Council received funding specifically for the following programmes and projects during 2022/23:

Programme: Coventry/Bradford city culture

• Revenue Funding £Million: 2.140

Capital Funding £Million: 0.350

Programme: Cultural Development Fund

• Revenue Funding £Million: 2.996

• Capital Funding £Million: 16.733

Programme: Regional Museums

• Revenue Funding £Million: -

• Capital Funding £Million: 21.400

Programme: CIF Libraries

• Revenue Funding £Million: -

• Capital Funding £Million: 5.000

Programme: Creative Education Plan YAB

- Revenue Funding £Million: 0.025
- Capital Funding £Million: –

Programme: Cultural Investment Fund

- Revenue Funding £Million: 1.827
- Capital Funding £Million: –

Programme: Culture Recovery Fund

- Revenue Funding £Million: 0.500
- Capital Funding £Million: –

Programme: Saturday Clubs

- Revenue Funding £Million: 0.450
- Capital Funding £Million: –

Programme: Know your Neighbourhood

- Revenue Funding £Million: 4.518
- Capital Funding £Million: –

Programme: Volunteering Futures Fund

- Revenue Funding £Million: 0.085
- Capital Funding £Million: –

Programme: Competent Authority

- Revenue Funding £Million: 0.016
- Capital Funding £Million: -

Programme: NPO Transition

- Revenue Funding £Million: 5.200
- Capital Funding £Million: -

Programme: Music hubs - DfE

- Revenue Funding £Million: 79.076
- Capital Funding £Million: -

Programme: In Harmony – DfE

- Revenue Funding £Million: 0.208
- Capital Funding £Million: -

Programme: NYMO - DfE

- Revenue Funding £Million: 0.419
- Capital Funding £Million: –

Programme: Music for Youth

- Revenue Funding £Million: 0.105
- Capital Funding £Million: –

Programme: National Youth Dance Company

- Revenue Funding £Million: 0.200
- Capital Funding £Million: -

Programme: Sorrell National Art and Design clubs

- Revenue Funding £Million: 0.130
- Capital Funding £Million: -

Programme: Expansion of Bridge networks

- Revenue Funding £Million: 0.615
- Capital Funding £Million: –

Programme: Museums and Schools

- Revenue Funding £Million: 1.200
- Capital Funding £Million: –

Programme: Culture Admin allocation

- Revenue Funding £Million: 0.125
- Capital Funding £Million: -

Grant-in-Aid Expenditure

Our expenditure decreased by 20 per cent compared to 2021/22. This was due primarily to the continuing reduction in the size of the Culture Recovery Fund programme which fell from £695 million in 2020/21, to £147 million last year and to nil in 2022/23. As can be seen from the graph below, expenditure during 2022/23 has returned to the long-term average.

The previous round of National Portfolio Organisation funding allocations covered the period 2017-22. Due to the pandemic, the approval of the next round of funding was delayed by one year and will now cover the period 2023-26. National Portfolio Organisations were given additional one-off grants to cover the intervening year totalling £343 million (2021/22: £340 million).

In addition, we spent £31 million (2021/22: £16 million) through grants and direct expenditure on development and investment programmes and £78 million (2021/22: £78 million) on Music Education Hubs.

Grant-in-Aid Expenditure 2018-2023

[Page 80 of the standard print version shows a graph with the following approximate information:]

• 2022/23 £m: 542

• 2021/22 £m: 688

• 2020/21 £m: 1,236

• 2019/20 £m: 494

• 2018/19 £m: 487

Grant-in-Aid Expenditure (£m)

[Page 80 of the standard print version shows a graph with the following approximate information:]

Culture Recovery Fund Grants

• 2020/21:690

• 2021/22: 150

Restricted - Other

• 2020/21:95

• 2021/22:85

• 2022/23:82

Music Education Hubs

• 2020/21:80

• 2021/22:77

• 2022/23:80

Development Funds

• 2020/21:22

• 2021/22:17

• 2022/23: 28

Arts Council Project Grants

• 2020/21:2

National Portfolio Organisations

• 2020/21:340

• 2021/22: 338

• 2022/23: 342

As a non-departmental public body, we have a duty to stay within our departmental expenditure limits (DEL) budgets set by DCMS, irrespective of how the financial statements then translate when prepared under the Charities SORP.

Our out-turn against our revenue DEL budgets, set by DCMS, is a £350,000 underspend (2021/22: £889,000 underspend). However, the Statement of Financial Activities shows net income for the year of £476,000 (2021/22: net income of £786,000).

The difference between performance against our DEL and the net expenditure for the year is attributable to adjustments related to pension costs, the treatment of provisions (which include the West Yorkshire Pension Fund liability) – ie new provisions and unutilised provisions are not included within our DEL totals until they are utilised. This does not match the accounting treatment but is consistent with HM Treasury's consolidated budgeting guidance. Further information is available in Note 28 of the Grant-in-Aid accounts.

At 31 March 2023, Arts Council England had unrestricted reserves of £946,000 (2021/22: £851,000) together with £9.8 million (2021/22: £9.7 million) restricted income funds and endowment capital funds reserves. Our policy on reserves has been to ensure that we hold sufficient funds to maintain liquidity, to cover unforeseen short-term cash requirements and to cover planned future expenditure. We review this policy and our reserves position annually. However, our use of reserves is restricted by the Government's budgetary controls, which means that we would require HM Treasury approval to use our reserves if it were necessary to do so.

Fees paid to the National Audit Office for Grant-in-Aid audit services during 2022/23 were £78,000 including VAT (2021/22: £83,250 including VAT). Full details in relation to financial instruments are given in Note 26 to the Grant-in-Aid accounts.

Lottery Programme Expenditure (£M)

[Page 81 of the standard print version shows a graph with the following approximate information:]

Transition/Transform Fund

• 2022/23:3

Capital

• 2021/22: 2.5

Developing Your Creative Practice

2021/22: 22.52022/23: 13

Development Funds

2021/22: 552022/23: 32

Arts Council National Lottery Project Grants

2021/22: 1022022/23: 100

National Portfolio Organisations

2021/22: 902022/23: 290

Arts Council England is one of the bodies designated to distribute funds from the National Lottery by the National Lottery etc Act 1993 (as amended by the National Lottery Act 1998). New Lottery grant commitments in the year totalled £428 million (2021/22: £257 million).

At year-end, a total of £420 million (2021/22: £216 million) accepted grant commitments remained outstanding and awaiting payment. This compares with a balance in the National Lottery Distribution Fund, plus bank balances, of £218 million (2021/22: £206 million). We monitor levels of Lottery income closely, and the level of outstanding grant commitments is considered sensible, based on past and projected income flows, given that our £420 million of Lottery grant commitments are known to be spread over a three-year period from 1 April 2023 to 31 March 2026.

Actual proceeds from the National Lottery received in 2022/23 were £247 million, slightly lower than the £253 million received in 2021/22.

Our Lottery balance policy states that we should maintain a cash reserve of at least £25 million in each year over the period to March 2025. This is the equivalent of approximately one month's worth of income, which we feel is sufficient to mitigate the risks involved while ensuring that we continue to commit to as high a value of Lottery grant programmes as possible as the sector recovers from the pandemic.

Our Lottery balance exceeds this amount at year-end due to the need to hold cash for grants with longer term cashflow requirements beyond 31 March 2023.

Further details of the activities and policies of Arts Council England are included in the National Lottery report 2022/23 (see pages 383-399).

Full details in relation to financial instruments are given in Note 19 of the Lottery distribution accounts.

Fees payable to the National Audit Office for Lottery external audit services during 2022/23 were £65,000 (2021/22: £64,375).

Consolidated Activities

We prepare separate accounts for our Grant-in-Aid and Lottery distribution as required by the Secretary of State for Culture, Media and Sport. We do not prepare a full set of consolidated accounts due to the differing accounting policies we are required to follow under the two separate accounts directions. However, to give a better understanding of our activities, we have prepared the following illustrative results for the two accounts combined for the 2022/23 and 2021/22 financial years.

Income

Grant-in-Aid income

2022/23 £000s: 540,236
2021/22 £000s: 686,801

Share of the National Lottery Distribution Fund

2022/23 £000s: 246,755
2021/22 £000s: 252,290

Investment returns on the Distribution Fund

2022/23 £000s: 4,9522021/22 £000s: 357

Other income

2022/23 £000s: 3,7682021/22 £000s: 2,397

Total income

2022/23 £000s: 795,711
2021/22 £000s: 941,845

Expenditure

Net Grant-in-Aid grant commitments

2022/23 £000s: 514,462
2021/22 £000s: 658,186

Other Grant-in-Aid arts expenditure

2022/23 £000s: 4,1232021/22 £000s: 4,735

Net Lottery grant commitments

2022/23 £000s: 427,2542021/22 £000s: 248,454

Lottery Invoiced Arts expenditure

2022/23 £000s: 1,0692021/22 £000s: 453

Support costs

2022/23 £000s: 42,7222021/22 £000s: 40,822

Total expenditure

2022/23 £000s: 989,6302021/22 £000s: 952,650

Net gains/(losses) on investments

• 2022/23 £000s: 16

• 2021/22 £000s: 53

Net income/(expenditure)

• 2022/23 £000s: (193,903)

• 2021/22 £000s: (10,752)

Gain on revaluation of heritage assets

• 2022/23 £000s: -

• 2021/22 £000s: -

Actuarial gains/(losses) on defined benefit pension schemes

• 2022/23 £000s: (571)

• 2021/22 £000s: 941

• 2022/23 £000s: (571)

• 2021/22 £000s: 941

Net movement in funds

• 2022/23 £000s: (194,474)

• 2021/22 £000s: (9,811)

Consolidated reserves brought forward

• 2022/23 £000s: (3,842)

• 2021/22 £000s: 5,969

Consolidated reserves carried forward

• 2022/23 £000s: (198,316)

• 2021/22 £000s: (3,842)

Administration costs are 5.3 per cent of income (2021/22: 4.24 per cent). Grant-in-Aid administration (excluding one-off IT costs) totalled £23.48 million, which is 3.53 per cent of income (2021/22: 3.53 per cent). Lottery administration (excluding one-

off IT costs) totalled £18.86 million, which is 7.42 per cent of income (2021/22: 6.19 per cent). The split over the two income streams continues to reflect the level of activity in Lottery investment compared to Grant-in-Aid.

Plans for the future

Our strategy, 'Let's Create', describes our vision that by 2030, England will be a country in which the creativity of each of us is valued and given the chance to flourish and where everyone has access to a remarkable range of high-quality cultural experiences.

To help us achieve this vision, we periodically publish delivery plans. These set out in more detail the steps we will take to deliver 'Let's Create' and how we will resource them. The first Delivery Plan covering 2021-24 was published in September 2021 and is updated annually. A new delivery plan covering the 2024-27 period will be published next year.

Our five themes for the current Delivery Plan have arisen out of our conversations with the Government and those working in the cultural sector, and they are designed to focus on those areas viewed as being in most pressing need of attention and investment if we are to successfully navigate the new, postpandemic landscape. The themes are:

- 1. A 'fit for the future' cultural sector
- 2. Supporting individuals
- 3. Strengthening our place-based approach and contributing to levelling up
- 4. Working internationally
- 5. How the Arts Council will change

The delivery plan also includes an impact framework which sets out the measures we will use over the lifetime of 'Let's Create' to assess progress towards our three long-term Outcomes – Creative People, Cultural Communities, and A Creative and Cultural Country.

The Framework also sets out the measures we will use to demonstrate progress on each of the five Themes in this Delivery Plan and how our delivery against these Themes contributes to the long-term changes set out in 'Let's Create'.

Going Concern Assessment

The Trustees confirm that the Financial Statements have been prepared on a "Going Concern" basis. This assumption is based on the funding agreement agreed with the Department for Culture, Media and Sport for 2023-24 and the current income forecasts relating to the National Lottery Distribution Fund.

Statement of Trustees' and Chief Executive's Responsibilities

Under both the Royal Charter and the National Lottery etc Act 1993 (as amended by the National Lottery Act 1998), Arts Council England is required to prepare a statement of accounts for the financial period in the form and on the basis directed by the Secretary of State for Culture, Media and Sport, with the consent of HM Treasury. The accounts are to be prepared on an accruals basis and to show a true and fair view of Arts Council England's state of affairs at the year end and of our incoming resources, resources expended and cash flows for the financial year.

The Grant-in-Aid accounts are also prepared so as to comply with the Charities SORP 2019, and the Lottery distribution accounts are prepared in line with the Government Financial Reporting Manual. Both sets of accounts are also expected to:

- observe the accounts directions issued by the Secretary of State which set out accounting and disclosure requirements, apply suitable accounting policies on a consistent basis, and make judgements and estimates on a reasonable basis
- state whether applicable accounting standards as set out in the Charity Statement of Recommended Practice or Government Financial Reporting Manual have been followed, and disclose and explain any material departures in the financial statements
- be prepared on a going concern basis, unless it is inappropriate to presume that Arts Council England will continue in operation

The Principal Accounting Officer of DCMS has designated the Chief Executive as Arts Council England's Accounting Officer. The responsibilities of the accounting officers for Grant-in-Aid and Lottery distribution arm's-length bodies are set out in chapter three of **Managing Public Money**. Formally the Accounting Officer is the person who Parliament calls to account for stewardship of its resources.

The Accounting Officer signing off these accounts has gained assurance in the following ways:

 a meeting with the Chief Finance Officer to go through the financial controls

- discussing the annual review and accounts at an Executive Board meeting attended by Executive Board colleagues, including the Chief Financial Officer
- attending Performance and Audit Committee meetings where internal audit reports are reviewed and other internal control matters are scrutinised

The Accounting Officer confirms that, as far as he is aware, there is no relevant audit information of which the entity's auditors are unaware, and the Accounting Officer has taken all the steps that he ought to have taken to make himself aware of any relevant audit information and to establish that the entity's auditors are aware of that information.

The Accounting Officer confirms that, as far as he is aware, the annual report and accounts as a whole is fair, balanced and understandable and he takes responsibility for the annual report and accounts and the judgement required for determining that it is fair, balanced and understandable.

In approving these accounts, the Trustees have complied with their duty under section 11 of the Charities Act 2011 to have due regard to guidance published by the Charity Commission.

A copy of the Grant-in-Aid and Lottery distribution accounts directions are available from the Accounting Officer, Arts Council England, The Hive, 49 Lever Street, Manchester, M1 1FN.



Dr Darren Henley CBE Chief Executive21 June 2023

Wed 2st Eres

Sir Nicholas Serota CH Chair 21 June 2023

08. Grant-in-Aid accounts

The audit report of the comptroller and auditor general to the trustees of the Arts Council England and the Houses of Parliament

Opinion on financial statements

I have audited the financial statements of the Arts Council England (Grant-in-Aid accounts) for the year ended 31 March 2023.

The financial statements comprise: the Arts Council England's (Grant-in-Aid accounts):

- Balance sheet as at 31 March 2023;
- Statement of Financial Activities, and Statement of Cash Flows for the year then ended; and
- the related notes including the significant accounting policies.

The financial reporting framework that has been applied in the preparation of the financial statements is applicable law and United Kingdom accounting standards including Financial Reporting Standards (FRS) 102, the Financial Reporting Standard applicable in the UK and Republic of Ireland (United Kingdom Generally Accepted Accounting Practice).

In my opinion, the financial statements:

- give a true and fair view of the state of the Arts Council England's (Grant-in-Aid accounts) affairs as at 31 March 2023 and its total income before other recognised gains and losses for the year then ended;
- have been properly prepared in accordance with the Royal Charter and Secretary of State directions issued thereunder; and
- have been properly prepared in accordance with the Charities Act 2011.

Opinion on regularity

In my opinion, in all material respects, the income and expenditure recorded in the financial statements have been applied to the purposes intended by Parliament and the financial transactions recorded in the financial statements conform to the authorities which govern them.

Basis for opinions

I conducted my audit in accordance with International Standards on Auditing (UK) (ISAs UK), applicable law and Practice Note 10 Audit of Financial Statements and Regularity of Public Sector Bodies in the United Kingdom (2022). My responsibilities under those standards are further described in the Auditor's responsibilities for the audit of the financial statements section of my report.

Those standards require me and my staff to comply with the Financial Reporting Council's Revised Ethical Standard 2019. I am independent of the Arts Council England in accordance with the ethical requirements that are relevant to my audit of the financial statements in the UK. My staff and I have fulfilled our other ethical responsibilities in accordance with these requirements.

I believe that the audit evidence I have obtained is sufficient and appropriate to provide a basis for my opinion.

Conclusions relating to going concern

In auditing the financial statements, I have concluded that the Arts Council England's use of the going concern basis of accounting in the preparation of the financial statements is appropriate.

Based on the work I have performed, I have not identified any material uncertainties relating to events or conditions that, individually or collectively, may cast significant doubt on the Arts Council England's ability to continue as a going concern for a period of at least twelve months from when the financial statements are authorised for issue.

My responsibilities and the responsibilities of the Trustees and Accounting Officer with respect to going concern are described in the relevant sections of this report.

Other information

The other information comprises information included in the Performance Report and Accountability Report but does not include either the Grant-in-Aid or the Lottery Distribution financial statements nor my auditor's certificate and reports. The Trustees and Accounting Officer are responsible for the other information.

My opinion on the financial statements does not cover the other information and, except to the extent otherwise explicitly stated in my report, I do not express any form of assurance conclusion thereon.

In connection with audit of the financial statements, my responsibility is to read the other information and, in doing so, consider whether the other information is materially inconsistent with the financial statements, or my knowledge obtained in the audit or otherwise appears to be materially misstated.

If I identify such material inconsistencies or apparent material misstatements, I am required to determine whether this gives rise to a material misstatement in the financial statements themselves. If, based on the work I have performed, I conclude that there is a material misstatement of this other information, I am required to report that fact.

I have nothing to report in this regard.

Opinion on other matters

In my opinion the part of the Remuneration and Staff Report to be audited has been properly prepared in accordance with Secretary of State directions issued under the Royal Charter.

In my opinion, based on the work undertaken in the course of the audit:

- those parts of the Accountability Report subject to audit have been properly prepared in accordance with Secretary of State directions issued under the Royal Charter; and
- the information given in the Performance Report and Accountability Report for the financial year for which the financial statements are prepared is consistent with the financial statements and is in accordance with the applicable legal requirements.

Matters on which I report by exception

In the light of the knowledge and understanding of the Arts Council England and its environment obtained in the course of the audit, I have not identified material misstatements in the Performance Report and Accountability Report.

I have nothing to report in respect of the following matters which I report to you if, in my opinion:

 adequate accounting records have not been kept by the Arts Council England or returns adequate for my audit have not been received from branches not visited by my staff; or

- I have not received all of the information and explanations I require for my audit; or
- the financial statements and the parts of the Performance Report and Accountability Report, subject to audit are not in agreement with the accounting records and returns; or
- certain disclosures of remuneration specified by the Secretary of State direction under the Royal Charter, and the Charities Act 2011 have not been made or parts of the Remuneration and Staff Report to be audited is not in agreement with the accounting records and returns; or
- the Governance Statement does not reflect compliance with HM Treasury's guidance.

Responsibilities of the Trustees and Accounting Officer for the financial statements

As explained more fully in the Statement of Trustees' and Accounting Officer's Responsibilities, the Trustees and the Accounting Officer are responsible for:

- the preparation of the Grant-in-Aid financial statements in accordance with the applicable financial reporting framework and for being satisfied that they give a true and fair view;
- internal controls as the Trustees and the Accounting Officer determines is necessary to enable the preparation of financial statement to be free from material misstatement, whether due to fraud or error; and

 assessing the Arts Council England's ability to continue as a going concern, disclosing, as applicable, matters related to going concern and using the going concern basis of accounting unless the Trustees and the Accounting Officer either intend to liquidate the entity or to cease operations, or have no realistic alternative but to do so.

Auditor's responsibilities for the audit of the financial statements

My responsibility is to audit on the financial statements in accordance with the applicable laws and International Standards on Auditing (ISAs) (UK).

My objectives are to obtain reasonable assurance about whether the financial statements as a whole are free from material misstatement, whether due to fraud or error, and to issue a report that includes my opinion. Reasonable assurance is a high level of assurance but is not a guarantee that an audit conducted in accordance with ISAs (UK) will always detect a material misstatement when it exists. Misstatements can arise from fraud or error and are considered material if, individually or in the aggregate, they could reasonably be expected to influence the economic decisions of users taken on the basis of these financial statements.

Extent to which the audit was considered capable of detecting non-compliance with laws and regulations including fraud

I design procedures in line with my responsibilities, outlined above, to detect material misstatements in respect of noncompliance with laws and regulations, including fraud. The extent to which my procedures are capable of detecting noncompliance with laws and regulations, including fraud is detailed below.

Identifying and assessing potential risks related to non-compliance with laws and regulations, including fraud

In identifying and assessing risks of material misstatement in respect of non-compliance with laws and regulations, including fraud:

- considered the nature of the sector, control environment and operational performance including the design of the Arts Council England's accounting policies.
- inquired of management, the Arts Council England's head of internal audit and those charged with governance, including obtaining and reviewing supporting documentation relating to the Arts Council England's policies and procedures on:
 - identifying, evaluating and complying with laws and regulations;
 - detecting and responding to the risks of fraud; and
 - the internal controls established to mitigate risks related to fraud or noncompliance with laws and regulations including the Arts Council England's controls relating to the Arts Council England's compliance with the Royal Charter, Charities Act 2011, and Managing Public Money;
- inquired of management, the Arts Council England's head of internal audit and those charged with governance whether:
 - they were aware of any instances of non-compliance with laws and regulations;
 - they had knowledge of any actual, suspected, or alleged fraud;

 discussed with the engagement team and the relevant internal specialists, including IT Audit regarding how and where fraud might occur in the financial statements and any potential indicators of fraud.

As a result of these procedures, I considered the opportunities and incentives that may exist within the Arts Council England for fraud and identified the greatest potential for fraud in the following areas: posting of unusual journals, complex transactions, bias in management estimates and grant expenditure. In common with all audits under ISAs (UK), I am also required to perform specific procedures to respond to the risk of management override of controls.

I obtained an understanding of the Arts Council England's framework of authority and other legal and regulatory frameworks in which the Arts Council England operates. I focused on those laws and regulations that had a direct effect on material amounts and disclosures in the financial statements or that had a fundamental effect on the operations of the Arts Council England. The key laws and regulations I considered in this context included, The Royal Charter, The Charities Act 2011, employment legislation and Managing Public Money.

Audit response to identified risk

To respond to the identified risks resulting from the above procedures:

 I reviewed the financial statement disclosures and testing to supporting documentation to assess compliance with provisions of relevant laws and regulations described above as having direct effect on the financial statements;

- I enquired of management, the Performance and Audit Committee and in-house legal counsel concerning actual and potential litigation and claims;
- I reviewed minutes of meetings of those charged with governance and the National Council and internal audit reports;
- in addressing the risk of fraud through management override of controls, I tested the appropriateness of journal entries and other adjustments; assessed whether the judgements on estimates are indicative of a potential bias; and evaluated the business rationale of any significant transactions that are unusual or outside the normal course of business; and
- I tested a sample of grant expenditure to gain assurance that grants had been spent on the intended purposes.

I communicated relevant identified laws and regulations and potential risks of fraud to all engagement team members including internal specialists and remained alert to any indications of fraud or non-compliance with laws and regulations throughout the audit.

A further description of my responsibilities for the audit of the financial statements is located on the Financial Reporting Council's website at:

www.frc.org.uk/auditorsresponsibilities. This description forms part of my report.

Other auditor's responsibilities

I am required to obtain evidence sufficient to give reasonable assurance that the expenditure and income recorded in the financial statements have been applied to the purposes intended by Parliament and the financial transactions recorded in the financial statements conform to the authorities which govern them

I communicate with those charged with governance regarding, among other matters, the planned scope and timing of the audit and significant audit findings, including any significant deficiencies in internal control I identify during my audit.

Gareth Davies
Comptroller and Auditor General
??????? 2023

National Audit Office 157–197 Buckingham Palace Road Victoria London SW1W 9SP

Statement of financial activities for the period ending 31 March 2023

Income and Endowments From:

Donations and legacies

• Note: 2a

Unrestricted Funds £000s: 380,334

Restricted Funds £000s: 159,902

Endowment Funds £000s: –

Total 2022/23 £000s: 540,236

Total 2021/22 £000s: 686,820

Investments

Note: 2b

Unrestricted Funds £000s: –

Restricted Funds £000s: –

Endowment Funds £000s: 15

• Total 2022/23 £000s: 15

Total 2021/22 £000s: 11

Charitable activities

Note: 3

Unrestricted Funds £000s: 750

Restricted Funds £000s: 1,908

• Endowment Funds £000s: -

Total 2022/23 £000s: 2,658

• Total 2021/22 £000s: 1,738

Other: Lottery distribution accounts

• Note: 4

Unrestricted Funds £000s: 18,859

Restricted Funds £000s: –

• Endowment Funds £000s: -

• Total 2022/23 £000s: 18,859

• Total 2021/22 £000s: 15,907

Total income and endowments

Unrestricted Funds £000s: 399,943

Restricted Funds £000s: 161,810

Endowment Funds £000s: 15

• Total 2022/23 £000s: 561,768

Total 2021/22 £000s: 704,476

Expenditure On:

Charitable activities (including governance costs)

• Note: 4

Unrestricted Funds £000s: 380,340

Restricted Funds £000s: 162,108

Endowment Funds £000s: –

Total 2022/23 £000s: 542,448

Total 2021/22 £000s: 687,836

Other: Support costs attributable to Lottery distributions accounts

• Note: 4

Unrestricted Funds £000s: 18,859

• Restricted Funds £000s: -

• Endowment Funds £000s: -

• Total 2022/23 £000s: 18,859

Total 2021/22 £000s: 15,907

Total expenditure

Unrestricted Funds £000s: 399,199

Restricted Funds £000s: 162,108

Endowment Funds £000s: –

Total 2022/23 £000s: 561,307

• Total 2021/22 £000s: 703,743

Net gains/(losses) on investments

- Note: 9
- Unrestricted Funds £000s: –
- Restricted Funds £000s: –
- Endowment Funds £000s: 16
- Total 2022/23 £000s: 16
- Total 2021/22 £000s: 53

Total income/(expenditure) before exceptional items

- Unrestricted Funds £000s: 744
- Restricted Funds £000s: (298)
- Endowment Funds £000s: 31
- Total 2022/23 £000s: 477
- Total 2021/22 £000s: 786

Total income/(expenditure) before other recognised gains and losses

- Unrestricted Funds £000s: 744
- Restricted Funds £000s: (298)
- Endowment Funds £000s: 31
- Total 2022/23 £000s: 477
- Total 2021/22 £000s: 786

Other Recognised Gains/Losses

Gain on revaluation of heritage assets

- Note: 10
- Unrestricted Funds £000s: –
- Restricted Funds £000s: -
- Endowment Funds £000s: –
- Total 2022/23 £000s: –
- Total 2021/22 £000s: -

Actuarial gains/(losses) on defined benefit pension schemes

- Note: 7
- Unrestricted Funds £000s: (571)
- Restricted Funds £000s: –
- Endowment Funds £000s: –
- Total 2022/23 £000s: (571)
- Total 2021/22 £000s: 941

Net movement in funds

- Note: 17
- Unrestricted Funds £000s: 173
- Restricted Funds £000s: (298)
- Endowment Funds £000s: 31
- Total 2022/23 £000s: (94)
- Total 2021/22 £000s: 1,727

Reconciliation of Funds

Balance brought forward at 1 April

- Unrestricted Funds £000s: 13,108
- Restricted Funds £000s: 1,012
- Endowment Funds £000s: 747
- Total 2022/23 £000s: 14,867
- Total 2021/22 £000s: 13,140

Total funds carried forward at 31 March

- Unrestricted Funds £000s: 13,281
- Restricted Funds £000s: 714
- Endowment Funds £000s: 778
- Total 2022/23 £000s: 14,773
- Total 2021/22 £000s: 14,867

All amounts stated in the statement of financial activities relate to continuing activities. The notes on pages 188-309 form part of these accounts.

Balance sheet as at 31 March 2023

Fixed Assets

Tangible assets

• Note: 10

• Unrestricted Funds £000s: 3,276

Restricted Funds £000s: –

Endowment Funds £000s: –

Total 31 March 2023 £000s: 3,276

Total 31 March 2022 £000s: 3,026

Heritage assets - Works of art

• Note: 10

• Unrestricted Funds £000s: 9,058

Restricted Funds £000s: –

Endowment Funds £000s: –

Total 31 March 2023 £000s: 9,058

Total 31 March 2022 £000s: 8,825

Investments

• Note: 9

Unrestricted Funds £000s: –

Restricted Funds £000s: –

• Endowment Funds £000s: 778

Total 31 March 2023 £000s: 778

Total 31 March 2022 £000s: 747

Total fixed assets

- Unrestricted Funds £000s: 12,334
- Restricted Funds £000s: –
- Endowment Funds £000s: 778
- Total 31 March 2023 £000s: 13,112
- Total 31 March 2022 £000s: 12,598

Current Assets

Debtors

- Note: 12
- Unrestricted Funds £000s: –
- Restricted Funds £000s: 121,237
- Endowment Funds £000s: –
- Total 31 March 2023 £000s: 121,237
- Total 31 March 2022 £000s: 104,388

Due from Arts Council Lottery accounts

- Unrestricted Funds £000s: 5,195
- Restricted Funds £000s: –
- Endowment Funds £000s: -
- Total 31 March 2023 £000s: 5,195
- Total 31 March 2022 £000s: 7,329

Grants paid in advance

- Note: 13
- Unrestricted Funds £000s: –
- Restricted Funds £000s: –
- Endowment Funds £000s: –
- Total 31 March 2023 £000s: –
- Total 31 March 2022 £000s: –

Cash and cash equivalents

- Unrestricted Funds £000s: 37,065
- Restricted Funds £000s: 21,047
- Endowment Funds £000s: –
- Total 31 March 2023 £000s: 58,112
- Total 31 March 2022 £000s: 78,345

Total current assets

- Unrestricted Funds £000s: 42,260
- Restricted Funds £000s: 142,284
- Endowment Funds £000s: –
- Total 31 March 2023 £000s: 184,544
- Total 31 March 2022 £000s: 190,062

Liabilities:

Creditors: Amounts Falling Due Within One Year

Grants outstanding

• Note: 14

• Unrestricted Funds £000s: 33,897

Restricted Funds £000s: 141,201

Endowment Funds £000s: –

• Total 31 March 2023 £000s: 175,098

Total 31 March 2022 £000s: 180,615

Creditors

• Note: 15

Unrestricted Funds £000s: 5,230

Restricted Funds £000s: 369

Endowment Funds £000s: –

Total 31 March 2023 £000s: 5,599

Total 31 March 2022 £000s: 6,421

Total creditors: amounts falling within one year

- Unrestricted Funds £000s: 39,127
- Restricted Funds £000s: 141,570
- Endowment Funds £000s: –
- Total 31 March 2023 £000s: 180,697
- Total 31 March 2022 £000s: 187,036

Net current assets

- Unrestricted Funds £000s: 3,133
- Restricted Funds £000s: 714
- Endowment Funds £000s: –
- Total 31 March 2023 £000s: 3,847
- Total 31 March 2022 £000s: 3,026

Total assets less current liabilities

- Unrestricted Funds £000s: 15,467
- Restricted Funds £000s: 714
- Endowment Funds £000s: 778
- Total 31 March 2023 £000s: 16,959
- Total 31 March 2022 £000s: 15,624

Creditors: Amounts Falling Due After More Than One Year

Provisions for liabilities and charges

- Note: 16
- Unrestricted Funds £000s: 2,186
- Restricted Funds £000s: –
- Endowment Funds £000s: -
- Total 31 March 2023 £000s: 2,186
- Total 31 March 2022 £000s: 1,162

Net assets excluding pension liability

- Unrestricted Funds £000s: 13,281
- Restricted Funds £000s: 714
- Endowment Funds £000s: 778
- Total 31 March 2023 £000s: 14,773
- Total 31 March 2022 £000s: 14,462

Defined benefit pension scheme liability

- Note: 7
- Unrestricted Funds £000s: –
- Restricted Funds £000s: –
- Endowment Funds £000s: –
- Total 31 March 2023 £000s: –
- Total 31 March 2022 £000s: (405)

Net assets including pension liability

- Unrestricted Funds £000s: 13,281
- Restricted Funds £000s: 714
- Endowment Funds £000s: 778
- Total 31 March 2023 £000s: 14,773
- Total 31 March 2022 £000s: 14,867

The Funds of the Charity

Represented by income funds

Unrestricted fund

- Note: 17
- Unrestricted Funds £000s: 947
- Restricted Funds £000s: –
- Endowment Funds £000s: -
- Total 31 March 2023 £000s: 947
- Total 31 March 2022 £000s: 852

Restricted fund

- Note: 17
- Unrestricted Funds £000s: –
- Restricted Funds £000s: 714
- Endowment Funds £000s: –
- Total 31 March 2023 £000s: 714
- Total 31 March 2022 £000s: 1,012

Represented by capital funds

• Note: 17

Endowment funds

- Unrestricted Funds £000s: –
- Restricted Funds £000s: –
- Endowment Funds £000s: 778
- Total 31 March 2023 £000s: 778
- Total 31 March 2022 £000s: 747

Designated fund

- Unrestricted Funds £000s: 9,058
- Restricted Funds £000s: -
- Endowment Funds £000s: –
- Total 31 March 2023 £000s: 9,058
- Total 31 March 2022 £000s: 8,525

Donated asset reserve

- Unrestricted Funds £000s: –
- Restricted Funds £000s: –
- Endowment Funds £000s: –
- Total 31 March 2023 £000s: -
- Total 31 March 2022 £000s: –

Capital reserve

- Unrestricted Funds £000s: 3,276
- Restricted Funds £000s: –
- Endowment Funds £000s: –
- Total 31 March 2023 £000s: 3,276
- Total 31 March 2022 £000s: 3,026

Pension reserve

- Note: 7
- Unrestricted Funds £000s: –
- Restricted Funds £000s: –
- Endowment Funds £000s: –
- Total 31 March 2023 £000s: –
- Total 31 March 2022 £000s: 405

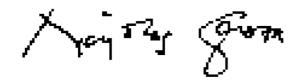
Total charity funds

- Unrestricted Funds £000s: 13,281
- Restricted Funds £000s: 714
- Endowment Funds £000s: 778
- Total 31 March 2023 £000s: 14,773
- Total 31 March 2022 £000s: 14,867

The notes on pages 188-309 form part of these accounts.

Dr Darren Henley CBE Chief Executive

21 June 2023



Sir Nicholas Serota CH Chair 21 June 2023

Cash flow statement for the year ended 31 March 2023

Cash Flows from Operating Activities:

Funds received from the Department for Culture, Media and Sport

2022/23 £000s: 524,307
2021/22 £000s: 868,083

Other cash receipts

2022/23 £000s: 22,7322021/22 £000s: 14,202

Grants paid to arts organisations and other bodies

2022/23 £000s: (519,978)2021/22 £000s: (946,464)

Cash paid to and on behalf of employees

2022/23 £000s: (35,735)2021/22 £000s: (31,680)

Other cash payments

2022/23 £000s: (10,606)2021/22 £000s: (13,516)

Net cash provided by/(used in) operating activities

• Note: 18

2022/23 £000s: (19,280)2021/22 £000s: (109,375)

Cash Flows from Investing Activities:

Interest received on short-term cash deposits

• 2022/23 £000s: 3

• 2021/22 £000s: -

Dividends received

• 2022/23 £000s: 12

• 2021/22 £000s: 11

Purchase of tangible fixed assets

• 2022/23 £000s: (953)

• 2021/22 £000s: (517)

Sale of tangible fixed assets

• 2022/23 £000s: -

• 2021/22 £000s: -

Net cash provided by/(used in) investing activities

• 2022/23 £000s: (938)

• 2021/22 £000s: (506)

Cash Flows from Financing Activities:

Endowment Income/(Investments)

• 2022/23 £000s: (15)

• 2021/22 £000s: (11)

Net cash provided by/(used in) financing activities

- 2022/23 £000s: (15)
- 2021/22 £000s: (11)

Change in cash and cash equivalents in the reporting period

• Note: 19

• 2022/23 £000s: (20,233)

• 2021/22 £000s: (109,892)

Cash and cash equivalents at the beginning of the reporting period

2022/23 £000s: 78,3452021/22 £000s: 188,237

Change in cash and cash equivalents due to exchange rate movements

• 2022/23 £000s: -

• 2021/22 £000s: -

Cash and cash equivalents at the end of the reporting period

• 2022/23 £000s: 58,112

• 2021/22 £000s: 78,345

The notes on pages 188-309 form part of these accounts.

Notes to the Grant-in-Aid accounts

1a. Basis of accounts

We have prepared these accounts in accordance with the Accounts Direction issued by the Secretary of State for Culture, Media and Sport in May 2002. The accounts are presented in accordance with the Charities SORP 2019 issued by the Charity Commission in 2019.

The accounts are prepared on a going concern basis and the historic cost basis. The Accounts Direction requires the inclusion of fixed assets at their value to the business by reference to current costs. However, for 2022/23, the value of fixed assets expressed in current cost terms are not materially different to historic costs. Therefore these fixed assets are shown at historic cost on the balance sheet.

Arts Council England no longer owns any freehold land and buildings. All of our offices are leased. The lease commitments are disclosed within Note 21 of the Grant-in-Aid accounts.

Separate accounts have been prepared for Arts Council England's Lottery distribution, in accordance with the directions issued by the Secretary of State, which follow different accounting policies. Due to the different accounting policies used in the preparation of Grant-in-Aid and Lottery accounts, in the opinion of the Trustees, it is not possible to prepare full consolidated accounts covering both Grant-in-Aid and Lottery activities as it would not provide a fair view of the application of Arts Council England's resources. In this respect, we have not been able to comply with paragraph 24.5 of the SORP issued by the Charity Commission in 2019. However, we have included a summary of the consolidated figures for our combined activities in the management commentary on page 155.

1b. Income

Grant-in-Aid from the Department for Culture, Media and Sport (DCMS) is taken to the Statement of Financial Activities in the year to which it relates. All other income is accounted for once entitlement is probable.

1c. Expenditure

Grant expenditure is charged to the Statement of Financial Activities in the year in which the grant is offered and in which funding for the grant is received from DCMS. In most circumstances this will be the same as the year in which the funded activities take place. However, in some cases grant expenditure is recognised in the accounts where the funded activity is due to take place in future years. Any amounts unpaid from grants at the year end are shown in the balance sheet as creditors. Grant commitments made in the year relating to future years' activity as disclosed in Note 14 of the accounts are not charged to the statement of financial activities, as we cannot recognise Grant-in-Aid income to match against these commitments before we have received it. Any advance payments to funded organisations in anticipation of grants to be charged in the following financial year are shown as assets in the balance sheet.

Expenditure classified as activities undertaken directly relates to expenditure supporting the arts other than grants. This includes the cost of delivering major arts policies and projects. Support costs comprise operational expenditure, including staff costs, directly attributable to charitable activities.

Governance costs comprise an apportionment of general administration expenditure based on an estimate of staff time and direct costs such as the cost of administering National Council and external and internal audit.

1d. Depreciation and fixed assets

Tangible fixed assets excluding heritage assets

Depreciation is provided on all tangible fixed assets at rates calculated to write off the cost less estimated residual value of each asset systematically over its expected useful life as follows:

- leasehold buildings: life of the lease
- fixtures and fittings: five years
- motor vehicles: five years

A full year's depreciation is provided in the year of an asset's acquisition, and none in the year of its disposal. Software costs are written off in full in the year of acquisition. Except for heritage assets, all individual assets valued greater than £2,000 are capitalised. There is no **de minimis** limit for heritage assets.

Heritage assets

Arts Council England is guardian and trustee over one collection of heritage assets which is held in furtherance of our mission to champion, develop and invest in artistic and cultural experiences that enrich people's lives. The collection is accounted for as follows:

Works of Art Collection

The Works of Art Collection is accounted for on the historic cost basis. The collection is treated as a non-operational heritage asset and is not held for the purpose of re-sale. The items in the collection are deemed to have indeterminate lives, so the Trustees do not consider it appropriate to charge depreciation. Additions to the collection are made by purchase or donation.

Purchases are recorded at cost and donations are recorded with a nil value to represent the financial investment in the works.

1e. Leases

Costs in respect of operating leases are charged to the statement of financial activities on a straight line basis over the life of the lease. Lease incentives (eg rent free periods) are recognised as an integral part of the total lease expense, over the term of the lease.

1f. Taxation

Arts Council England, as a registered charity (1036733), is considered to pass the tests set out in paragraph 1, schedule 6 of the Finance Act 2010 and therefore it meets the definition of a charitable trust for UK income tax purposes. Accordingly, the charity is potentially exempt from taxation in respect of income or capital gains received within categories covered by part 10 Income Tax Act 2007 or section 256 of the Taxation of Chargeable Gains Act 1992, to the extent that such income or gains are applied exclusively to charitable purposes. No tax charge has arisen in the year.

1g. Pensions

We provide a defined benefit pension scheme for our employees (the Arts Council Retirement Plan 1994) and are a participating employer in the West Yorkshire Pension Fund. The Arts Council Retirement Plan is a multiemployer scheme and we cannot identify our share of the underlying assets and liabilities. As the Scheme does not monitor individual asset shares, there is no consistent reliable way of allocating the assets between employers. We have therefore accounted for

this scheme as if it were a defined contribution scheme, in accordance with Charities SORP (FRS102), with the costs of the scheme charged to the statement of financial activities. The West Yorkshire Pension Fund is also a multi-employer scheme, but, as a local government pension scheme, we are able to identify our share of the underlying assets and liabilities and have therefore accounted for this scheme as a defined benefit scheme in line with Charities SORP (FRS102).

All employers are legally required to enrol their staff onto a workplace pension scheme. As such we now also provide a defined contribution scheme for staff who are automatically enrolled (via The People's Pension) if they choose not to join the Arts Council Retirement Plan.

1h. Apportioned costs

Arts Council England incurs administration costs that relate to activities funded from Grant-in-Aid and the National Lottery Distribution Fund. We are required to apportion these costs between the two areas on a full cost basis in accordance with good accounting practice.

In accordance with the Charities SORP we have apportioned administration costs between our different activities. We have recharged both pay and non-pay expenditure using staff time spent on each activity as a basis for calculating the apportionment. The notes to the statement of financial activities will show the costs apportioned to Arts Council England Lottery distribution accounts where appropriate.

1i. Change in accounting policy

There have been no changes in accounting policy during 2022/23.

1j. Financial instruments

We have adopted Charities SORP (FRS102) on financial instruments. There has been no impact on the accounts. Further information on our financial instruments is disclosed within Note 26.

1k. Security for capital grants

Since January 2018, the standard conditions for Grant-in-Aid and Lottery capital grants for building projects of between £500,000 and £5 million give the Arts Council the option to seek security over land or buildings to prevent the assets being sold, mortgaged or put to an alternative use without the Arts Council's consent. For grants below £1 million, Arts Council England would request a deed of covenant and restriction on title. For grants above £1 million, Arts Council England would register a legal charge over the asset.

2 Income

2a. Voluntary income

Donations and Legacies

Cash Grant-In-Aid Voted by Parliament and Paid in Full

Core funding – revenue

Unrestricted Funds £000s: 363,040

Restricted Funds £000s: –

Endowment Funds £000s: –

• Total 2022/23 £000s: 363,040

Total 2021/22 £000s: 350,702

Administration

- Unrestricted Funds £000s: 16,340
- Restricted Funds £000s: 4,093
- Endowment Funds £000s: –
- Total 2022/23 £000s: 20,433
- Total 2021/22 £000s: 22,685

Core capital

- Unrestricted Funds £000s: 954
- Restricted Funds £000s: –
- Endowment Funds £000s: –
- Total 2022/23 £000s: 954
- Total 2021/22 £000s: 518

Ring-fenced funds

- Unrestricted Funds £000s: –
- Restricted Funds £000s: 155,809
- Endowment Funds £000s: –
- Total 2022/23 £000s: 155,809
- Total 2021/22 £000s: 312,896

Total

- Unrestricted Funds £000s: 380,334
- Restricted Funds £000s: 159,902
- Endowment Funds £000s: –
- Total 2022/23 £000s: 540,236
- Total 2021/22 £000s: 686,801

Other Donations and Legacies

Donations/bequests

- Unrestricted Funds £000s: –
- Restricted Funds £000s: –
- Endowment Funds £000s: -
- Total 2022/23 £000s: -
- Total 2021/22 £000s: 18

Donations and legacies income

Unrestricted Funds £000s: 380,334

Restricted Funds £000s: 159,902

Endowment Funds £000s: –

Total 2022/23 £000s: 540,236

Total 2021/22 £000s: 686,819

2b. Investment income

Investment Income

Bank interest received

• Unrestricted Funds £000s: -

Restricted Funds £000s: –

Endowment Funds £000s: 3

• Total 2022/23 £000s: 3

• Total 2021/22 £000s: -

Dividend income

Unrestricted Funds £000s: –

Restricted Funds £000s: –

Endowment Funds £000s: 12

• Total 2022/23 £000s: 12

Total 2021/22 £000s: 11

Investment income

• Unrestricted Funds £000s: -

Restricted Funds £000s: –

Endowment Funds £000s: 15

• Total 2022/23 £000s: 15

Total 2021/22 £000s: 11

3. Income from charitable activities

Grants, Sponsorships and Donations Received

Local Authorities

Unrestricted Funds £000s: 17

Restricted Funds £000s: 152

• Total 2022/23 £000s: 169

Total 2021/22 £000s: 193

Non-government bodies

• Unrestricted Funds £000s: 1

• Restricted Funds £000s: -

Total 2022/23 £000s: 1

Total 2021/22 £000s: –

Other central Government bodies

Unrestricted Funds £000s: 697

Restricted Funds £000s: 1,252

Total 2022/23 £000s: 1,949

• Total 2021/22 £000s: 1,186

Other grants, sponsorship and donations

Unrestricted Funds £000s: –

Restricted Funds £000s: –

Total 2022/23 £000s: –

Total 2021/22 £000s: –

Public Corporations

Unrestricted Funds £000s: –

Restricted Funds £000s: –

Total 2022/23 £000s: –

Total 2021/22 £000s: –

Sundry

• Unrestricted Funds £000s: 35

Restricted Funds £000s: 504

Total 2022/23 £000s: 539

• Total 2021/22 £000s: 359

Net incoming/(outgoing) resources for the year

Unrestricted Funds £000s: 750

Restricted Funds £000s: 1,908

• Total 2022/23 £000s: 2,658

• Total 2021/22 £000s: 1,738

4. Analysis of expenditure

Directions issued by the Secretary of State require that costs incurred which relate to both Grant-in-Aid and Lottery activities should be apportioned between the two in accordance with good accounting practice. Consequently, we have apportioned them accordingly, based on an assessment of time spent on each activity. As a proxy for this, we use the proportion of Grant-in-Aid and Lottery payments during the year as the basis of the apportionment.

4a. Expenditure on charitable activities

National Portfolio Organisations

Activities Undertaken Directly £000s: –

Grant Funding of Activities £000s: 340,659

Net Support Costs £000s: 6,112

Total 2022/23 £000s: 346,771

• Total 2021/22 £000s: 344,025

Arts Council National Lottery Project Grants

- Activities Undertaken Directly £000s: –
- Grant Funding of Activities £000s: 696
- Net Support Costs £000s: 270
- Total 2022/23 £000s: 966
- Total 2021/22 £000s: 5,240

Development and investment funds

- Activities Undertaken Directly £000s: 4,123
- Grant Funding of Activities £000s: 26,649
- Net Support Costs £000s: 7,278
- Total 2022/23 £000s: 38,050
- Total 2021/22 £000s: 22,307

Music Education Hubs

- Activities Undertaken Directly £000s: –
- Grant Funding of Activities £000s: 76,105
- Net Support Costs £000s: 1,966
- Total 2022/23 £000s: 78,071
- Total 2021/22 £000s: 78,276

Restricted - Other

- Activities Undertaken Directly £000s: –
- Grant Funding of Activities £000s: 74,384
- Net Support Costs £000s: 8,238
- Total 2022/23 £000s: 82,622
- Total 2021/22 £000s: 243,571

Lapsed and revoked commitments

- Activities Undertaken Directly £000s: –
- Grant Funding of Activities £000s: (4,032)
- Net Support Costs £000s: –
- Total 2022/23 £000s: (4,032)
- Total 2021/22 £000s: (5,583)

Total

Activities Undertaken Directly £000s: 4,123

Grant Funding of Activities £000s: 514,461

Net Support Costs £000s: 23,864

• Total 2022/23 £000s: 542,448

• Total 2021/22 £000s: 687,836

National Portfolio Organisations are those organisations of strategic importance with which the Arts Council has long-term, multiyear funding agreements. Development funding and activities are those specific projects funded by grants and direct arts expenditure. They provide essential leverage for national, regional and local partnerships, and act as investment in seed funding, research and development for the arts in England.

Arts Council National Lottery Project Grants is an open-access programme offering grants of between £1,000 and £100,000 for arts, museums and libraries projects. Arts Council National Lottery Project Grants supports a broad range of projects that create new work and sustain quality to help new audiences across England to engage with arts and culture.

Music Education Hubs are groups of organisations – such as local authorities, schools, other hubs, arts organisations, community or voluntary organisations – working together to create joined-up music education provision, respond to local need and fulfil the objectives of the hub. Hubs are coordinated by the Hub Lead Organisation, which takes on responsibility for the funding and governance of the Hub. The total amount of funding from the Department for Education in 2022/23 was £78.07 million (2021/22: £78.28 million).

Other restricted funds are those specific projects delivered through funds provided by partners as detailed in notes 2a and 3. These are also disclosed in the Strategic Report on page 146.

4b. Analysis of support costs

Directions issued by the Secretary of State require that costs incurred which relate to both Grant-in-Aid and Lottery activities should be apportioned between the two in accordance with good accounting practice. Consequently, we have apportioned them accordingly, based on an assessment of time spent on each activity.

Staff costs

- Total Support Costs 22/23 £000s: 33,575
- Less Charged to Lottery £000s: (14,452)
- Total Grant-In-Aid 2022/23 £000s: 19,123
- Total Grant-In-Aid 2021/22 £000s: 18,327

Indirect staff costs

- Total Support Costs 22/23 £000s: 855
- Less Charged to Lottery £000s: (62)
- Total Grant-In-Aid 2022/23 £000s: 793
- Total Grant-In-Aid 2021/22 £000s: 834

Premises

- Total Support Costs 22/23 £000s: 2,085
- Less Charged to Lottery £000s: (1,019)
- Total Grant-In-Aid 2022/23 £000s: 1,066
- Total Grant-In-Aid 2021/22 £000s: 1,203

Supplies and Services

- Total Support Costs 22/23 £000s: 3,253
- Less Charged to Lottery £000s: (1,875)
- Total Grant-In-Aid 2022/23 £000s: 1,378
- Total Grant-In-Aid 2021/22 £000s: 1,762

Travel and Subsistence

- Total Support Costs 22/23 £000s: 579
- Less Charged to Lottery £000s: (251)
- Total Grant-In-Aid 2022/23 £000s: 328
- Total Grant-In-Aid 2021/22 £000s: 130

Professional Fees

- Total Support Costs 22/23 £000s: 1,407
- Less Charged to Lottery £000s: (496)
- Total Grant-In-Aid 2022/23 £000s: 911
- Total Grant-In-Aid 2021/22 £000s: 1,699

Central Costs

- Total Support Costs 22/23 £000s: 290
- Less Charged to Lottery £000s: (147)
- Total Grant-In-Aid 2022/23 £000s: 143
- Total Grant-In-Aid 2021/22 £000s: 391

Depreciation

- Total Support Costs 22/23 £000s: 468
- Less Charged to Lottery £000s: –
- Total Grant-In-Aid 2022/23 £000s: 468
- Total Grant-In-Aid 2021/22 £000s: 598

Other recharges

- Total Support Costs 22/23 £000s: –
- Less Charged to Lottery £000s: (457)
- Total Grant-In-Aid 2022/23 £000s: (457)
- Total Grant-In-Aid 2021/22 £000s: (302)

IT project costs

- Total Support Costs 22/23 £000s: 209
- Less Charged to Lottery £000s: (100)
- Total Grant-In-Aid 2022/23 £000s: 109
- Total Grant-In-Aid 2021/22 £000s: 272

Total

- Total Support Costs 22/23 £000s: 42,721
- Less Charged to Lottery £000s: (18,859)
- Total Grant-In-Aid 2022/23 £000s: 23,862
- Total Grant-In-Aid 2021/22 £000s: 24,914

Corporate governance costs included above

- Total Support Costs 22/23 £000s: –
- Less Charged to Lottery £000s: –
- Total Grant-In-Aid 2022/23 £000s: 1,233
- Total Grant-In-Aid 2021/22 £000s: 717

4c. Analysis of grants by recipient

National Portfolio Organisations

- Grants to Institutions £000s: 340,659
- Grants to Individuals £000s: –
- Total 2022/23 £000s: 340,659
- Total 2021/22 £000s: 339,450

Arts Council National Lottery Project Grants

- Grants to Institutions £000s: 325
- Grants to Individuals £000s: 371
- Total 2022/23 £000s: 696
- Total 2021/22 £000s: 5,069

Development and investment funds

- Grants to Institutions £000s: 26.277
- Grants to Individuals £000s: 372
- Total 2022/23 £000s: 26,649
- Total 2021/22 £000s: 11,335

Music Education Hubs

- Grants to Institutions £000s: 76,105
- Grants to Individuals £000s: –
- Total 2022/23 £000s: 76,105
- Total 2021/22 £000s: 76,256

Culture Recovery Funds

- Grants to Institutions £000s: –
- Grants to Individuals £000s: –
- Total 2022/23 £000s: –
- Total 2021/22 £000s: 147,005

Restricted – Other

- Grants to Institutions £000s: 74,384
- Grants to Individuals £000s: –
- Total 2022/23 £000s: 74,384
- Total 2021/22 £000s: 84,653

Lapsed and revoked commitments

- Grants to Institutions £000s: (4,032)
- Grants to Individuals £000s: -
- Total 2022/23 £000s: (4,032)
- Total 2021/22 £000s: (5,583)

Total

- Grants to Institutions £000s: 513,718
- Grants to Individuals £000s: 743
- Total 2022/23 £000s: 514,461
- Total 2021/22 £000s: 658,185

A detailed breakdown of all grant commitments can be found at: www.artscouncil.org.uk/our-organisation/expenditure-data

5a. Staff Costs

Staff Costs Comprise

Salaries and wages

- Total £000s: 27,658
- Restricted £000s: 3,327
- Less Charged To Lottery £000s: 11,431
- Total Grant-In-Aid 2022/23 £000s: 12,900
- Total 2021/22 £000s: 10,512

Employer's National Insurance

- Total £000s: 2,676
- Restricted £000s: 357
- Less Charged To Lottery £000s: 1,075
- Total Grant-In-Aid 2022/23 £000s: 1,244
- Total 2021/22 £000s: 1,100

Employer's pension contributions

- Total £000s: 4,516
- Restricted £000s: 612
- Less Charged To Lottery £000s: 1,802
- Total Grant-In-Aid 2022/23 £000s: 2,102
- Total 2021/22 £000s: 1,975

Redundancy Costs

- Total £000s: 170
- Restricted £000s: –
- Less Charged To Lottery £000s: 55
- Total Grant-In-Aid 2022/23 £000s: 115
- Total 2021/22 £000s: 2

Agency staff

• Total £000s: 549

Restricted £000s: 154

• Less Charged To Lottery £000s: 89

Total Grant-In-Aid 2022/23 £000s: 306

• Total 2021/22 £000s: 156

Total

• Total £000s: 35,569

Restricted £000s: 4,450

Less Charged To Lottery £000s: 14,452

• Total Grant-In-Aid 2022/23 £000s: 16,667

• Total 2021/22 £000s: 13,745

Total salary costs were higher this year mainly due to a £1.9 million lump sum payment made to the Art's Council Retirement Plan pension fund to reduce the pension deficit.

The average number of full-time equivalent employees during the year was made up as follows:

Direct delivery of programmes

• Permanent Staff: 10

• Agency Staff: -

• 2022/23: 10

• 2021/22: 12

Support and corporate governance

• Permanent Staff: 620

• Agency Staff: 10

• 2022/23: 630

• 2021/22: 646

Total

Permanent Staff: 630

• Agency Staff: 10

2022/23: 6402021/22: 658

The average number of employees (headcount) during the year was made up as follows:

Direct delivery of programmes

• Permanent Staff: 11

• Agency Staff: -

2022/23: 11

• 2021/22:13

Support and corporate governance

Permanent Staff: 671

Agency Staff: 18

• 2022/23: 689

• 2021/22: 707

Permanent Staff: 682

• Agency Staff: 18

• 2022/23: 700

• 2021/22: 720

5b. Emoluments by bands

The number of employees whose remuneration, including redundancy pay, exceeded £60,000 for the year is detailed below. These figures do not include executive directors who are listed in the remuneration report.

Pension Scheme

Emoluments for the Year: £60,000-£69,999

- Defined Benefit: 15
- Defined Contribution: 2
- No Pension: -
- Total 2022/23: 17
- Total 2021/22: 13

Emoluments for the Year: £70,000-£79,999

- Defined Benefit: 6
- Defined Contribution: 1
- No Pension: -
- Total 2022/23: 7
- Total 2021/22: 8

Emoluments for the Year: £80,000-£89,999

- Defined Benefit: 11
- Defined Contribution: –
- No Pension: –
- Total 2022/23: 11
- Total 2021/22: 9

Emoluments for the Year: £90,000-£99,999

- Defined Benefit: 2
- Defined Contribution: –
- No Pension: -
- Total 2022/23: 2
- Total 2021/22: -

Emoluments for the Year: £110,000-£119,999

- Defined Benefit: 2
- Defined Contribution: –
- No Pension: -
- Total 2022/23: 2
- Total 2021/22: –

Total

• Total 2022/23: 39

• Total 2021/22: 30

5c Compensation schemes – exit packages

Exit Package Cost Band: < £9,999

2022/23

- Number of Compulsory Redundancies: 1
- Number of Other Departures Agreed: –
- Total Exit Packages During 2022/23: 1
- Number of Compulsory Redundancies: 1 2021/22
- Number of Other Departures Agreed: –
- Total Exit Packages During 2021/22: 1

Exit Package Cost Band: £10,000-£24,999 **2022/23**

- Number of Compulsory Redundancies: –
- Number of Other Departures Agreed: –
- Total Exit Packages During 2022/23: -
- Number of Compulsory Redundancies: 2021/22
- Number of Other Departures Agreed: –
- Total Exit Packages During 2021/22: –

Exit Package Cost Band: £25,000-£49,999 **2022/23**

- Number of Compulsory Redundancies: 3
- Number of Other Departures Agreed: –
- Total Exit Packages During 2022/23: 3
- Number of Compulsory Redundancies: 2021/22
- Number of Other Departures Agreed: –
- Total Exit Packages During 2021/22: –

Exit Package Cost Band: £50,000-£99,999 **2022/23**

- Number of Compulsory Redundancies: 1
- Number of Other Departures Agreed: –
- Total Exit Packages During 2022/23: 1
- Number of Compulsory Redundancies: 2021/22
- Number of Other Departures Agreed: –
- Total Exit Packages During 2021/22: -

Total number of exit packages by type 2022/23

- Number of Compulsory Redundancies: 5
- Number of Other Departures Agreed: -
- Total Exit Packages During 2022/23: 5
- Number of Compulsory Redundancies: 1 2021/22
- Number of Other Departures Agreed: –
- Total Exit Packages During 2021/22: 1

Total resource cost £000

2022/23

- Number of Compulsory Redundancies: 170
- Number of Other Departures Agreed: –
- Total Exit Packages During 2022/23: 170
- Number of Compulsory Redundancies: 8 2021/22
- Number of Other Departures Agreed: –
- Total Exit Packages During 2021/22: 8

6. Council members' expenses

It is part of Council members' duties to assess artistic work. The cost of their tickets for attendance at performance and events is met by the Arts Council. In 2022/23, the total cost of tickets purchased for this purpose was £1,002 (2021/22: £245). All our Council members are able to claim back their travel and subsistence costs. The total amount reimbursed for travel and subsistence in the year is shown in Note 8.

7. Pensions

We are a participating employer in the Arts Council Retirement Plan (1994) and the West Yorkshire Pension Fund (WYPF) and also contribute to a group personal pension arrangement.

All transactions generated as a result of the FRS102 report are charged initially to the Grant-in-Aid accounts. The costs are then recharged across to the Lottery accounts in the same ratio as other salary costs. This ensures that both Grant-in-Aid and Lottery are correctly charged with their proportion of the overall pension charges. However, the assets and liabilities of the West Yorkshire Pension Fund are shown only in the Grant-in-Aid accounts.

West Yorkshire Pension Fund

We are an admitted member of the West Yorkshire Pension Fund. This fund provides pensions to over 294,000 members in 451 mainly local government organisations. The actuaries of the fund are Aon Hewitt. In the year ending 31 March 2023, eight Arts Council staff participated in the scheme. The scheme is a defined benefit scheme and is accounted for in accordance with Charities SORP (FRS102).

The disclosures below relate to the funded liabilities within the West Yorkshire Pension Fund (the "Fund") which is part of the Local Government Pension Scheme (the "LGPS"). The funded nature of the LGPS requires Arts Council England and its employees to pay contributions into the Fund, calculated at a level intended to balance the pension's liabilities with investment assets.

Assumptions

The latest actuarial valuation of Arts Council England's liabilities took place as at 31 March 2023. Liabilities have been estimated by the independent qualified actuary on an actuarial basis using the roll-forward approach. The principal assumptions used by the actuary in updating the latest valuation of the Fund for FRS102 purposes were:

Principal financial assumptions

Discount rate

31 March 2023: 4.8%
31 March 2022: 2.8%
31 March 2021: 2.1%

CPI inflation

• 31 March 2023: 2.7%

• 31 March 2022: 3.1%

• 31 March 2021: 2.7%

Rate of increase to pensions in payment

• 31 March 2023: 2.7%

• 31 March 2022: 3.1%

• 31 March 2021: 2.7%

Rate of increase to deferred pensions

• 31 March 2023: 2.7%

• 31 March 2022: 3.1%

• 31 March 2021: 2.7%

Rate of general increase in salaries

• 31 March 2023: 3.95%

• 31 March 2022: 4.35%

• 31 March 2021: 3.95%

Asset allocation

Equities

Value at 31 March 2023 %: 81.3%

Value at 31 March 2022 %: 79.8%

Property

Value at 31 March 2023 %: 3.3%

Value at 31 March 2022 %: 4.0%

Government bonds

• Value at 31 March 2023 %: 6.0%

• Value at 31 March 2022 %: 7.4%

Corporate bonds

- Value at 31 March 2023 %: 4.3%
- Value at 31 March 2022 %: 4.8%

Cash

- Value at 31 March 2023 %: 2.9%
- Value at 31 March 2022 %: 2.9%

Other

- Value at 31 March 2023 %: 2.2%
- Value at 31 March 2022 %: 1.1%

Total

- Value at 31 March 2023 %: 100%
- Value at 31 March 2022 %: 100%

Reconciliation of funded status to balance sheet

Fair value of assets

- Value as at 31 March 2023 £millions: 48.741
- Value as at 31 March 2022 £millions: 48.453
- Value as at 31 March 2021 £millions: 45.364

Present value of funded liabilities

- Value as at 31 March 2023 £millions: 34.272
- Value as at 31 March 2022 £millions: 42.979
- Value as at 31 March 2021 £millions: 45.868

Unrecognised asset

- Value as at 31 March 2023 £millions: (14,469)
- Value as at 31 March 2022 £millions: (5.069)

Pension liability recognised on the balance sheet

- Value as at 31 March 2023 £millions: 0.000
- Value as at 31 March 2022 £millions: 0.405
- Value as at 31 March 2021 £millions: (0.504)

Amounts recognised in income statement

Operating Cost:

Current service cost

- Period Ending 31 March 2023 £millions: 0.155
- Period Ending 31 March 2022 £millions: 0.164

Past service cost

- Period Ending 31 March 2023 £millions: 0.000
- Period Ending 31 March 2022 £millions: 0.000

Financing Cost:

Interest on net defined benefit liability/(asset)

- Period Ending 31 March 2023 £millions: (0.176)
- Period Ending 31 March 2022 £millions: 0.009

Pension expense recognised in other comprehensive income

- Period Ending 31 March 2023 £millions: (0.021)
- Period Ending 31 March 2022 £millions: 0.173

Amounts recognised in other comprehensive income

Asset gains/(losses) arising during the period

- Period Ending 31 March 2023 £millions: (0.671)
- Period Ending 31 March 2022 £millions: 3.372

Liability gains/(losses) arising during the period

- Period Ending 31 March 2023 £millions: 8.754
- Period Ending 31 March 2022 £millions: 2.638

Adjustment in respect of paragraph 28.22 FRS102

- Period Ending 31 March 2023 £millions: (9.101)
- Period Ending 31 March 2022 £millions: (5.069)

Total amount recognised in other comprehensive income

- Period Ending 31 March 2023 £millions: (1.018)
- Period Ending 31 March 2022 £millions: 0.941

Changes to the present value of the defined benefit obligation during the accounting period

Opening defined benefit obligation

- Period Ending 31 March 2023 £millions: 42.979
- Period Ending 31 March 2022 £millions: 45.868

Current service cost

- Period Ending 31 March 2023 £millions: 0.155
- Period Ending 31 March 2022 £millions: 0.164

Past service cost

- Period Ending 31 March 2023 £millions: 0.000
- Period Ending 31 March 2022 £millions: 0.000

Interest expense on defined benefit obligation

- Period Ending 31 March 2023 £millions: 1.185
- Period Ending 31 March 2022 £millions: 0.949

Contributions by participants

- Period Ending 31 March 2023 £millions: 0.031
- Period Ending 31 March 2022 £millions: 0.030

Actuarial (gains)/losses on liabilities

- Period Ending 31 March 2023 £millions: (8.754)
- Period Ending 31 March 2022 £millions: (2.638)

Net benefits paid out

- Period Ending 31 March 2023 £millions: (1.324)
- Period Ending 31 March 2022 £millions: (1.394)

Closing defined benefit obligation

- Period Ending 31 March 2023 £millions: 34.272
- Period Ending 31 March 2022 £millions: 42.979

Changes to the fair value of assets during the accounting period

Opening fair value of assets

- Period Ending 31 March 2023 £millions: 48.453
- Period Ending 31 March 2022 £millions: 45.364

Interest income on assets

- Period Ending 31 March 2023 £millions: 1.361
- Period Ending 31 March 2022 £millions: 0.940

Remeasurement gains/(losses) on assets

- Period Ending 31 March 2023 £millions: 0.075
- Period Ending 31 March 2022 £millions: 3.372

Contributions by the employer

- Period Ending 31 March 2023 £millions: 0.145
- Period Ending 31 March 2022 £millions: 0.141

Contributions by participants

- Period Ending 31 March 2023 £millions: 0.031
- Period Ending 31 March 2022 £millions: 0.030

Net benefits paid out*

- Period Ending 31 March 2023 £millions: (1.324)
- Period Ending 31 March 2022 £millions: (1.394)

Net increase in assets from disposals/acquisitions

- Period Ending 31 March 2023 £millions: 0.000
- Period Ending 31 March 2022 £millions: 0.000

Closing fair value of assets

- Period Ending 31 March 2023 £millions: 48.741
- Period Ending 31 March 2022 £millions: 48.453
- * Consists of net benefits cash flow out of the fund in respect of the employer, including an approximate allowance for the expected cost of death in service lump sums.

Actual return on assets

Interest income of assets

- Period Ending 31 March 2023 £millions: 1.361
- Period Ending 31 March 2022 £millions: 0.940

Gain/(loss) on assets

- Period Ending 31 March 2023 £millions: (0.671)
- Period Ending 31 March 2022 £millions: 3.372

Total amount recognised in other comprehensive income

- Period Ending 31 March 2023 £millions: 0.690
- Period Ending 31 March 2022 £millions: 4.312

The 2022 valuation results included the transferred liabilities for 49 active members who transferred from the former Arts Boards in 2002. At the beginning of the year transfer payments were still outstanding from Surrey for their 11 transferred members. Discussions with Surrey Pension Fund regarding this payment are ongoing.

Amounts due to the West Yorkshire Pension Fund at 31 March 2023 were £16,013 (31 March 2022: £14,310).

Arts Council Retirement Plan (1994)

The scheme is a defined benefit scheme. Other employers contributing to the scheme are the Arts Council of Wales, Creative Scotland, the Crafts Council and Tŷ Cerdd – Music Centre Wales. Because it is a multiemployer scheme, we are unable to identify our share of the underlying assets and liabilities. Consequently, we have accounted for the scheme as if it were a defined contribution scheme, in accordance with Charities SORP (FRS102). The actuaries of the fund are Hymans Robertson.

The scheme is financed by payments made by Arts Council England and employees, together with those by the other employers and their employees, into a trustee-administered fund independent of Arts Council England's finances. These contributions are invested by leading fund management companies. The net market value of the scheme's assets at 31 March 2023 was £206.5 million (2022: £230.6 million).

An actuarial valuation of the pension fund takes place at least every three years. At the last valuation on 31 March 2022, the actuarial value of the assets using the projected unit method was sufficient to cover 93 per cent of the value accrued to members, a deficit of £18,300,000. On the advice of the actuary, with effect from 1 April 2023, we are paying employer's contributions of 18.8 per cent of pensionable salary for Arts Council England employees and 25.4 per cent of pensionable salary for employees who transferred to Arts Council England from Museums, Libraries and Archives.

The main long-term assumptions used for the actuarial valuation were as follows:

- Consumer prices inflation rate: Bank of England RPI curve, less 1.0% p.a. prior to February 2030 and less 0.1% p.a. from February 2030
- Long-term rate of pay increases: In line with CPI inflation
- Rate of pension increases: In line with CPI inflation
- Discount rate (past service): Bank of England gilt yield curve, plus 1.5% pa
- Discount rate (future service): Bank of England gilt yield curve, plus 2.5% pa

Arts Council England is a participating employer in the Arts Council Retirement Plan (1994) together with four other separate organisations. There is no legal separation of the Plan's assets or liabilities and as such there is a certain amount of inevitable cross subsidy between participating employers depending on the experience of their own members. Under the Plan's rules there is also no requirement or discretion to segregate the assets of the scheme in the event of the cessation of a participating employer. As such it is a "last man standing" arrangement and the remaining employers would become liable for meeting the pension obligations of other participating employers who cease participation.

Amounts due to the fund at 31 March 2023 were £482,928 (31 March 2022: £469,822).

The People's Pension

If employees do not wish to become members of either of the two Defined Benefit schemes mentioned above, Arts Council England gives people the option of paying into The People's Pension. This is a Stakeholder Defined Contribution Pension Scheme operated by B&CE and new employees who choose not to join the Arts Council Retirement Plan are automatically enrolled into this scheme instead, in line with the Government's workplace pension legislation. Amounts due to The People's Pension as at 31 March 2023 were £11,985 (2021:22 £12,825)

The Arts Council Retirement Plan and The People's Pension are both treated as defined contribution schemes for the purposes of the accounts. Payments to both schemes are charged to the Statement of Financial Activities as and when they fall due. Employer contributions into the Arts Council Retirement Plan during 2022/23 were £6,178,661 (including a

lump-sum deficit reduction payment of £1,915,000 (2021/22: £4,078,935). Employer contributions to The People's Pension were £105,348 (2021/22: £96,587).

Employer contributions made to the West Yorkshire Pension Fund during 2022/23 were £144,460 (2021:22 £141,342)

8. Net expenditure for the year

Total income of £476,205 (2021/22: £785,999) is stated after charging:

Auditors' remuneration

Total 2022/23 £000s: 78

Total 2021/22 £000s: 83

Operating leases

• Total 2022/23 £000s: 2,031

• Total 2021/22 £000s: 2,354

Council members' travel, subsistence and hospitality for the 15 serving members during the year

• Total 2022/23 £000s: 7

• Total 2021/22 £000s: 6

Insurance: trustees' and senior officers' indemnity

• Total 2022/23 £000s: 20

• Total 2021/22 £000s: 14

Depreciation

• Total 2022/23 £000s: 468

• Total 2021/22 £000s: 598

Impairment

- Total 2022/23 £000s: -
- Total 2021/22 £000s: -

No fees were paid to our auditors for non-audit services. audit fees are inclusive of VAT.

9. Legacy bequests

Arts Council England is the beneficiary of two legacies: the Compton Poetry Fund and the Thornton Fund. The Compton Poetry Fund bequest was made in 1964 and the Thornton Fund bequest was made in 1950. Both legacies consist of a mixture of stocks/shares and cash. The Compton Poetry Fund consists of £395,000 in shares and £61,000 cash, and the Thornton fund consists of £71,000 in shares and £69,000 cash. Both legacies were incorporated into Arts Council England's accounts during 2013/14. The values of the stocks and cash are disclosed on the balance sheet and the dividends received during the year disclosed within Note 2b (investment income).

During 2019/20, the Arts Council received a bequest from the Estate of Eileen McCann. The value of this is currently £118,000 and consists entirely of cash. There are three other legacies with a total value of £64,000.

Opening balance – 1 April 2022

• Compton Poetry Fund £000s: 430

• Thornton Fund £000s: 137

• Mccann Fund £000s: 117

• Other Legacies £000s: 64

• Total £000s: 748

Income received in-year

- Compton Poetry Fund £000s: 9
- Thornton Fund £000s: 4
- Mccann Fund £000s: 1
- Other Legacies £000s: -
- Total £000s: 14

Gains/(losses) on investments

- Compton Poetry Fund £000s: 17
- Thornton Fund £000s: (1)
- Mccann Fund £000s: –
- Other Legacies £000s: -
- Total £000s: 16

Expenditure

- Compton Poetry Fund £000s: -
- Thornton Fund £000s: -
- Mccann Fund £000s: –
- Other Legacies £000s: –
- Total £000s: -

Closing balance - 31 March 2023

- Compton Poetry Fund £000s: 456
- Thornton Fund £000s: 140
- Mccann Fund £000s: 118
- Other Legacies £000s: 64
- Total £000s: 778

Represented By:

Cash

- Compton Poetry Fund £000s: 61
- Thornton Fund £000s: 69
- Mccann Fund £000s: 118
- Other Legacies £000s: 64
- Total £000s: 312

Investments

Compton Poetry Fund £000s: 395

• Thornton Fund £000s: 71

Mccann Fund £000s: –

• Other Legacies £000s: -

• Total £000s: 466

Closing balance – 31 March 2023

Compton Poetry Fund £000s: 456

Thornton Fund £000s: 140

Mccann Fund £000s: 118

Other Legacies £000s: 64

• Total £000s: 778

10. Heritage assets and tangible fixed assets

Cost or valuation at 1 April 2022

• Leasehold Improvements £000s: 9,957

• Equipment, Fixtures and Fittings £000s: 4,630

Total Tangible Assets £000s: 14,587

• Heritage Assets: Works of Art 22/23 Restated £000s: 8,825

Total Fixed Assets £000s: 23,412

Additions

Leasehold Improvements £000s: 534

Equipment, Fixtures and Fittings £000s: 186

• Total Tangible Assets £000s: 720

Heritage Assets: Works of Art 22/23 Restated £000s: 233

Total Fixed Assets £000s: 953

Revaluations

- Leasehold Improvements £000s: -
- Equipment, Fixtures and Fittings £000s: -
- Total Tangible Assets £000s: -
- Heritage Assets: Works of Art 22/23 Restated £000s: –
- Total Fixed Assets £000s: -

Less: disposals

- Leasehold Improvements £000s: (1,676)
- Equipment, Fixtures and Fittings £000s: (2)
- Total Tangible Assets £000s: (1,678)
- Heritage Assets: Works of Art 22/23 Restated £000s: –
- Total Fixed Assets £000s: (1,678)

Cost or valuation at 31 March 2023

- Leasehold Improvements £000s: 8,815
- Equipment, Fixtures and Fittings £000s: 4,814
- Total Tangible Assets £000s: 13,629
- Heritage Assets: Works of Art 22/23 Restated £000s: 9,058
- Total Fixed Assets £000s: 22,687

Depreciation at 1 April 2022

- Leasehold Improvements £000s: 7,276
- Equipment, Fixtures and Fittings £000s: 4,284
- Total Tangible Assets £000s: 11,560
- Heritage Assets: Works of Art 22/23 Restated £000s: -
- Total Fixed Assets £000s: 11,560

Less depreciation on disposals

- Leasehold Improvements £000s: (1,676)
- Equipment, Fixtures and Fittings £000s: –
- Total Tangible Assets £000s: (1,676)
- Heritage Assets: Works of Art 22/23 Restated £000s: –
- Total Fixed Assets £000s: (1,676)

Impairment

- Leasehold Improvements £000s: –
- Equipment, Fixtures and Fittings £000s: –
- Total Tangible Assets £000s: –
- Heritage Assets: Works of Art 22/23 Restated £000s: –
- Total Fixed Assets £000s: –

Provided for 2022/23

- Leasehold Improvements £000s: 236
- Equipment, Fixtures and Fittings £000s: 233
- Total Tangible Assets £000s: 469
- Heritage Assets: Works of Art 22/23 Restated £000s: –
- Total Fixed Assets £000s: 469

Depreciation at 31 March 2023

- Leasehold Improvements £000s: 5,836
- Equipment, Fixtures and Fittings £000s: 4,517
- Total Tangible Assets £000s: 10,353
- Heritage Assets: Works of Art 22/23 Restated £000s: –
- Total Fixed Assets £000s: 10,353

Net book value at 31 March 2023

- Leasehold Improvements £000s: 2,979
- Equipment, Fixtures and Fittings £000s: 297
- Total Tangible Assets £000s: 3,276
- Heritage Assets: Works of Art 22/23 Restated £000s: 9,058
- Total Fixed Assets £000s: 12,334

Net book value at 31 March 2022

- Leasehold Improvements £000s: 2,680
- Equipment, Fixtures and Fittings £000s: 345
- Total Tangible Assets £000s: 3,025
- Heritage Assets: Works of Art 22/23 Restated £000s: 8,825
- Total Fixed Assets £000s: 11,850

Works of Art – Arts Council Collection

Unlike our other fixed assets there is no de minimis capitalisation threshold for Works of Art. All Works of Art are capitalised, even if they are valued at under £2,000.

The Works of Art Council Collection has been built up since 1946 and consists of 8,141 items on 31 March 2023. The purpose of the collection is to broaden the appreciation and public awareness of modern and contemporary British Art and to encourage good practice relating to painting, sculpture, photography, drawing, printmaking, mixed and new media, film and video. The Collection is based in London and at Longside in Yorkshire (located at the Yorkshire Sculpture Park). The Collection is managed on behalf of Arts Council England by the Southbank Centre.

Valuation

The Arts Council Collection is held on the historic cost basis.

Any works selected for exhibition or loan or for the Arts Council Collection's touring exhibitions are valued when they go out on loan as this provides the valuation for insurance requirements. A register of works is maintained by the Curator of the Arts Council Collection which is amended to reflect acquisitions and items removed from the register, such as pieces damaged beyond repair, throughout the year and records the year end valuation figure. The register supports the entries in the Arts Council's annual accounts and this is provided to the auditors for review.

Acquisition and disposal policy

The Arts Council Collection purchases innovative work by artists living in Britain with a focus on the work of younger and emerging artists. Acquisitions are made through the Acquisitions Committee comprising six individuals who are the Director, Arts Council Collection, Director of Visual Arts, Arts Council England, Director, Hayward Gallery, plus external advisers who are usually an artist, a writer and a curator. The committee is currently chaired by a member of the Arts Council's National Council. The external advisors to the committee are appointed for a fixed two-year tenure. Additionally, a representative from each of the Arts Council Collection's National Partner galleries sits for one year on a rotating basis. Artists may apply to have their work considered for acquisition. Otherwise works are acquired through the recommendations of the committee members. To be eligible, artists must live in Britain (or their work must demonstrate a relevance to British contemporary art practice), cannot be students, and have to be able to demonstrate their commitment over several years by providing information about the exhibitions of their work that have taken place and are planned. The acquisitions are funded from an allocation within the Arts Council England budget.

Any offers of gifts to the Arts Council Collection are brought to the attention of the Acquisitions Committee which decides on their suitability. The procedure for the loss or destruction of works of art is implemented if an item is irretrievably lost or damaged beyond repair. This requires the Director of the Arts Council Collection to report details to the Director of the Hayward Gallery (in cases of vandalism or theft), and the Director, Visual Arts, of Arts Council England who then seeks approval from the Arts Council England National Council to write off the item. The write off in accounting records is implemented by the Director of Finance of Arts Council England

who takes into account any insurance claims. Funds claimed in this way are paid into the Arts Council Collection acquisition allocation and earmarked to replace the lost items depending on the advice of the current purchasers. If it is not possible to replace a work because the artist is deceased, there are no suitable replacements or equivalent works have become too expensive, the funds are transferred into the acquisition fund.

Preservation

The condition of the works is checked on receipt, before going out on loan and on return from loan. Master condition files are maintained and kept at Winchester House and Longside (for sculpture) and copies of the latest version are made when loans go out. Normally, required restoration is carried out by fully accredited conservators, either at their studios or at Longside or Winchester House. Any unfitting of frames or restoration carried out away from Winchester House or Longside must be authorised by the Director of the Arts Council Collection or a Collection Curator. Artists are consulted and involved in restoration when possible and practical. Each year a number of works on paper, photographs, paintings and sculpture are conserved as a matter of course. All conservation is reported annually to the Arts Council England National Council in the form of the Collection's annual report on activities.

Collection management

The Director of the Arts Council Collection reports to the Director of the Hayward Gallery on day-to-day matters and is responsible to the Director, Visual Arts, at Arts Council England on policy. Arts Council Collection staff salaries are paid by the Southbank Centre from the management grant from Arts Council England to the Southbank Centre. A ring-fenced fund within the Southbank Centre and Arts Council England covers the operational costs of the Arts Council Collection's activities.

Access

The Arts Council Collection was established in 1946 by CEMA (the Council for the Encouragement of Music and the Arts). Formed around a small group of paintings, it began with the goal of establishing a national collection for the UK. Today it is the most widely circulated national loan collection of modern and contemporary British art in the world.

The Arts Council Collection continues to build and preserve the British public's art collection for its use and enjoyment. Access to the national collection is achieved through working in collaboration on its broad range of work that includes an extensive lending programme of artwork across the UK and abroad, Arts Council Collection exhibitions, learning and engagement, and research and scholarship. Work is loaned to museums and galleries, and public institutions such as universities, libraries, hospitals and schools. Marketing and communication increases visibility and accessibility through the Collection's website and social media such as Twitter, Instagram and Facebook.

Partnerships

The National Partners Programme, launched in 2016, is a three-year programme which allows three galleries in England to curate exhibitions drawn directly from the Arts Council Collection. Some of these exhibitions will be organised between the partners to encourage collaborative working and sharing of resources. The National Partners Programme is supported by outreach and digital activities with the specific aims of engaging children and young people, Black and minority ethnic people, people from lower socio-economic backgrounds and the over-75s. The four regional partners for 2016-19 were Birmingham

Museums Trust, The Towner Eastbourne, Walker Art Gallery Liverpool, and existing partner Yorkshire Sculpture Park. The partners for 2019-22 are Firstsite Colchester, Newlyn Art Gallery, Penzance and Sunderland Culture.

The Arts Council Collection collaborates with University of the Arts London's Decolonising the Art Institute in understanding legacies embedded in collections through: collection languages, narratives, acquisition histories and questions of care; the collections curatorial research programme; and the proposed AHRC-funded project, Transforming Collections: Re-Imaging Art, Nation and Heritage.

The Arts Council Works of Art Collection heritage assets are reported at valuation in the table [list] below:

Cost or valuation at 1 April

- 2022/23 £000s: 8,825
- 2021/22 Restated £000s: 8,525
- 2020/21 Restated £000s: 8,179
- 2019/20 Restated £000s: 7,941
- 2018/19 Restated £000s: 7,668

Additions

- 2022/23 £000s: 233
- 2021/22 Restated £000s: 300
- 2020/21 Restated £000s: 346
- 2019/20 Restated £000s: 238
- 2018/19 Restated £000s: 301

Donations

- 2022/23 £000s: -
- 2021/22 Restated £000s: –
- 2020/21 Restated £000s: -
- 2019/20 Restated £000s: –
- 2018/19 Restated £000s: -

Revaluations

- 2022/23 £000s: -
- 2021/22 Restated £000s: –
- 2020/21 Restated £000s: –
- 2019/20 Restated £000s: –
- 2018/19 Restated £000s: –

Less: impairment

- 2022/23 £000s: -
- 2021/22 Restated £000s: –
- 2020/21 Restated £000s: –
- 2019/20 Restated £000s: –
- 2018/19 Restated £000s: –

Less: disposal

- 2022/23 £000s: -
- 2021/22 Restated £000s: –
- 2020/21 Restated £000s: –
- 2019/20 Restated £000s: –
- 2018/19 Restated £000s: (28)

Cost or valuation at 31 March

- 2022/23 £000s: 9,058
- 2021/22 Restated £000s: 8,825
- 2020/21 Restated £000s: 8,525
- 2019/20 Restated £000s: 8,179
- 2018/19 Restated £000s: 7,941

11. costs apportioned to Arts Council England Lottery distribution accounts

Directions issued by the Secretary of State require that costs incurred which relate to both Grant-in-Aid and Lottery activities should be apportioned between the two in accordance with good accounting practice. We have recharged both pay and non-pay expenditure between Grant-in-Aid and Lottery using staff time as a basis for calculating the apportionment. As at 31st March 2023, £5,195,200 was owed by Lottery to Grant-in-Aid (2021/22: £7,329,267).

12. Debtors

Trade debtors

31 March 2023 £000s: 1,631

• 31 March 2022 £000s: 115

DCMS debtors

• 31 March 2023 £000s: 118,582

• 31 March 2022 £000s: 102,653

Other debtors

• 31 March 2023 £000s: 133

• 31 March 2022 £000s: 586

Prepayments and accrued income

• 31 March 2023 £000s: 891

• 31 March 2022 £000s: 1,034

Total

• 31 March 2023 £000s: 121,237

• 31 March 2022 £000s: 104,388

13. Grants paid in advance

The Arts Council permits organisations to draw down cash from a future year's funding agreement to cover short-term cash flow requirements. No payments in advance were made during 2022/23 (2021/22: £0).

14. Grant offers – future years

The Arts Council has entered into four-year funding agreements with 829 National Portfolio Organisations commencing in 2023/24. Commitments are recognised for each year, with the funding agreements making clear that continued funding is dependent on Grant-in-Aid being available to Arts Council England in those future years and that the organisation continues to deliver its agreed programme of activity as set out in the funding agreement. Forward funding at 31 March 2023 mainly represents allocations for National Portfolio Organisations and Music Education Hubs and the figures disclosed are the cash value; they have not been discounted to present value.

Forward Funding:

2022/23

• 31 March 2023 £000s: -

• 31 March 2022 £000s: 431,499

2023/24

• 31 March 2023 £000s: 394,031

• 31 March 2022 £000s: -

2024/25

- 31 March 2023 £000s: 353,735
- 31 March 2022 £000s: -

2025/26

- 31 March 2023 £000s: 343,732
- 31 March 2022 £000s: -

Total

- 31 March 2023 £000s: 1,091,498
- 31 March 2022 £000s: 431,499

15 Creditors: amounts falling due within one year

Forward Funding:

Trade creditors

- 31 March 2023 £000s: 2,656
- 31 March 2022 £000s: 3,264

Other creditors including taxes and social security

- 31 March 2023 £000s: 200
- 31 March 2022 £000s: 236

Accruals

- 31 March 2023 £000s: 1,570
- 31 March 2022 £000s: 1,901

Deferred income

- 31 March 2023 £000s: 1,172
- 31 March 2022 £000s: 1,020

Total

- 31 March 2023 £000s: 5,598
- 31 March 2022 £000s: 6,421

16. Provisions for liabilities and charges

At 31 March 2022

- Dilapidations £000s: 1,155
- Tax £000s: 7
- Total £000s: -
- Total £000s: 1,162

Arising during the year

- Dilapidations £000s: 69
- Tax £000s: -
- Total £000s: 1,151
- Total £000s: 1,220

Used during the year

- Dilapidations £000s: (192)
- Tax £000s: (4)
- Total £000s: -
- Total £000s: (196)

Reversed unused

- Dilapidations £000s: -
- Tax £000s: -
- Total £000s: -
- Total £000s: -

At 31 March 2023

Dilapidations £000s: 1,032

• Tax £000s: 3

Total £000s: 1,151Total £000s: 2,186

Expected timing of cash flows

Provisions due within one year

• Dilapidations £000s: 308

• Tax £000s: 3

• Total £000s: -

Total £000s: 311

Provisions due in more than one year

Dilapidations £000s: 724

• Tax £000s: -

Total £000s: 1,151Total £000s: 1,875

Description of provisions

a) Dilapidations

Provision for dilapidations for leased premises (to cover the costs of any necessary reinstatement and repairs to the property at the termination of the lease).

b) Tax

Provision for payroll taxes owed to HMRC for any expenses and benefits paid to employees where tax has not been deducted at source.

c) Pensions deficit

Provision for deficit payments owed to the Art's Council Retirement Plan defined benefit pension scheme to cover liabilities arising from past service cost.

17. Reconciliation of movement in funds

Endowment funds

At 31 March 2022 £000s: 747

• Income £000s: 15

• Expenditure £000s: -

Gains and Losses £000s: 16

• Transfers £000s: -

At 31 March 2023 £000s: 778

Restricted funds

At 31 March 2022 £000s: 1,012

• Income £000s: 161,810

• Expenditure £000s: (162,108)

Gains and Losses £000s: –

• Transfers £000s: -

At 31 March 2023 £000s: 714

Unrestricted income funds

At 31 March 2022 £000s: 852

• Income £000s: 398,990

• Expenditure £000s: (398,731)

• Gains and Losses £000s: (166)

• Transfers £000s: 2

At 31 March 2023 £000s: 947

Capital Funds

Designated funds

- At 31 March 2022 £000s: 8,825
- Income £000s: 233
- Expenditure £000s: -
- Gains and Losses £000s: –
- Transfers £000s: –
- At 31 March 2023 £000s: 9,058

Donated asset reserve

- At 31 March 2022 £000s: –
- Income £000s: -
- Expenditure £000s: -
- Gains and Losses £000s: –
- Transfers £000s: –
- At 31 March 2023 £000s: –

Capital reserve

- At 31 March 2022 £000s: 3,026
- Income £000s: 720
- Expenditure £000s: (468)
- Gains and Losses £000s: -
- Transfers £000s: (2)
- At 31 March 2023 £000s:

Pension reserve

- At 31 March 2022 £000s: 405
- Income £000s: -
- Expenditure £000s: -
- Gains and Losses £000s: (405)
- Transfers £000s: -
- At 31 March 2023 £000s: –

Total

At 31 March 2022 £000s: 14,867

• Income £000s: 561,768

• Expenditure £000s: (561,307)

Gains and Losses £000s: (555)

• Transfers £000s: -

At 31 March 2023 £000s: 14,773

Description of funds

Endowment funds

Arts Council England is the beneficiary of various legacies including the Compton Poetry Fund, the McCann Fund, and the Thornton Fund.

Restricted funds

The Arts Council receives specific ring-fenced Grant-in-Aid as well as grants, sponsorship and donations from various other sources for specific activities. Any such income and associated expenditure is identified separately.

Unrestricted income funds

Grant-in-Aid is received from the Department for Culture, Media and Sport (DCMS). This is the Arts Council's main source of income and is supplemented by other income. This fund is applied to grants expenditure and the running costs of the Arts Council. Use of these funds in subsequent years is restricted by the Government's budgetary controls.

Capital funds

a) Designated funds

This fund relates to capital expenditure on works of art allocated from the unrestricted fund.

b) Revaluation reserve

This fund shows the difference between the original purchase cost (which is shown within Designated Funds above) and the current market value of the Arts Council Collection.

c) Donated asset reserve

This fund relates mainly to donations received by the Arts Council for obtaining Works of Art for our Collection.

d) Capital reserve

The capital reserve represents the balance of tangible assets.

e) Pension reserve

The pension reserve reflects the movements in the West Yorkshire Pension Fund defined benefit scheme.

18. Cash flow reconciliation

Reconciliation of net income to net cash inflow from operating activities

Net income/(expenditure)

• 2022/23 £000s: 477

• 2021/22 £000s: 8,841

Interest receivable

• 2022/23 £000s: (3)

• 2021/22 £000s: -

(Profit)/Loss on disposal of Fixed Assets

• 2022/23 £000s: 2

• 2021/22 £000s: -

Dividends received

• 2022/23 £000s: (12)

• 2021/22 £000s: (11)

Depreciation and impairment charges

• 2022/23 £000s: 468

• 2021/22 £000s: 598

(Gains)/losses on investments

• 2022/23 £000s: (15)

• 2021/22 £000s: (53)

Decrease/(increase) in debtors and prepayments

• 2022/23 £000s: (14,715)

• 2021/22 £000s: 169,766

Decrease/(Increase) in grants paid in advance

• 2022/23 £000s: -

• 2021/22 £000s: 1,128

Increase/(decrease) in grants outstanding

• 2022/23 £000s: (5,517)

• 2021/22 £000s: (289,405)

(Decrease)/Increase in creditors

• 2022/23 £000s: (822)

• 2021/22 £000s: (365)

(Decrease)/Increase in provisions

• 2022/23 £000s: 1,024

• 2021/22 £000s: 95

(Decrease)/Increase in defined benefit liability

• 2022/23 £000s: (167)

• 2021/22 £000s: 32

Net cash provided by/(used in) operating activities

• 2022/23 £000s: (19,280)

• 2021/22 £000s: (109,374)

19. Reconciliation of net cash flow to movement in cash

(Decrease)/increase in cash and cash equivalents in the year

• 2022/23 £000s: (20,233)

• 2021/22 £000s: (109,890)

Cash at 1 April 2022

• 2022/23 £000s: 78,345

• 2021/22 £000s: 188,236

Cash at 31 March 2023

• 2022/23 £000s: 58,112

• 2021/22 £000s: 78,346

20. Analysis of net cash

Cash at bank

• 1 April 2022 £000s: 78,345

• Cash Flow £000s: (20,233)

• 31 March 2023 £000s: 58,112

21. Leases

At 31 March 2023, the Arts Council had annual commitments under non-cancellable operating leases as set out below.

Land and Buildings

Operating Leases Which Expire: within one year

• 31 March 2023 £000s: 1,511

• 31 March 2022 £000s: 1,810

Operating Leases Which Expire: within two and five years inclusive

• 31 March 2023 £000s: 2,537

• 31 March 2022 £000s: 3,345

Operating Leases Which Expire: over five years

• 31 March 2023 £000s: -

• 31 March 2022 £000s: 326

Total

• 31 March 2023 £000s: 4,048

• 31 March 2022 £000s: 5,481

The leases relate primarily to the nine offices that are occupied by Arts Council England.

22. Southbank centre lease

The Arts Council owns the freeholds of the National Film Theatre, the Museum of the Moving Image, the Hayward Gallery, the Queen Elizabeth Hall, the Purcell Room and the Royal Festival Hall, which are leased to the Southbank Centre. Since the lease is long term and we derive no income from the freeholding, the value of the asset is immaterial and has therefore not been included in these accounts.

23. Royal National Theatre lease

The Arts Council owns the freehold of the Royal National Theatre, which is leased to and occupied by the Royal National Theatre Board Limited. Since the lease is long term and we derive no income from the freeholding, the value of the asset is immaterial and has therefore not been included in these accounts.

24. Capital commitments

As at 31 March 2023, the total value of capital commitments was £nil (2021/22: £nil).

25. Losses and special payments

Losses can be cash losses, losses arising from theft, or fruitless payments. Special payments are payments which would not normally be made in the course of business. Examples of such payments are lease exit payments, compensation payments or ex-gratia payments. No losses were incurred and no special payments were made during 2022/23.

Total value of losses and special payments

2022/23 £000s: –
2021/22 £000s: 3

Total number of losses and special payments

2022/23 £000s: –
2021/22 £000s: 2

26. Financial instruments

FRS102 has a concept of basic financial instruments (such as cash, trade debtors, trade creditors) and other financial instruments (such as interest rate swaps and forward foreign currency contracts). All Arts Council England's financial instruments are categorised as basic. As the cash requirements of the Arts Council are met largely through Grant-in-Aid received from the Department for Culture, Media and Sport (99.51 per cent) (2021/22: 99.75 per cent), financial instruments play a more limited role in creating risk than would apply to a nonpublic sector body of a similar size. The majority of financial instruments relate to contracts to buy non-financial items in line with the Arts Council's expected purchase and usages requirements, or the issue of grants (96.64 per cent) (2021/22: 97.72 per cent). This means the Arts Council is exposed to little credit, liquidity or market risk.

Arts Council England is the beneficiary of several legacies including the Compton Poetry Fund, the Thornton Fund, and the McCann Fund. The total value of all legacies is £778,000 and is held in a mixture of cash and stock market investments. Details of all legacies are disclosed in Note 9.

26a. Liquidity risk

The Arts Council signed a new management agreement with the Department for Culture, Media and Sport (DCMS) in 2018.

In the past 12 months, 0.49% of funding was received from sources other than DCMS and 0.00% was generated from cash balances. This means that 99.51% of funding is sourced through cash drawn down and agreed monthly with the DCMS, based on the predicted need for the month ahead.

26b. Interest rate risk

As an Arms-Length Body of the Department for Culture, Media and Sport, our bank accounts are with the Government Banking Service, which is operated by RBS NatWest. This means that surplus daily cash balances are offset against overall Government debt by HM Treasury, thereby reducing the amount of interest which is paid by the Government. However, this means that no credit interest is received by Arts Council England.

26c. Foreign currency risk

Our exposure to foreign currency risk is not significant as less than 1 per cent of transactions by value are processed in currencies other than sterling.

26d. Financial assets by category

DCMS debtor

31 March 2023 £000s: 118,582
31 March 2022 £000s: 102,653

Trade debtors

• 31 March 2023 £000s: 1,631

• 31 March 2022 £000s: 115

Other debtors

• 31 March 2023 £000s: 133

• 31 March 2022 £000s: 586

Accrued income

• 31 March 2023 £000s: 891

• 31 March 2022 £000s: 1,034

Due from Arts Council Lottery accounts

• 31 March 2023 £000s: 5,195

• 31 March 2022 £000s: 7,329

Cash at bank and in hand

31 March 2023 £000s: 58,112

• 31 March 2022 £000s: 78,345

Total

31 March 2023 £000s: 184,544

• 31 March 2022 £000s: 190,062

In our view the book value of the assets is the same as the fair value.

26e. Financial liabilities by category

Grants outstanding

• 31 March 2023 £000s: 175,099

• 31 March 2022 £000s: 180,615

Trade creditors

• 31 March 2023 £000s: 2,656

• 31 March 2022 £000s: 3,264

Other creditors including taxes and social security

• 31 March 2023 £000s: 200

• 31 March 2022 £000s: 236

Accruals

• 31 March 2023 £000s: 1,570

• 31 March 2022 £000s: 1,901

Deferred income

• 31 March 2023 £000s: 1,172

• 31 March 2022 £000s: 1,020

Total

• 31 March 2023 £000s: 180,697

• 31 March 2022 £000s: 187,036

27. Related parties

27a. Council members

We maintain publicly available registers in which council members declare their interests, including any direct interests, in grant applications made to, and commercial relationships with, the Arts Council. The declared interests in grant recipients along with amounts awarded for the year ended 31 March 2023 are detailed below.

Council Member: Sir Nicholas Serota CH

- Grants for the Year Ended 31 March 2023 £000s: 644
- Balance Unpaid as at 31 March 2023 £000s: 289
- Payments Received as at 31 March 2023 £000s: -
- Organisation: Britten Sinfonia
- Relationship Type: Family Member is Board Member

Council Member: Abigail Pogson

- Grants for the Year Ended 31 March 2023 £000s: 3,841
- Balance Unpaid as at 31 March 2023 £000s: 250
- Payments Received as at 31 March 2023 £000s: –
- Organisation: North Music Trust
- Relationship Type: Managing Director

Council Member: Andrew Miller MBE

- Grants for the Year Ended 31 March 2023 £000s: 60
- Balance Unpaid as at 31 March 2023 £000s: 69
- Payments Received as at 31 March 2023 £000s: –
- Organisation: Arts Council of Wales
- Relationship Type: Board Member and UK Arts Access Champion (Consultant)
- Grants for the Year Ended 31 March 2023 £000s: 12
- Balance Unpaid as at 31 March 2023 £000s: –
- Payments Received as at 31 March 2023 £000s: 3
- Organisation: British Film Institute
- Relationship Type: Chair, Disability Screen Advisory Group (Consultant)
- Grants for the Year Ended 31 March 2023 £000s: 1
- Balance Unpaid as at 31 March 2023 £000s: 6
- Payments Received as at 31 March 2023 £000s: –
- Organisation: Cabinet Office
- Relationship Type: Appointed UK Disability Champion, Arts and Culture

- Grants for the Year Ended 31 March 2023 £000s: 1,615
- Balance Unpaid as at 31 March 2023 £000s: 42
- Payments Received as at 31 March 2023 £000s: –
- Organisation: Coventry City of Culture Trust
- Relationship Type: Advisor/Consultant
- Grants for the Year Ended 31 March 2023 £000s: –
- Balance Unpaid as at 31 March 2023 £000s: –
- Payments Received as at 31 March 2023 £000s: 125
- Organisation: Department for Work and Pensions
- Relationship Type: Appointed UK Disability Champion Arts and Culture
- Grants for the Year Ended 31 March 2023 £000s: 194
- Balance Unpaid as at 31 March 2023 £000s: –
- Payments Received as at 31 March 2023 £000s: –
- Organisation: Foundation for Community Dance t/a People Dancing
- Relationship Type: Advisor/Consultant
- Grants for the Year Ended 31 March 2023 £000s: 575
- Balance Unpaid as at 31 March 2023 £000s: –
- Payments Received as at 31 March 2023 £000s: -
- Organisation: Graeae Theatre Company Ltd
- Relationship Type: Advisor/Consultant
- Grants for the Year Ended 31 March 2023 £000s: 124
- Balance Unpaid as at 31 March 2023 £000s: 90
- Payments Received as at 31 March 2023 £000s: –
- Organisation: Local Government Association (LGA)
- Relationship Type: Advisor/Consultant

- Grants for the Year Ended 31 March 2023 £000s: 1,380
- Balance Unpaid as at 31 March 2023 £000s: 230
- Payments Received as at 31 March 2023 £000s: -
- Organisation: Nottingham Playhouse Trust Limited
- Relationship Type: Family Member is Employee
- Grants for the Year Ended 31 March 2023 £000s: 15,260
- Balance Unpaid as at 31 March 2023 £000s: –
- Payments Received as at 31 March 2023 £000s: –
- Organisation: Royal Shakespeare Company
- Relationship Type: Trustee and Governor
- Grants for the Year Ended 31 March 2023 £000s: 294
- Balance Unpaid as at 31 March 2023 £000s: –
- Payments Received as at 31 March 2023 £000s: –
- Organisation: Shape Arts
- Relationship Type: Advisor/Consultant
- Grants for the Year Ended 31 March 2023 £000s: 102
- Balance Unpaid as at 31 March 2023 £000s: –
- Payments Received as at 31 March 2023 £000s: –
- Organisation: Tete a Tete
- Relationship Type: Advisor/Consultant
- Grants for the Year Ended 31 March 2023 £000s: 868
- Balance Unpaid as at 31 March 2023 £000s: –
- Payments Received as at 31 March 2023 £000s: –
- Organisation: The Artangel Trust
- Relationship Type: Advisor/Consultant
- Grants for the Year Ended 31 March 2023 £000s: 949
- Balance Unpaid as at 31 March 2023 £000s: 132
- Payments Received as at 31 March 2023 £000s: -
- Organisation: The Audience Agency
- Relationship Type: Advisor/Consultant

- Grants for the Year Ended 31 March 2023 £000s: 159
- Balance Unpaid as at 31 March 2023 £000s: 9
- Payments Received as at 31 March 2023 £000s: –
- Organisation: The Space
- Relationship Type: Board Member and Advisor/Consultant
- Grants for the Year Ended 31 March 2023 £000s: 1,341
- Balance Unpaid as at 31 March 2023 £000s: 113
- Payments Received as at 31 March 2023 £000s: –
- Organisation: University of Oxford
- Relationship Type: Advisor/Consultant
- Grants for the Year Ended 31 March 2023 £000s: 268
- Balance Unpaid as at 31 March 2023 £000s: 99
- Payments Received as at 31 March 2023 £000s: –
- Organisation: Unlimited
- Relationship Type: Advisor/Consultant

Council Member: David Bryan CBE

- Grants for the Year Ended 31 March 2023 £000s: 707
- Balance Unpaid as at 31 March 2023 £000s: –
- Payments Received as at 31 March 2023 £000s: –
- Organisation: Battersea Arts Centre
- Relationship Type: Chair of organisation
- Grants for the Year Ended 31 March 2023 £000s: 1,069
- Balance Unpaid as at 31 March 2023 £000s: 850
- Payments Received as at 31 March 2023 £000s: –
- Organisation: Creative Lives Charity Limited
- Relationship Type: Chair of organisation

- Grants for the Year Ended 31 March 2023 £000s: 484
- Balance Unpaid as at 31 March 2023 £000s: –
- Payments Received as at 31 March 2023 £000s: –
- Organisation: Ovalhouse Theatre Ltd
- Relationship Type: Chair of organisation

Council Member: Elisabeth Murdoch CBE

- Grants for the Year Ended 31 March 2023 £000s: 217
- Balance Unpaid as at 31 March 2023 £000s: 2
- Payments Received as at 31 March 2023 £000s: –
- Organisation: a-n The Artists Information Company
- Relationship Type: Freelands Foundation Organisation, of which Elisabeth is Founder and Chair
- Grants for the Year Ended 31 March 2023 £000s: 413
- Balance Unpaid as at 31 March 2023 £000s: 25
- Payments Received as at 31 March 2023 £000s: –
- Organisation: Artcore
- Relationship Type: Freelands Foundation Organisation
- Grants for the Year Ended 31 March 2023 £000s: 60
- Balance Unpaid as at 31 March 2023 £000s: 69
- Payments Received as at 31 March 2023 £000s: –
- Organisation: Arts Council of Wales
- Relationship Type: Freelands Foundation Organisation
- Grants for the Year Ended 31 March 2023 £000s: 3,038
- Balance Unpaid as at 31 March 2023 £000s: 253
- Payments Received as at 31 March 2023 £000s: –
- Organisation: Baltic Flour Mills Visual Arts Trust
- Relationship Type: Freelands Foundation Organisation

- Grants for the Year Ended 31 March 2023 £000s: 1
- Balance Unpaid as at 31 March 2023 £000s: –
- Payments Received as at 31 March 2023 £000s: –
- Organisation: Bath Spa University
- Relationship Type: Freelands Foundation Organisation
- Grants for the Year Ended 31 March 2023 £000s: 150
- Balance Unpaid as at 31 March 2023 £000s: 150
- Payments Received as at 31 March 2023 £000s: –
- Organisation: Bernie Grant Centre Partnership
- Relationship Type: Freelands Foundation Organisation
- Grants for the Year Ended 31 March 2023 £000s: 937
- Balance Unpaid as at 31 March 2023 £000s: –
- Payments Received as at 31 March 2023 £000s: –
- Organisation: Camden Arts Centre
- Relationship Type: Freelands Foundation Organisation
- Grants for the Year Ended 31 March 2023 £000s: 81
- Balance Unpaid as at 31 March 2023 £000s: –
- Payments Received as at 31 March 2023 £000s: -
- Organisation: Counterpoints Arts
- Relationship Type: Freelands Foundation Organisation
- Grants for the Year Ended 31 March 2023 £000s: 153
- Balance Unpaid as at 31 March 2023 £000s: –
- Payments Received as at 31 March 2023 £000s: –
- Organisation: Create London
- Relationship Type: Freelands Foundation Organisation
- Grants for the Year Ended 31 March 2023 £000s: 114
- Balance Unpaid as at 31 March 2023 £000s: -
- Payments Received as at 31 March 2023 £000s: –
- Organisation: Cubitt Artists Ltd
- Relationship Type: Freelands Foundation Organisation

- Grants for the Year Ended 31 March 2023 £000s: 814
- Balance Unpaid as at 31 March 2023 £000s: 300
- Payments Received as at 31 March 2023 £000s: –
- Organisation: Donmar Warehouse Projects Ltd
- Relationship Type: Board Member
- Grants for the Year Ended 31 March 2023 £000s: 2,354
- Balance Unpaid as at 31 March 2023 £000s: 196
- Payments Received as at 31 March 2023 £000s: 69
- Organisation: English Stage Company Limited
- Relationship Type: Freelands Foundation Organisation
- Grants for the Year Ended 31 March 2023 £000s: 1,526
- Balance Unpaid as at 31 March 2023 £000s: 697
- Payments Received as at 31 March 2023 £000s: –
- Organisation: Firstsite Ltd
- Relationship Type: Freelands Foundation Organisation
- Grants for the Year Ended 31 March 2023 £000s: 190
- Balance Unpaid as at 31 March 2023 £000s: –
- Payments Received as at 31 March 2023 £000s: -
- Organisation: Focal Point Gallery
- Relationship Type: Freelands Foundation Organisation
- Grants for the Year Ended 31 March 2023 £000s: 102
- Balance Unpaid as at 31 March 2023 £000s: –
- Payments Received as at 31 March 2023 £000s: –
- Organisation: Hastings Contemporary
- Relationship Type: Freelands Foundation Organisation
- Grants for the Year Ended 31 March 2023 £000s: 62
- Balance Unpaid as at 31 March 2023 £000s: 6
- Payments Received as at 31 March 2023 £000s: -
- Organisation: Hastings Museum and Art Gallery
- Relationship Type: Freelands Foundation Organisation

- Grants for the Year Ended 31 March 2023 £000s: 1,030
- Balance Unpaid as at 31 March 2023 £000s: 1
- Payments Received as at 31 March 2023 £000s: –
- Organisation: Ikon Gallery
- Relationship Type: Freelands Foundation Organisation
- Grants for the Year Ended 31 March 2023 £000s: 233
- Balance Unpaid as at 31 March 2023 £000s: -
- Payments Received as at 31 March 2023 £000s: –
- Organisation: Institute of International Visual Arts
- Relationship Type: Freelands Foundation Organisation
- Grants for the Year Ended 31 March 2023 £000s: 613
- Balance Unpaid as at 31 March 2023 £000s: –
- Payments Received as at 31 March 2023 £000s: –
- Organisation: John Hansard Gallery
- Relationship Type: Freelands Foundation Organisation
- Grants for the Year Ended 31 March 2023 £000s: 296
- Balance Unpaid as at 31 March 2023 £000s: –
- Payments Received as at 31 March 2023 £000s: –
- Organisation: Kettle's Yard
- Relationship Type: Freelands Foundation Organisation
- Grants for the Year Ended 31 March 2023 £000s: 1,619
- Balance Unpaid as at 31 March 2023 £000s: 1,571
- Payments Received as at 31 March 2023 £000s: –
- Organisation: Leeds Museums and Galleries
- Relationship Type: Freelands Foundation Organisation
- Grants for the Year Ended 31 March 2023 £000s: 10
- Balance Unpaid as at 31 March 2023 £000s: –
- Payments Received as at 31 March 2023 £000s: 3
- Organisation: Manchester Metropolitan University
- Relationship Type: Freelands Foundation Organisation

- Grants for the Year Ended 31 March 2023 £000s: 390
- Balance Unpaid as at 31 March 2023 £000s: –
- Payments Received as at 31 March 2023 £000s: –
- Organisation: MK Gallery
- Relationship Type: Freelands Foundation Organisation
- Grants for the Year Ended 31 March 2023 £000s: 909
- Balance Unpaid as at 31 March 2023 £000s: –
- Payments Received as at 31 March 2023 £000s: –
- Organisation: Modern Art Oxford
- Relationship Type: Freelands Foundation Organisation
- Grants for the Year Ended 31 March 2023 £000s: 16
- Balance Unpaid as at 31 March 2023 £000s: 1
- Payments Received as at 31 March 2023 £000s: –
- Organisation: National Art Collections Fund
- Relationship Type: Freelands Foundation Organisation
- Grants for the Year Ended 31 March 2023 £000s: –
- Balance Unpaid as at 31 March 2023 £000s: 46
- Payments Received as at 31 March 2023 £000s: –
- Organisation: Nesta Arts and Culture LLP
- Relationship Type: Freelands Foundation Organisation
- Grants for the Year Ended 31 March 2023 £000s: 869
- Balance Unpaid as at 31 March 2023 £000s: –
- Payments Received as at 31 March 2023 £000s: –
- Organisation: New Art Exchange Ltd
- Relationship Type: Freelands Foundation Organisation
- Grants for the Year Ended 31 March 2023 £000s: 1,024
- Balance Unpaid as at 31 March 2023 £000s: –
- Payments Received as at 31 March 2023 £000s: -
- Organisation: Nottingham Contemporary
- Relationship Type: Freelands Foundation Organisation

- Grants for the Year Ended 31 March 2023 £000s: 111
- Balance Unpaid as at 31 March 2023 £000s: 93
- Payments Received as at 31 March 2023 £000s: –
- Organisation: Nottingham Trent University
- Relationship Type: Freelands Foundation Organisation
- Grants for the Year Ended 31 March 2023 £000s: 92
- Balance Unpaid as at 31 March 2023 £000s: –
- Payments Received as at 31 March 2023 £000s: –
- Organisation: Open School East
- Relationship Type: Freelands Foundation Organisation
- Grants for the Year Ended 31 March 2023 £000s: 66
- Balance Unpaid as at 31 March 2023 £000s: 41
- Payments Received as at 31 March 2023 £000s: –
- Organisation: Primary
- Relationship Type: Freelands Foundation Organisation
- Grants for the Year Ended 31 March 2023 £000s: 46
- Balance Unpaid as at 31 March 2023 £000s: 307
- Payments Received as at 31 March 2023 £000s: –
- Organisation: Rosetta Art Centre CIO
- Relationship Type: Freelands Foundation Organisation
- Grants for the Year Ended 31 March 2023 £000s: 342
- Balance Unpaid as at 31 March 2023 £000s: 13
- Payments Received as at 31 March 2023 £000s: –
- Organisation: Serendipity
- Relationship Type: Freelands Foundation Organisation
- Grants for the Year Ended 31 March 2023 £000s: 815
- Balance Unpaid as at 31 March 2023 £000s: –
- Payments Received as at 31 March 2023 £000s: –
- Organisation: Sheffield Museums Trust
- Relationship Type: Freelands Foundation Organisation

- Grants for the Year Ended 31 March 2023 £000s: 320
- Balance Unpaid as at 31 March 2023 £000s: –
- Payments Received as at 31 March 2023 £000s: –
- Organisation: Site Gallery
- Relationship Type: Freelands Foundation Organisation
- Grants for the Year Ended 31 March 2023 £000s: 826
- Balance Unpaid as at 31 March 2023 £000s: –
- Payments Received as at 31 March 2023 £000s: –
- Organisation: South London Gallery
- Relationship Type: Freelands Foundation Organisation
- Grants for the Year Ended 31 March 2023 £000s: 51
- Balance Unpaid as at 31 March 2023 £000s: –
- Payments Received as at 31 March 2023 £000s: –
- Organisation: Tannery Arts Limited
- Relationship Type: Freelands Foundation Organisation
- Grants for the Year Ended 31 March 2023 £000s: 868
- Balance Unpaid as at 31 March 2023 £000s: –
- Payments Received as at 31 March 2023 £000s: -
- Organisation: The Artangel Trust
- Relationship Type: Freelands Foundation Organisation
- Grants for the Year Ended 31 March 2023 £000s: 923
- Balance Unpaid as at 31 March 2023 £000s: –
- Payments Received as at 31 March 2023 £000s: –
- Organisation: The Hepworth Wakefield
- Relationship Type: Freelands Foundation Organisation
- Grants for the Year Ended 31 March 2023 £000s: 233
- Balance Unpaid as at 31 March 2023 £000s: 233
- Payments Received as at 31 March 2023 £000s: -
- Organisation: The Public Catalogue Foundation
- Relationship Type: Freelands Foundation Organisation

- Grants for the Year Ended 31 March 2023 £000s: 871
- Balance Unpaid as at 31 March 2023 £000s: 505
- Payments Received as at 31 March 2023 £000s: –
- Organisation: Towner Art Gallery & Museum
- Relationship Type: Freelands Foundation Organisation
- Grants for the Year Ended 31 March 2023 £000s: 290
- Balance Unpaid as at 31 March 2023 £000s: –
- Payments Received as at 31 March 2023 £000s: –
- Organisation: Triangle Arts Trust
- Relationship Type: Freelands Foundation Organisation
- Grants for the Year Ended 31 March 2023 £000s: 682
- Balance Unpaid as at 31 March 2023 £000s: –
- Payments Received as at 31 March 2023 £000s: –
- Organisation: Turner Contemporary
- Relationship Type: Freelands Foundation Organisation
- Grants for the Year Ended 31 March 2023 £000s: 241
- Balance Unpaid as at 31 March 2023 £000s: 42
- Payments Received as at 31 March 2023 £000s: –
- Organisation: University of the Arts London
- Relationship Type: Freelands Foundation Organisation
- Grants for the Year Ended 31 March 2023 £000s: 465
- Balance Unpaid as at 31 March 2023 £000s: –
- Payments Received as at 31 March 2023 £000s: –
- Organisation: Wysing Arts Centre
- Relationship Type: Freelands Foundation Organisation
- Grants for the Year Ended 31 March 2023 £000s: 1,511
- Balance Unpaid as at 31 March 2023 £000s: 111
- Payments Received as at 31 March 2023 £000s: -
- Organisation: Yorkshire Sculpture Park
- Relationship Type: Freelands Foundation Organisation

Council Member: Helen Birchenough

- Grants for the Year Ended 31 March 2023 £000s: 1,301
- Balance Unpaid as at 31 March 2023 £000s: –
- Payments Received as at 31 March 2023 £000s: –
- Organisation: Wiltshire Creative
- Relationship Type: Board Member

Council Member: Jamie Njoku-Goodwin

- Grants for the Year Ended 31 March 2023 £000s: 1,429
- Balance Unpaid as at 31 March 2023 £000s: –
- Payments Received as at 31 March 2023 £000s: –
- Organisation: Britten Pears Arts
- Relationship Type: Trustee
- Grants for the Year Ended 31 March 2023 £000s: 12,608
- Balance Unpaid as at 31 March 2023 £000s: –
- Payments Received as at 31 March 2023 £000s: –
- Organisation: English National Opera Advisory
- Relationship Type: Board Member
- Grants for the Year Ended 31 March 2023 £000s: 1,659
- Balance Unpaid as at 31 March 2023 £000s: –
- Payments Received as at 31 March 2023 £000s: –
- Organisation: Glyndebourne Productions Ltd
- Relationship Type: London Philharmonic Orchestra, of which Jamie is Board Director, is the orchestra for Glyndebourne
- Grants for the Year Ended 31 March 2023 £000s: 2,080
- Balance Unpaid as at 31 March 2023 £000s: 173
- Payments Received as at 31 March 2023 £000s: –
- Organisation: London Philharmonic Orchestra
- Relationship Type: Board Director

Council Member: Kate Willard OBE

- Grants for the Year Ended 31 March 2023 £000s: -
- Balance Unpaid as at 31 March 2023 £000s: –
- Payments Received as at 31 March 2023 £000s: 540,236
- Organisation: Department for Culture, Media and Sport
- Relationship Type: Board Member

Council Member: Paul Roberts OBE

- Grants for the Year Ended 31 March 2023 £000s: 44
- Balance Unpaid as at 31 March 2023 £000s: -
- Payments Received as at 31 March 2023 £000s: –
- Organisation: Department for Education
- Relationship Type: Group member
- Grants for the Year Ended 31 March 2023 £000s: –
- Balance Unpaid as at 31 March 2023 £000s: 56
- Payments Received as at 31 March 2023 £000s: –
- Organisation: Durham University
- Relationship Type: Commisioner
- Grants for the Year Ended 31 March 2023 £000s: 1,024
- Balance Unpaid as at 31 March 2023 £000s: –
- Payments Received as at 31 March 2023 £000s: –
- Organisation: Nottingham Contemporary
- Relationship Type: Board Member
- Grants for the Year Ended 31 March 2023 £000s: 718
- Balance Unpaid as at 31 March 2023 £000s: 213
- Payments Received as at 31 March 2023 £000s: –
- Organisation: Nottingham Music Service
- Relationship Type: Board Member

Council Member: Professor Roni Brown

- Grants for the Year Ended 31 March 2023 £000s: 244
- Balance Unpaid as at 31 March 2023 £000s: –
- Payments Received as at 31 March 2023 £000s: –
- Organisation: Cement Fields
- Relationship Type: Affiliated through employer
- Grants for the Year Ended 31 March 2023 £000s: 1,827
- Balance Unpaid as at 31 March 2023 £000s: –
- Payments Received as at 31 March 2023 £000s: –
- Organisation: Contemporary Dance Trust
- Relationship Type: Affiliated through employer
- Grants for the Year Ended 31 March 2023 £000s: –
- Balance Unpaid as at 31 March 2023 £000s: 4
- Payments Received as at 31 March 2023 £000s: –
- Organisation: Farnham Maltings Association Ltd
- Relationship Type: Family member is Director
- Grants for the Year Ended 31 March 2023 £000s: 233
- Balance Unpaid as at 31 March 2023 £000s: -
- Payments Received as at 31 March 2023 £000s: –
- Organisation: Institute of International Visual Arts
- Relationship Type: Affiliated through employer
- Grants for the Year Ended 31 March 2023 £000s: 682
- Balance Unpaid as at 31 March 2023 £000s: –
- Payments Received as at 31 March 2023 £000s: -
- Organisation: Turner Contemporary
- Relationship Type: Affiliated through employer

- Grants for the Year Ended 31 March 2023 £000s: 241
- Balance Unpaid as at 31 March 2023 £000s: 42
- Payments Received as at 31 March 2023 £000s: –
- Organisation: University of the Arts London
- Relationship Type: Employee
- Grants for the Year Ended 31 March 2023 £000s: 175
- Balance Unpaid as at 31 March 2023 £000s: 175
- Payments Received as at 31 March 2023 £000s: –
- Organisation: Whitstable Community Museum and Gallery
- Relationship Type: Affiliated through employer

Council Member: Sukhy Johal MBE

- Grants for the Year Ended 31 March 2023 £000s: 20
- Balance Unpaid as at 31 March 2023 £000s: 2
- Payments Received as at 31 March 2023 £000s: –
- Organisation: The University of Lincoln
- Relationship Type: Employee
- Grants for the Year Ended 31 March 2023 £000s: 82
- Balance Unpaid as at 31 March 2023 £000s: -
- Payments Received as at 31 March 2023 £000s: –
- Organisation: Threshold Studios
- Relationship Type: Family member is employee

Council Member: YolanDa Brown OBE

- Grants for the Year Ended 31 March 2023 £000s: 1
- Balance Unpaid as at 31 March 2023 £000s: –
- Payments Received as at 31 March 2023 £000s: –
- Organisation: BPI (British Recorded Music Industry) Limikted
- Relationship Type: Chair of organisation

- Grants for the Year Ended 31 March 2023 £000s: 1,659
- Balance Unpaid as at 31 March 2023 £000s: –
- Payments Received as at 31 March 2023 £000s: –
- Organisation: Glyndebourne Productions Ltd
- Relationship Type: London Philharmonic Orchestra is resident orchestra
- Grants for the Year Ended 31 March 2023 £000s: 2,080
- Balance Unpaid as at 31 March 2023 £000s: 173
- Payments Received as at 31 March 2023 £000s: –
- Organisation: London Philharmonic Orchestra
- Relationship Type: Advisory Board Member
- Grants for the Year Ended 31 March 2023 £000s: 20,177
- Balance Unpaid as at 31 March 2023 £000s: 1,591
- Payments Received as at 31 March 2023 £000s: –
- Organisation: Southbank Centre
- Relationship Type: Advisory Board Member
- Grants for the Year Ended 31 March 2023 £000s: 31
- Balance Unpaid as at 31 March 2023 £000s: 3
- Payments Received as at 31 March 2023 £000s: –
- Organisation: The National Foundation for Youth Music
- Relationship Type: Chair of organisation

The declared interests in grant recipients along with amounts awarded for the year ended 31 March 2022 are detailed below.

Council Member: Sir Nicholas Serota CH

- Grants for the Year Ended 31 March 2022 £000s: 151
- Balance Unpaid as at 31 March 2022 £000s: 35
- Payments Received as at 31 March 2022 £000s: –
- Organisation: A New Direction London Limited
- Relationship Type: Tate Exchange organisation

- Grants for the Year Ended 31 March 2022 £000s: 1,120
- Balance Unpaid as at 31 March 2022 £000s: 725
- Payments Received as at 31 March 2022 £000s: –
- Organisation: Arvon Foundation
- Relationship Type: Tate Exchange organisation
- Grants for the Year Ended 31 March 2022 £000s: 447
- Balance Unpaid as at 31 March 2022 £000s: 36
- Payments Received as at 31 March 2022 £000s: –
- Organisation: CAST (Cornubian Arts and Science Trust)
- Relationship Type: Partner is Chair of the Trust
- Grants for the Year Ended 31 March 2022 £000s: 123
- Balance Unpaid as at 31 March 2022 £000s: –
- Payments Received as at 31 March 2022 £000s: -
- Organisation: Intoart
- Relationship Type: Tate Exchange organisation
- Grants for the Year Ended 31 March 2022 £000s: –
- Balance Unpaid as at 31 March 2022 £000s: 1
- Payments Received as at 31 March 2022 £000s: –
- Organisation: Ligeti Quartet
- Relationship Type: Niece is manager
- Grants for the Year Ended 31 March 2022 £000s: 41
- Balance Unpaid as at 31 March 2022 £000s: -
- Payments Received as at 31 March 2022 £000s: –
- Organisation: NMC Recordings Ltd.
- Relationship Type: Sister is trustee
- Grants for the Year Ended 31 March 2022 £000s: 685
- Balance Unpaid as at 31 March 2022 £000s: 48
- Payments Received as at 31 March 2022 £000s: -
- Organisation: Studio Wayne McGregor Ltd
- Relationship Type: Tate Exchange organisation

Council Member: Andrew Miller MBE

- Grants for the Year Ended 31 March 2022 £000s: 143
- Balance Unpaid as at 31 March 2022 £000s: 74
- Payments Received as at 31 March 2022 £000s: –
- Organisation: Arts Council of Wales
- Relationship Type: Board member
- Grants for the Year Ended 31 March 2022 £000s: 1,565
- Balance Unpaid as at 31 March 2022 £000s: 600
- Payments Received as at 31 March 2022 £000s: –
- Organisation: Coventry City of Culture Trust
- Relationship Type: Advisor/consultant
- Grants for the Year Ended 31 March 2022 £000s: 2
- Balance Unpaid as at 31 March 2022 £000s: –
- Payments Received as at 31 March 2022 £000s: 26
- Organisation: Department for Work and Pensions
- Relationship Type: Ongoing. UK Government Disability Champion for Arts and Culture
- Grants for the Year Ended 31 March 2022 £000s: 2
- Balance Unpaid as at 31 March 2022 £000s: –
- Payments Received as at 31 March 2022 £000s: -
- Organisation: Cabinet Office
- Relationship Type: See above. Office for Disability Issues moved from the Department of Work and Pensions to the Cabinet Office.
- Grants for the Year Ended 31 March 2022 £000s: 575
- Balance Unpaid as at 31 March 2022 £000s: –
- Payments Received as at 31 March 2022 £000s: –
- Organisation: Graeae Theatre Company Ltd
- Relationship Type: Advisor/consultant

- Grants for the Year Ended 31 March 2022 £000s: –
- Balance Unpaid as at 31 March 2022 £000s: 8
- Payments Received as at 31 March 2022 £000s: –
- Organisation: Jerwood Charitable Foundation
- Relationship Type: Advisor/consultant
- Grants for the Year Ended 31 March 2022 £000s: 15,260
- Balance Unpaid as at 31 March 2022 £000s: –
- Payments Received as at 31 March 2022 £000s: –
- Organisation: Royal Shakespeare Company
- Relationship Type: Other/Governor
- Grants for the Year Ended 31 March 2022 £000s: 382
- Balance Unpaid as at 31 March 2022 £000s: 40
- Payments Received as at 31 March 2022 £000s: –
- Organisation: Screen South
- Relationship Type: Advisor/consultant
- Grants for the Year Ended 31 March 2022 £000s: 102
- Balance Unpaid as at 31 March 2022 £000s: -
- Payments Received as at 31 March 2022 £000s: –
- Organisation: Tete a Tete
- Relationship Type: Advisor/consultant
- Grants for the Year Ended 31 March 2022 £000s: 868
- Balance Unpaid as at 31 March 2022 £000s: -
- Payments Received as at 31 March 2022 £000s: –
- Organisation: The Artangel Trust
- Relationship Type: Advisor/consultant
- Grants for the Year Ended 31 March 2022 £000s: 25
- Balance Unpaid as at 31 March 2022 £000s: 27
- Payments Received as at 31 March 2022 £000s: –
- Organisation: The Clore Leadership Programme
- Relationship Type: Other/Conference Panellist

- Grants for the Year Ended 31 March 2022 £000s: –
- Balance Unpaid as at 31 March 2022 £000s: 5
- Payments Received as at 31 March 2022 £000s: –
- Organisation: TheSpace C.I.C.
- Relationship Type: Board member
- Grants for the Year Ended 31 March 2022 £000s: 8
- Balance Unpaid as at 31 March 2022 £000s: –
- Payments Received as at 31 March 2022 £000s: –
- Organisation: The Stage Media Company Ltd
- Relationship Type: Other/Conference Panellist
- Grants for the Year Ended 31 March 2022 £000s: –
- Balance Unpaid as at 31 March 2022 £000s: 28
- Payments Received as at 31 March 2022 £000s: –
- Organisation: Warwick District Council Arts Section
- Relationship Type: Other/Conference Panellist

Council Member: Catherine Mallyon CBE

- Grants for the Year Ended 31 March 2022 £000s: –
- Balance Unpaid as at 31 March 2022 £000s: 144
- Payments Received as at 31 March 2022 £000s: –
- Organisation: City of Birmingham Symphony orchestra
- Relationship Type: Partner is a board member
- Grants for the Year Ended 31 March 2022 £000s: 100
- Balance Unpaid as at 31 March 2022 £000s: 30
- Payments Received as at 31 March 2022 £000s: –
- Organisation: Creative Industries Federation
- Relationship Type: Board Member

- Grants for the Year Ended 31 March 2022 £000s: 30
- Balance Unpaid as at 31 March 2022 £000s: –
- Payments Received as at 31 March 2022 £000s: –
- Organisation: Orchestra of the Swan
- Relationship Type: Advisory Council Member
- Grants for the Year Ended 31 March 2022 £000s: 15,260
- Balance Unpaid as at 31 March 2022 £000s: –
- Payments Received as at 31 March 2022 £000s: –
- Organisation: Royal Shakespeare Company
- Relationship Type: Executive Director (remunerated) and Board Member
- Grants for the Year Ended 31 March 2022 £000s: 271
- Balance Unpaid as at 31 March 2022 £000s: 5
- Payments Received as at 31 March 2022 £000s: –
- Organisation: Shakespeare Birthplace Trust
- Relationship Type: Advisory Council member

Council Member: Ciara Eastell OBE

- Grants for the Year Ended 31 March 2022 £000s: 175
- Balance Unpaid as at 31 March 2022 £000s: –
- Payments Received as at 31 March 2022 £000s: -
- Organisation: Libraries Unlimited South West
- Relationship Type: Trustee and CEO (remunerated)

Council Member: David Joseph CBE

- Grants for the Year Ended 31 March 2022 £000s: 181
- Balance Unpaid as at 31 March 2022 £000s: -
- Payments Received as at 31 March 2022 £000s: –
- Organisation: Julie's Bicycle
- Relationship Type: Director/Trustee

Council Member: Elisabeth Murdoch CBE

- Grants for the Year Ended 31 March 2022 £000s: 432
- Balance Unpaid as at 31 March 2022 £000s: 22
- Payments Received as at 31 March 2022 £000s: –
- Organisation: a-n The Artists Information Company
- Relationship Type: Freelands Foundation Organisation
- Grants for the Year Ended 31 March 2022 £000s: 143
- Balance Unpaid as at 31 March 2022 £000s: 74
- Payments Received as at 31 March 2022 £000s: –
- Organisation: Arts Council of Wales
- Relationship Type: Freelands Foundation Organisation
- Grants for the Year Ended 31 March 2022 £000s: 3,097
- Balance Unpaid as at 31 March 2022 £000s: –
- Payments Received as at 31 March 2022 £000s: –
- Organisation: Baltic Flour Mills Visual Arts Trust
- Relationship Type: Freelands Foundation Organisation
- Grants for the Year Ended 31 March 2022 £000s: 957
- Balance Unpaid as at 31 March 2022 £000s: –
- Organisation: Camden Arts Centre
- Relationship Type: Freelands Foundation Organisation
- Grants for the Year Ended 31 March 2022 £000s: 447
- Balance Unpaid as at 31 March 2022 £000s: 36
- Payments Received as at 31 March 2022 £000s: –
- Organisation: CAST (Cornubian Arts and Science Trust)
- Relationship Type: Teresa Gleadowe, the founder of this organisation, sits on the advisory board of Freelands Foundation

- Grants for the Year Ended 31 March 2022 £000s: 153
- Balance Unpaid as at 31 March 2022 £000s: –
- Payments Received as at 31 March 2022 £000s: –
- Organisation: Create London
- Relationship Type: Freelands Foundation Organisation
- Grants for the Year Ended 31 March 2022 £000s: 830
- Balance Unpaid as at 31 March 2022 £000s: 0
- Payments Received as at 31 March 2022 £000s: –
- Organisation: Firstsite Ltd
- Relationship Type: Freelands Foundation Organisation
- Grants for the Year Ended 31 March 2022 £000s: 190
- Balance Unpaid as at 31 March 2022 £000s: –
- Payments Received as at 31 March 2022 £000s: –
- Organisation: Focal Point Gallery
- Relationship Type: Freelands Foundation Organisation
- Grants for the Year Ended 31 March 2022 £000s: 340
- Balance Unpaid as at 31 March 2022 £000s: 71
- Payments Received as at 31 March 2022 £000s: –
- Organisation: Hastings Contemporary
- Relationship Type: Freelands Foundation Organisation
- Grants for the Year Ended 31 March 2022 £000s: 1,028
- Balance Unpaid as at 31 March 2022 £000s: 50
- Payments Received as at 31 March 2022 £000s: –
- Organisation: Ikon Gallery
- Relationship Type: Freelands Foundation Organisation
- Grants for the Year Ended 31 March 2022 £000s: 233
- Balance Unpaid as at 31 March 2022 £000s: -
- Payments Received as at 31 March 2022 £000s: -
- Organisation: Institute of International Visual Arts
- Relationship Type: Freelands Foundation Organisation

- Grants for the Year Ended 31 March 2022 £000s: 613
- Balance Unpaid as at 31 March 2022 £000s: –
- Payments Received as at 31 March 2022 £000s: –
- Organisation: John Hansard Gallery
- Relationship Type: Freelands Foundation Organisation
- Grants for the Year Ended 31 March 2022 £000s: 296
- Balance Unpaid as at 31 March 2022 £000s: –
- Payments Received as at 31 March 2022 £000s: –
- Organisation: Kettle's Yard
- Relationship Type: Freelands Foundation Organisation
- Grants for the Year Ended 31 March 2022 £000s: 2,272
- Balance Unpaid as at 31 March 2022 £000s: 653
- Payments Received as at 31 March 2022 £000s: –
- Organisation: Leeds Museums and Galleries
- Relationship Type: Freelands Foundation Organisation
- Grants for the Year Ended 31 March 2022 £000s: 390
- Balance Unpaid as at 31 March 2022 £000s: 7
- Payments Received as at 31 March 2022 £000s: -
- Organisation: MK Gallery
- Relationship Type: Freelands Foundation Organisation
- Grants for the Year Ended 31 March 2022 £000s: 909
- Balance Unpaid as at 31 March 2022 £000s: 14
- Payments Received as at 31 March 2022 £000s: –
- Organisation: Modern Art Oxford
- Relationship Type: Freelands Foundation Organisation
- Grants for the Year Ended 31 March 2022 £000s: –
- Balance Unpaid as at 31 March 2022 £000s: 1
- Payments Received as at 31 March 2022 £000s: -
- Organisation: National Art Collections Fund
- Relationship Type: Freelands Foundation Organisation

- Grants for the Year Ended 31 March 2022 £000s: 20
- Balance Unpaid as at 31 March 2022 £000s: 56
- Payments Received as at 31 March 2022 £000s: -
- Organisation: Nesta
- Relationship Type: Freelands Foundation Organisation
- Grants for the Year Ended 31 March 2022 £000s: 879
- Balance Unpaid as at 31 March 2022 £000s: 1
- Payments Received as at 31 March 2022 £000s: –
- Organisation: New Art Exchange Ltd
- Relationship Type: Freelands Foundation Organisation
- Grants for the Year Ended 31 March 2022 £000s: 1,024
- Balance Unpaid as at 31 March 2022 £000s: 15
- Payments Received as at 31 March 2022 £000s: –
- Organisation: Nottingham Contemporary
- Relationship Type: Freelands Foundation Organisation
- Grants for the Year Ended 31 March 2022 £000s: 94
- Balance Unpaid as at 31 March 2022 £000s: –
- Payments Received as at 31 March 2022 £000s: –
- Organisation: Open School East
- Relationship Type: Freelands Foundation Organisation
- Grants for the Year Ended 31 March 2022 £000s: 1,616
- Balance Unpaid as at 31 March 2022 £000s: 94
- Payments Received as at 31 March 2022 £000s: –
- Organisation: Sheffield Galleries & Museums Trust
- Relationship Type: Freelands Foundation Organisation
- Grants for the Year Ended 31 March 2022 £000s: 320
- Balance Unpaid as at 31 March 2022 £000s: -
- Payments Received as at 31 March 2022 £000s: -
- Organisation: Site Gallery
- Relationship Type: Freelands Foundation Organisation

- Grants for the Year Ended 31 March 2022 £000s: –
- Balance Unpaid as at 31 March 2022 £000s: 125
- Payments Received as at 31 March 2022 £000s: –
- Organisation: Somerset House Trust
- Relationship Type: Freelands Foundation Organisation
- Grants for the Year Ended 31 March 2022 £000s: 826
- Balance Unpaid as at 31 March 2022 £000s: –
- Payments Received as at 31 March 2022 £000s: –
- Organisation: South London Gallery
- Relationship Type: Freelands Foundation Organisation
- Grants for the Year Ended 31 March 2022 £000s: 868
- Balance Unpaid as at 31 March 2022 £000s: –
- Payments Received as at 31 March 2022 £000s: –
- Organisation: The Artangel Trust
- Relationship Type: Freelands Foundation Organisation
- Grants for the Year Ended 31 March 2022 £000s: 923
- Balance Unpaid as at 31 March 2022 £000s: 15
- Payments Received as at 31 March 2022 £000s: -
- Organisation: The Hepworth Wakefield Trust
- Relationship Type: Freelands Foundation Organisation
- Grants for the Year Ended 31 March 2022 £000s: 210
- Balance Unpaid as at 31 March 2022 £000s: 63
- Payments Received as at 31 March 2022 £000s: –
- Organisation: The Whitworth, University of Manchester
- Relationship Type: Freelands Foundation Organisation
- Grants for the Year Ended 31 March 2022 £000s: 366
- Balance Unpaid as at 31 March 2022 £000s: 427
- Payments Received as at 31 March 2022 £000s: -
- Organisation: Towner Art Gallery
- Relationship Type: Freelands Foundation Organisation

- Grants for the Year Ended 31 March 2022 £000s: 682
- Balance Unpaid as at 31 March 2022 £000s: –
- Payments Received as at 31 March 2022 £000s: –
- Organisation: Turner Contemporary
- Relationship Type: Freelands Foundation Organisation
- Grants for the Year Ended 31 March 2022 £000s: 249
- Balance Unpaid as at 31 March 2022 £000s: 68
- Payments Received as at 31 March 2022 £000s: –
- Organisation: University of the Arts London
- Relationship Type: Freelands Foundation Organisation
- Grants for the Year Ended 31 March 2022 £000s: 480
- Balance Unpaid as at 31 March 2022 £000s: –
- Payments Received as at 31 March 2022 £000s: –
- Organisation: Wysing Arts Centre
- Relationship Type: Freelands Foundation Organisation
- Grants for the Year Ended 31 March 2022 £000s: 1,511
- Balance Unpaid as at 31 March 2022 £000s: 80
- Payments Received as at 31 March 2022 £000s: –
- Organisation: Yorkshire Sculpture Park
- Relationship Type: Freelands Foundation Organisation

Council Member: Helen Birchenough

- Grants for the Year Ended 31 March 2022 £000s: 1,442
- Balance Unpaid as at 31 March 2022 £000s: 42
- Payments Received as at 31 March 2022 £000s: –
- Organisation: Wiltshire Creative
- Relationship Type: Board member

Council Member: Kate Willard OBE

- Grants for the Year Ended 31 March 2022 £000s: 1,012
- Balance Unpaid as at 31 March 2022 £000s: –
- Payments Received as at 31 March 2022 £000s: 880,507
- Organisation: Department for Culture, Media and Sport
- Relationship Type: Member of Independent Review of Destination Management Organisations
- Grants for the Year Ended 31 March 2022 £000s: –
- Balance Unpaid as at 31 March 2022 £000s: 50
- Payments Received as at 31 March 2022 £000s: –
- Organisation: RSA (The Royal Society for the Encouragement of Arts, Manufactures & Commerce)
- Relationship Type: Royal Society of Arts Fellow

Council Member: Michael Eakin

- Grants for the Year Ended 31 March 2022 £000s: 2,352
- Balance Unpaid as at 31 March 2022 £000s: 7
- Payments Received as at 31 March 2022 £000s: –
- Organisation: Royal Liverpool Philharmonic
- Relationship Type: Director Remunerated

Council Member: Paul Roberts OBE

- Grants for the Year Ended 31 March 2022 £000s: 151
- Balance Unpaid as at 31 March 2022 £000s: 35
- Payments Received as at 31 March 2022 £000s: –
- Organisation: A New Direction London Limited
- Relationship Type: Advisor/Consultant Not remunerated

- Grants for the Year Ended 31 March 2022 £000s: 61
- Balance Unpaid as at 31 March 2022 £000s: 56
- Payments Received as at 31 March 2022 £000s: -
- Organisation: Durham University
- Relationship Type: Commissioner for the ACE/Durham University Commission on Education and Creativity. Not remunerated
- Grants for the Year Ended 31 March 2022 £000s: 1,024
- Balance Unpaid as at 31 March 2022 £000s: 15
- Payments Received as at 31 March 2022 £000s: –
- Organisation: Nottingham Contemporary
- Relationship Type: Board member Not remunerated
- Grants for the Year Ended 31 March 2022 £000s: 533
- Balance Unpaid as at 31 March 2022 £000s: –
- Payments Received as at 31 March 2022 £000s: –
- Organisation: Nottingham Music Service
- Relationship Type: Board member and former Chair of the Board Not remunerated

Council Member: Professor Roni Brown

- Grants for the Year Ended 31 March 2022 £000s: 1,827
- Balance Unpaid as at 31 March 2022 £000s: -
- Payments Received as at 31 March 2022 £000s: –
- Organisation: Contemporary Dance Trust
- Relationship Type: There is a proposal for partnership between UAL, of which Prof Roni Brown is Deputy Vice-Chancellor, and the organisation.
- Grants for the Year Ended 31 March 2022 £000s: –
- Balance Unpaid as at 31 March 2022 £000s: 6
- Payments Received as at 31 March 2022 £000s: -
- Organisation: Farnham Maltings Association
- Relationship Type: Partner is a director.

- Grants for the Year Ended 31 March 2022 £000s: 233
- Balance Unpaid as at 31 March 2022 £000s: –
- Payments Received as at 31 March 2022 £000s: –
- Organisation: Institute of International Visual Arts
- Relationship Type: Organisation is hosted at University of the Arts London.
- Grants for the Year Ended 31 March 2022 £000s: 682
- Balance Unpaid as at 31 March 2022 £000s: –
- Payments Received as at 31 March 2022 £000s: –
- Organisation: Turner Contemporary
- Relationship Type: Affiliated through employer: Turner Contemporary and UCA have a financial agreement for services.
- Grants for the Year Ended 31 March 2022 £000s: 249
- Balance Unpaid as at 31 March 2022 £000s: 68
- Payments Received as at 31 March 2022 £000s: –
- Organisation: University of the Arts London
- Relationship Type: Pro Vice-Chancellor and Head of College, London College of Fashion (remunerated)

Council Member: Ruth MacKenzie CBE

- Grants for the Year Ended 31 March 2022 £000s: 221
- Balance Unpaid as at 31 March 2022 £000s: 54
- Payments Received as at 31 March 2022 £000s: –
- Organisation: Improbable
- Relationship Type: Board member
- Grants for the Year Ended 31 March 2022 £000s: 1,216
- Balance Unpaid as at 31 March 2022 £000s: –
- Payments Received as at 31 March 2022 £000s: –
- Organisation: Serpentine Galleries
- Relationship Type: Board member

- Grants for the Year Ended 31 March 2022 £000s: –
- Balance Unpaid as at 31 March 2022 £000s: 125
- Payments Received as at 31 March 2022 £000s: –
- Organisation: Somerset House Trust
- Relationship Type: Partner in a project

Council Member: Sukhy Johal MBE

- Grants for the Year Ended 31 March 2022 £000s: 879
- Balance Unpaid as at 31 March 2022 £000s: 1
- Payments Received as at 31 March 2022 £000s: –
- Organisation: New Art Exchange Ltd
- Relationship Type: Board member
- Grants for the Year Ended 31 March 2022 £000s: 88
- Balance Unpaid as at 31 March 2022 £000s: 22
- Payments Received as at 31 March 2022 £000s: –
- Organisation: The University of Lincoln
- Relationship Type: Employee
- Grants for the Year Ended 31 March 2022 £000s: 82
- Balance Unpaid as at 31 March 2022 £000s: 10
- Payments Received as at 31 March 2022 £000s: –
- Organisation: Threshold Studios
- Relationship Type: Partner is a project director

Council Member: Tessa Ross CBE

- Grants for the Year Ended 31 March 2022 £000s: 100
- Balance Unpaid as at 31 March 2022 £000s: -
- Payments Received as at 31 March 2022 £000s: 30
- Organisation: Creative Industries Federation
- Relationship Type: Board member

- Grants for the Year Ended 31 March 2022 £000s: 514
- Balance Unpaid as at 31 March 2022 £000s: 181
- Payments Received as at 31 March 2022 £000s: –
- Organisation: Donmar Warehouse Projects Ltd
- Relationship Type: Trustee

27b. Directors and senior managers

Executive directors and senior managers in Arts Council England are also required to declare any direct interests in grant applications made to, and commercial relationships with, the Arts Council. The declared interests in grant recipients along with amounts awarded for the year ended 31 March 2023 are detailed below.

Director or Senior Manager: Darren Henley CBE

- Grants for the Year Ended 31 March 2023 £000s: 72
- Balance Unpaid as at 31 March 2023 £000s: –
- Organisation: British Youth Music Theatre
- Relationship Type: Family member is artist/practitioner
- Grants for the Year Ended 31 March 2023 £000s: 11
- Balance Unpaid as at 31 March 2023 £000s: –
- Organisation: Creative Industries Federation
- Relationship Type: Advisor until Sep/21
- Grants for the Year Ended 31 March 2023 £000s: 10
- Balance Unpaid as at 31 March 2023 £000s: –
- Organisation: Manchester Metropolitan University
- Relationship Type: Financial donor

- Grants for the Year Ended 31 March 2023 £000s: 788
- Balance Unpaid as at 31 March 2023 £000s: 788
- Organisation: University of Leeds
- Relationship Type: Advisor

Director or Senior Manager: Francis Runacres MBE

- Grants for the Year Ended 31 March 2023 £000s: 45
- Balance Unpaid as at 31 March 2023 £000s: 26
- Organisation: Outset Contemporary Art Fund
- Relationship Type: Board Member until Feb/19

Director or Senior Manager: Mags Patten

- Grants for the Year Ended 31 March 2023 £000s: 157
- Balance Unpaid as at 31 March 2023 £000s: 120
- Organisation: National Academy for Social Prescribing
- Relationship Type: Advisory group role until Jan/20
- Grants for the Year Ended 31 March 2023 £000s: 19
- Balance Unpaid as at 31 March 2023 £000s: 4
- Organisation: University of Bath
- Relationship Type: Student at University

Director or Senior Manager: Navees Rahman

- Grants for the Year Ended 31 March 2023 £000s: 244
- Balance Unpaid as at 31 March 2023 £000s: 36
- Organisation: National Justice Museum
- Relationship Type: Co-opted member of Finance and Audit Committee until Feb/23

Director or Senior Manager: Richard Russell

- Grants for the Year Ended 31 March 2023 £000s: –
- Balance Unpaid as at 31 March 2023 £000s: 6
- Organisation: Awards for Young Musicians
- Relationship Type: Donor/Lender

Director or Senior Manager: Simon Mellor OBE

- Grants for the Year Ended 31 March 2023 £000s: 1
- Balance Unpaid as at 31 March 2023 £000s: –
- Organisation: Bath Spa University
- Relationship Type: Partner is employee

The declared interests in grant recipients along with amounts awarded for the year ended 31 March 2022 are detailed below.

Director or Senior Manager: Darren Henley CBE

- Grants for the Year Ended 31 March 2022 £000s: 100
- Balance Unpaid as at 31 March 2022 £000s: 30
- Organisation: Creative Industries Federation
- Relationship Type: Vice-chair and member of Advisory Group
- Grants for the Year Ended 31 March 2022 £000s: –
- Balance Unpaid as at 31 March 2022 £000s: 2
- Organisation: Cultural Institute, University of Leeds
- Relationship Type: Unpaid member of Advisory Group

Director or Senior Manager: Elizabeth Bushell

- Grants for the Year Ended 31 March 2022 £000s: 468
- Balance Unpaid as at 31 March 2022 £000s: 468
- Organisation: Bletchley Park Trust
- Relationship Type: Board member

Director or Senior Manager: Peter Knott

- Grants for the Year Ended 31 March 2022 £000s: 764
- Balance Unpaid as at 31 March 2022 £000s: 3
- Organisation: One Dance UK
- Relationship Type: Partner is paid Chair of Young People panel.
- Grants for the Year Ended 31 March 2022 £000s: 2,299
- Balance Unpaid as at 31 March 2022 £000s: 466
- Organisation: Leicester Theatre Trust Limited
- Relationship Type: Partner is Head of Learning.
- Grants for the Year Ended 31 March 2022 £000s: –
- Balance Unpaid as at 31 March 2022 £000s: 494
- Organisation: De Montfort University
- Relationship Type: Partner is a senior lecturer

Director or Senior Manager: Phillip Gibby

- Grants for the Year Ended 31 March 2022 £000s: 109
- Balance Unpaid as at 31 March 2022 £000s: –
- Organisation: RISE Youth Dance
- Relationship Type: Partner is advisor/consultant.
- Grants for the Year Ended 31 March 2022 £000s: 16
- Balance Unpaid as at 31 March 2022 £000s: –
- Organisation: Theatre Bristol Ltd
- Relationship Type: Partner is employee

Director or Senior Manager: Simon Mellor OBE

- Grants for the Year Ended 31 March 2022 £000s: 82
- Balance Unpaid as at 31 March 2022 £000s: 9,442
- Organisation: Manchester City Council
- Relationship Type: Part-time Project Director of The Factory
- Grants for the Year Ended 31 March 2022 £000s: 52
- Balance Unpaid as at 31 March 2022 £000s: –
- Organisation: International Federation of Arts Councils and Culture Agencies
- Relationship Type: Board Member and Treasurer of IFACCA's executive committee

Director or Senior Manager: Tonya Nelson

- Grants for the Year Ended 31 March 2022 £000s: 15
- Balance Unpaid as at 31 March 2022 £000s: 20
- Organisation: The National Gallery
- Relationship Type: Board Member

Director or Senior Manager: Mags Patten

- Grants for the Year Ended 31 March 2022 £000s: 25
- Balance Unpaid as at 31 March 2022 £000s: 27
- Organisation: The Clore Leadership Programme
- Relationship Type: Part of steering group
- Grants for the Year Ended 31 March 2022 £000s: 8
- Balance Unpaid as at 31 March 2022 £000s: -
- Organisation: The Stage Media Company Ltd
- Relationship Type: Part of steering group

Director or Senior Manager: Liz Johnson

- Grants for the Year Ended 31 March 2022 £000s: 822
- Balance Unpaid as at 31 March 2022 £000s: 2,059
- Organisation: University of Warwick
- Relationship Type: Sister is Assistant Director, Finance

The declared interests of National Council members and Executive Board are available at the following link:

https://www.artscouncil.org.uk/our-organisation/national-council

27c. Other government bodies

The Department for Culture, Media and Sport (DCMS) is the sponsoring department for Arts Council England and is regarded as a related party. At the year end, Arts Council England had the following balances outstanding with other Government bodies:

Balances with other DCMS Government bodies

- Creditor 31 March 2023 £000s: 3,719
- Debtor 31 March 2023 £000s: 1,432
- Creditor 31 March 2022 £000s: 4,598
- Debtor 31 March 2022 £000s: 11,853

Balances with other central Government bodies

- Creditor 31 March 2023 £000s: 25
- Debtor 31 March 2023 £000s: 143
- Creditor 31 March 2022 £000s: 875
- Debtor 31 March 2022 £000s: 49

Balances with academies

- Creditor 31 March 2023 £000s: –
- Debtor 31 March 2023 £000s: 92
- Creditor 31 March 2022 £000s: 64
- Debtor 31 March 2022 £000s: 27

Balances with local authorities

- Creditor 31 March 2023 £000s: 72,744
- Debtor 31 March 2023 £000s: –
- Creditor 31 March 2022 £000s: 65,411
- Debtor 31 March 2022 £000s: –

Balances with NHS Trusts

- Creditor 31 March 2023 £000s: 10
- Debtor 31 March 2023 £000s: –
- Creditor 31 March 2022 £000s: 10
- Debtor 31 March 2022 £000s: –

Balances with public corporations and trading funds

- Creditor 31 March 2023 £000s: 46
- Debtor 31 March 2023 £000s: –
- Creditor 31 March 2022 £000s: 56
- Debtor 31 March 2022 £000s: –

During 2022/23, Arts Council England had the following transactions with other Government bodies:

Transactions with other DCMS Government bodies

- Expenditure 31 March 2023 £000s: 2,375
- Income 31 March 2023 £000s: 540,396
- Expenditure 31 March 2022 £000s: 1,380
- Income 31 March 2022 £000s: 880,617

Transactions with other central Government bodies

- Expenditure 31 March 2023 £000s: 5,012
- Income 31 March 2023 £000s: 640
- Expenditure 31 March 2022 £000s: 9,728
- Income 31 March 2022 £000s: 273

Transactions with academies

- Expenditure 31 March 2023 £000s: 384
- Income 31 March 2023 £000s: 89
- Expenditure 31 March 2022 £000s: 490
- Income 31 March 2022 £000s: 193

Transactions with local authorities

- Expenditure 31 March 2023 £000s: 99,256
- Income 31 March 2023 £000s: 46
- Expenditure 31 March 2022 £000s: 107,938
- Income 31 March 2022 £000s: –

Transactions with NHS Trusts

- Expenditure 31 March 2023 £000s: –
- Income 31 March 2023 £000s: –
- Expenditure 31 March 2022 £000s: 15
- Income 31 March 2022 £000s: –

Transactions with public corporations and trading funds

- Expenditure 31 March 2023 £000s: –
- Income 31 March 2023 £000s: –
- Expenditure 31 March 2022 £000s: 20
- Income 31 March 2022 £000s: –

The Arts Council Retirement Plan and the West Yorkshire Pension Fund are both considered as related parties to Arts Council England.

28. Reconciliation of operating surplus to departmental expenditure limit

The Government budget that is allocated to and spent by Government departments is known as the departmental expenditure limit, or DEL. The Arts Council is not allowed to exceed its annual DEL budget. Due to differing accounting treatments, there are certain transactions which are included in these accounts but which do not have an impact on our DEL budget. The Arts Council has a reported deficit of £96,000 but our overall DEL underspend for the year was £350,000 and the table [list] below shows a reconciliation of the two amounts.

Overspend/(Underspend as per SOFA)

£000s At 31 March 2023: 94

Exclude Non-Del Transactions

FRS17 (Deficit)/Surplus

• £000s At 31 March 2023: (405)

Gain on investments

• £000s At 31 March 2023: 16

Depreciation

• £000s At 31 March 2023: (468)

Capital expenditure

• £000s At 31 March 2023: 953

Provisions adjustments

• £000s At 31 March 2023: (555)

Legacy income

• £000s At 31 March 2023: 15

Donations

£000s At 31 March 2023: –

Legacy expenditure

• £000s At 31 March 2023: -

DEL Underspend (excluding Depreciation)

• £000s At 31 March 2023: (350)

Represented By:

RDEL underspend

• £000s At 31 March 2023: (334)

CDEL underspend

• £000s At 31 March 2023: (16)

Total

• £000s At 31 March 2023: (350)

29. Contingent liabilities

As at 31 March 2023 four Employment tribunal cases had been lodged against Arts Council England, which are yet to go to a full hearing. At this stage Arts Council England believe that all cases will be defended successfully and therefore no provision has been made in the Accounts.

30. Post balance sheet events

In accordance with the requirements of Charities SORP (FRS102), events after the balance sheet date, post balance sheet events, are considered up to the date on which the accounts are authorised for issue. This is interpreted as the date of the independent auditor's report to the Trustees of Arts Council England.

There were no post balance sheet events between the year end and when the accounts were authorised for issue on the date the Comptroller and Auditor General certified the accounts. The financial accounts do not reflect events after this date.

31 Reconciliation of transactions with delegate bodies

31a Victoria and Albert Museum

The Victoria and Albert Museum is a delegate body of Arts Council England in distributing Grant-in-Aid funds.

Transactions Recorded in the Accounts:

Opening grant creditor balance as at 1 April

• 2022/23 £000s: -

Grant commitment in the year

• 2022/23 £000s: 750

Grant payments in the year

• 2022/23 £000s: -

Closing grant creditor balance as at 31 March

• 2022/23 £000s: 750

31b British Library

The British Library is a delegate body of Arts Council England in distributing Grant-in-Aid funds.

Transactions Recorded in the Accounts:

Opening grant creditor balance as at 1 April

• 2022/23 £000s: 3,400

Grant commitment in the year

• 2022/23 £000s: -

Grant payments in the year

• 2022/23 £000s: (788)

Closing grant creditor balance as at 31 March

• 2022/23 £000s: 2,612

32 Statement of financial activities – prior year comparators

Income And Endowments From:

Donations and legacies

Unrestricted Funds £000s: 380,334

Restricted Funds £000s: 159,902

Endowment Funds £000s: –

Total 2022/23 £000s: 540,236

Unrestricted Funds £000s: 366,455

• Restricted Funds £000s: 320,365

Endowment Funds £000s: –

• Total 2021/22 £000s: 686,820

Investments

- Unrestricted Funds £000s: –
- Restricted Funds £000s: –
- Endowment Funds £000s: 15
- Total 2022/23 £000s: 15
- Unrestricted Funds £000s: –
- Restricted Funds £000s: –
- Endowment Funds £000s: 11
- Total 2021/22 £000s: 11

Charitable activities

- Unrestricted Funds £000s: 750
- Restricted Funds £000s: 1,908
- Endowment Funds £000s: –
- Total 2022/23 £000s: 2,658
- Unrestricted Funds £000s: 325
- Restricted Funds £000s: 1,413
- Endowment Funds £000s: –
- Total 2021/22 £000s: 1,738

Other: Lottery distribution accounts

- Unrestricted Funds £000s: 18,859
- Restricted Funds £000s: –
- Endowment Funds £000s: –
- Total 2022/23 £000s: 18,859
- Unrestricted Funds £000s: 15,907
- Restricted Funds £000s: –
- Endowment Funds £000s: –
- Total 2021/22 £000s: 15,907

Total income and endowments

- Unrestricted Funds £000s: 399,943
- Restricted Funds £000s: 161,810
- Endowment Funds £000s: 15
- Total 2022/23 £000s: 561,768
- Unrestricted Funds £000s: 382,687
- Restricted Funds £000s: 321,778
- Endowment Funds £000s: 11
- Total 2021/22 £000s: 704,476

Expenditure On:

Charitable activities (including Governance costs)

- Unrestricted Funds £000s: 380,340
- Restricted Funds £000s: 162,108
- Endowment Funds £000s: –
- Total 2022/23 £000s: 542,448
- Unrestricted Funds £000s: 366,342
- Restricted Funds £000s: 321,494
- Endowment Funds £000s: –
- Total 2021/22 £000s: 687,836

Other: Support costs attributable to Lottery distributions accounts

- Unrestricted Funds £000s: 18,859
- Restricted Funds £000s: –
- Endowment Funds £000s: -
- Total 2022/23 £000s: 18,859
- Unrestricted Funds £000s: 15,907
- Restricted Funds £000s: -
- Endowment Funds £000s: –
- Total 2021/22 £000s: 15,907

Total expenditure

- Unrestricted Funds £000s: 399,199
- Restricted Funds £000s: 162,108
- Endowment Funds £000s: –
- Total 2022/23 £000s: 561,307
- Unrestricted Funds £000s: 382,249
- Restricted Funds £000s: 321,494
- Endowment Funds £000s: –
- Total 2021/22 £000s: 703,743

Net gains/(losses) on investments

- Unrestricted Funds £000s: –
- Restricted Funds £000s: –
- Endowment Funds £000s: 16
- Total 2022/23 £000s: 16
- Unrestricted Funds £000s: –
- Restricted Funds £000s: –
- Endowment Funds £000s: 53
- Total 2021/22 £000s: 53

Total income/(expenditure) before exceptional items

- Unrestricted Funds £000s: 744
- Restricted Funds £000s: (298)
- Endowment Funds £000s: 31
- Total 2022/23 £000s: 477
- Unrestricted Funds £000s: 438
- Restricted Funds £000s: 284
- Endowment Funds £000s: 64
- Total 2021/22 £000s: 786

Exceptional Items

Cost of fundamental reorganisation

- Unrestricted Funds £000s: –
- Restricted Funds £000s: -
- Endowment Funds £000s: –
- Total 2022/23 £000s: –
- Unrestricted Funds £000s: –
- Restricted Funds £000s: –
- Endowment Funds £000s: –
- Total 2021/22 £000s: –

Net income/(expenditure)

- Unrestricted Funds £000s: 744
- Restricted Funds £000s: (298)
- Endowment Funds £000s: 31
- Total 2022/23 £000s: 477
- Unrestricted Funds £000s: 438
- Restricted Funds £000s: 284
- Endowment Funds £000s: 64
- Total 2021/22 £000s: 786

Transfers

Gross transfers between funds

- Unrestricted Funds £000s: –
- Restricted Funds £000s: –
- Endowment Funds £000s: –
- Total 2022/23 £000s: –
- Unrestricted Funds £000s: –
- Restricted Funds £000s: –
- Endowment Funds £000s: -
- Total 2021/22 £000s: -

Total income/(expenditure) before other recognised gains and losses

- Unrestricted Funds £000s: 744
- Restricted Funds £000s: (298)
- Endowment Funds £000s: 31
- Total 2022/23 £000s: 477
- Unrestricted Funds £000s: 438
- Restricted Funds £000s: 284
- Endowment Funds £000s: 64
- Total 2021/22 £000s: 786

Other Recognised Gains/Losses

Gain on revaluation of heritage assets

- Unrestricted Funds £000s: –
- Restricted Funds £000s: –
- Endowment Funds £000s: –
- Total 2022/23 £000s: –
- Unrestricted Funds £000s: –
- Restricted Funds £000s: –
- Endowment Funds £000s: –
- Total 2021/22 £000s: –

Actuarial gains/(losses) on defined benefit pension schemes

- Unrestricted Funds £000s: (571)
- Restricted Funds £000s: –
- Endowment Funds £000s: –
- Total 2022/23 £000s: (571)
- Unrestricted Funds £000s: 941
- Restricted Funds £000s: –
- Endowment Funds £000s: –
- Total 2021/22 £000s: 941

Net movement in funds

- Unrestricted Funds £000s: 173
- Restricted Funds £000s: (298)
- Endowment Funds £000s: 31
- Total 2022/23 £000s: (94)
- Unrestricted Funds £000s: 1,379
- Restricted Funds £000s: 284
- Endowment Funds £000s: 64
- Total 2021/22 £000s: 1,727

Reconciliation of Funds:

Balance brought forward at 1 April

- Unrestricted Funds £000s: 13,108
- Restricted Funds £000s: 1,012
- Endowment Funds £000s: 747
- Total 2022/23 £000s: 14,867
- Unrestricted Funds £000s: (504)
- Restricted Funds £000s: –
- Endowment Funds £000s: –
- Total 2021/22 £000s: (504)

Total funds carried forward at 31 March

- Unrestricted Funds £000s: 13,281
- Restricted Funds £000s: 714
- Endowment Funds £000s: 778
- Total 2022/23 £000s: 14,773
- Unrestricted Funds £000s: 13,108
- Restricted Funds £000s: 1,012
- Endowment Funds £000s: 747
- Total 2021/22 £000s: 14,867

33 Balance sheet – prior year comparators

Fixed Assets:

Tangible assets

- Unrestricted Funds £000s: 3,276
- Restricted Funds £000s: –
- Endowment Funds £000s: –
- Total 31 March 2023 £000s: 3,276
- Unrestricted Funds £000s: 3,026
- Restricted Funds £000s: –
- Endowment Funds £000s: –
- Total 31 March 2022 £000s: 3,026

Heritage assets - works of art

- Unrestricted Funds £000s: 9,058
- Restricted Funds £000s: -
- Endowment Funds £000s: –
- Total 31 March 2023 £000s: 9,058
- Unrestricted Funds £000s: 8,825
- Restricted Funds £000s: –
- Endowment Funds £000s: –
- Total 31 March 2022 £000s: 8,825

Investments

- Unrestricted Funds £000s: –
- Restricted Funds £000s: –
- Endowment Funds £000s: 778
- Total 31 March 2023 £000s: 778
- Unrestricted Funds £000s: –
- Restricted Funds £000s: -
- Endowment Funds £000s: 747
- Total 31 March 2022 £000s: 747

Total fixed assets

- Unrestricted Funds £000s: 12,334
- Restricted Funds £000s: –
- Endowment Funds £000s: 778
- Total 31 March 2023 £000s: 13,112
- Unrestricted Funds £000s: 11,851
- Restricted Funds £000s: –
- Endowment Funds £000s: 747
- Total 31 March 2022 £000s: 12,598

Current Assets

Debtors

- Unrestricted Funds £000s: –
- Restricted Funds £000s: 121,237
- Endowment Funds £000s: –
- Total 31 March 2023 £000s: 121,237
- Unrestricted Funds £000s: –
- Restricted Funds £000s: 104,388
- Endowment Funds £000s: –
- Total 31 March 2022 £000s: 104,388

Due from Arts Council Lottery accounts

- Unrestricted Funds £000s: 5,195
- Restricted Funds £000s: –
- Endowment Funds £000s: –
- Total 31 March 2023 £000s: 5,195
- Unrestricted Funds £000s: 7,329
- Restricted Funds £000s: –
- Endowment Funds £000s: –
- Total 31 March 2022 £000s: 7,329

Grants paid in advance

- Unrestricted Funds £000s: –
- Restricted Funds £000s: –
- Endowment Funds £000s: –
- Total 31 March 2023 £000s: –
- Unrestricted Funds £000s: –
- Restricted Funds £000s: –
- Endowment Funds £000s: –
- Total 31 March 2022 £000s: –

Cash and cash equivalents

- Unrestricted Funds £000s: 37,065
- Restricted Funds £000s: 21,047
- Endowment Funds £000s: –
- Total 31 March 2023 £000s: 58,112
- Unrestricted Funds £000s: 16,548
- Restricted Funds £000s: 61,797
- Endowment Funds £000s: –
- Total 31 March 2022 £000s: 78,345

Total current assets

- Unrestricted Funds £000s: 42,260
- Restricted Funds £000s: 142,284
- Endowment Funds £000s: –
- Total 31 March 2023 £000s: 184,544
- Unrestricted Funds £000s: 23,877
- Restricted Funds £000s: 166,185
- Endowment Funds £000s: –
- Total 31 March 2022 £000s: 190,062

Liabilities

Creditors: Amounts Falling Due Within One Year

Grants outstanding

- Unrestricted Funds £000s: 33,897
- Restricted Funds £000s: 141,201
- Endowment Funds £000s: –
- Total 31 March 2023 £000s: 175,098
- Unrestricted Funds £000s: 16,681
- Restricted Funds £000s: 163,934
- Endowment Funds £000s: –
- Total 31 March 2022 £000s: 180,615

Due to Arts Council Lottery accounts

- Unrestricted Funds £000s: –
- Restricted Funds £000s: –
- Endowment Funds £000s: –
- Total 31 March 2023 £000s: –
- Unrestricted Funds £000s: –
- Restricted Funds £000s: -
- Endowment Funds £000s: –
- Total 31 March 2022 £000s: -

Creditors

- Unrestricted Funds £000s: 5,230
- Restricted Funds £000s: 369
- Endowment Funds £000s: –
- Total 31 March 2023 £000s: 5,599
- Unrestricted Funds £000s: 5,182
- Restricted Funds £000s: 1,239
- Endowment Funds £000s: –
- Total 31 March 2022 £000s: 6,421

Total creditors: amounts falling due within one year

- Unrestricted Funds £000s: 39,127
- Restricted Funds £000s: 141,570
- Endowment Funds £000s: –
- Total 31 March 2023 £000s: 180,697
- Unrestricted Funds £000s: 21,863
- Restricted Funds £000s: 165,173
- Endowment Funds £000s: –
- Total 31 March 2022 £000s: 187,036

Net current assets

- Unrestricted Funds £000s: 3,133
- Restricted Funds £000s: 714
- Endowment Funds £000s: –
- Total 31 March 2023 £000s: 3,847
- Unrestricted Funds £000s: 2,014
- Restricted Funds £000s: 1,012
- Endowment Funds £000s: –
- Total 31 March 2022 £000s: 3,026

Total assets less current liabilities

- Unrestricted Funds £000s: 15,467
- Restricted Funds £000s: 714
- Endowment Funds £000s: 778
- Total 31 March 2023 £000s: 16,959
- Unrestricted Funds £000s: 13,865
- Restricted Funds £000s: 1,012
- Endowment Funds £000s: 747
- Total 31 March 2022 £000s: 15,624

Creditors: Amounts Falling Due After More Than One Year

Provisions for liabilities and charges

- Unrestricted Funds £000s: 2,186
- Restricted Funds £000s: –
- Endowment Funds £000s: –
- Total 31 March 2023 £000s: 2,186
- Unrestricted Funds £000s: 1,162
- Restricted Funds £000s: –
- Endowment Funds £000s: –
- Total 31 March 2022 £000s: 1,162

Net assets excluding pension liability

- Unrestricted Funds £000s: 13,281
- Restricted Funds £000s: 714
- Endowment Funds £000s: 778
- Total 31 March 2023 £000s: 14,773
- Unrestricted Funds £000s: 12,703
- Restricted Funds £000s: 1,012
- Endowment Funds £000s: 747
- Total 31 March 2022 £000s: 14,462

Defined benefit pension scheme liability

- Unrestricted Funds £000s: –
- Restricted Funds £000s: –
- Endowment Funds £000s: –
- Total 31 March 2023 £000s: –
- Unrestricted Funds £000s: (405)
- Restricted Funds £000s: –
- Endowment Funds £000s: –
- Total 31 March 2022 £000s: (405)

Net assets including pension liability

- Unrestricted Funds £000s: 13,281
- Restricted Funds £000s: 714
- Endowment Funds £000s: 778
- Total 31 March 2023 £000s: 14,773
- Unrestricted Funds £000s: 13,108
- Restricted Funds £000s: 1,012
- Endowment Funds £000s: 747
- Total 31 March 2022 £000s: 14,867

The Funds of the Charity: Represented by Income Funds

Unrestricted fund

- Unrestricted Funds £000s: 947
- Restricted Funds £000s: –
- Endowment Funds £000s: –
- Total 31 March 2023 £000s: 947
- Unrestricted Funds £000s: 852
- Restricted Funds £000s: –
- Endowment Funds £000s: –
- Total 31 March 2022 £000s: 852

Restricted fund

- Unrestricted Funds £000s: –
- Restricted Funds £000s: 714
- Endowment Funds £000s: –
- Total 31 March 2023 £000s: 714
- Unrestricted Funds £000s: –
- Restricted Funds £000s: 1,012
- Endowment Funds £000s: -
- Total 31 March 2022 £000s: 1,012

Represented by Capital Funds

Endowment funds

- Unrestricted Funds £000s: –
- Restricted Funds £000s: –
- Endowment Funds £000s: 778
- Total 31 March 2023 £000s: 778
- Unrestricted Funds £000s: –
- Restricted Funds £000s: –
- Endowment Funds £000s: 747
- Total 31 March 2022 £000s: 747

Designated fund

- Unrestricted Funds £000s: 9,058
- Restricted Funds £000s: –
- Endowment Funds £000s: –
- Total 31 March 2023 £000s: 9,058
- Unrestricted Funds £000s: 8,825
- Restricted Funds £000s: -
- Endowment Funds £000s: -
- Total 31 March 2022 £000s: 8,825

Donated asset reserve

- Unrestricted Funds £000s: –
- Restricted Funds £000s: –
- Endowment Funds £000s: –
- Total 31 March 2023 £000s: –
- Unrestricted Funds £000s: –
- Restricted Funds £000s: –
- Endowment Funds £000s: –
- Total 31 March 2022 £000s: –

Capital reserve

- Unrestricted Funds £000s: 3,276
- Restricted Funds £000s: –
- Endowment Funds £000s: –
- Total 31 March 2023 £000s: 3,276
- Unrestricted Funds £000s: 3,026
- Restricted Funds £000s: –
- Endowment Funds £000s: –
- Total 31 March 2022 £000s: 3,026

Pension reserve

- Unrestricted Funds £000s: 14,469
- Restricted Funds £000s: –
- Endowment Funds £000s: –
- Total 31 March 2023 £000s: –
- Unrestricted Funds £000s: 405
- Restricted Funds £000s: –
- Endowment Funds £000s: –
- Total 31 March 2022 £000s: 405

Total charity funds

- Unrestricted Funds £000s: 13,281
- Restricted Funds £000s: 714
- Endowment Funds £000s: 778
- Total 31 March 2023 £000s: 14,773
- Unrestricted Funds £000s: 13,108
- Restricted Funds £000s: 1,012
- Endowment Funds £000s: 747
- Total 31 March 2022 £000s: 14,867

Charities SORP (FRS102) requires prior comparative figures to be shown for each type of fund for the balance sheet as well as the statement of financial activities. This note discloses the prior year comparative figures for all three types of funds.

34. Cultural Recovery Fund: Repayable Finance

The Cultural Recovery Fund (Repayable Finance) programme is part of the Government's £1.57 billion package to protect the UK's culture and heritage sectors from the economic impacts of Covid-19. It was intended to offer financial support for culturally significant organisations that were financially sustainable before Covid-19, but were subsequently at risk of no longer trading viably by 31 March 2021.

The programme consists of DCMS loans totalling £256 million to 40 organisations, which are repayable over a period of up to 20 years.

As the loans were made on behalf of DCMS they are not included in the accounts for Arts Council England. However the £1,165,833 income received by Arts Council England for administering the loans is included within Note 3.

09. Lottery distribution accounts

The certificate and report of the comptroller and auditor general to Houses of Parliament

Opinion on financial statements

I certify that I have audited the financial statements of the Arts Council England Lottery Distribution Account for the year ended 31 March 2023 under the National Lottery etc Act 1993.

The financial statements comprise the Arts Council England Lottery Distribution Account's:

- Statement of Financial Position as at 31 March 2023;
- Statement of Comprehensive Net Expenditure, Statement of Cash Flows and Statement of Changes in Equity for the year then ended; and
- the related notes including the significant accounting policies.

The financial reporting framework that has been applied in the preparation of the financial statements is applicable law and UK adopted International Accounting Standards.

In my opinion, the financial statements:

 give a true and fair view of the state of the Arts Council England Lottery Distribution Account's affairs as at 31 March 2023 and its total comprehensive expenditure for the year for the year then ended; and have been properly prepared in accordance with the National Lottery etc Act 1993 and Secretary of State directions issued thereunder.

Opinion on regularity

In my opinion, in all material respects, the income and expenditure recorded in the financial statements have been applied to the purposes intended by Parliament and the financial transactions recorded in the financial statements conform to the authorities which govern them.

Basis for opinions

I conducted my audit in accordance with International Standards on Auditing (UK) (ISAs UK), applicable law and Practice Note 10 Audit of Financial Statements and Regularity of Public Sector Bodies in the United Kingdom (2022). My responsibilities under those standards are further described in the Auditor's responsibilities for the audit of the financial statements section of my certificate.

Those standards require me and my staff to comply with the Financial Reporting Council's **Revised Ethical Standard 2019**. I am independent of the Arts Council England in accordance with the ethical requirements that are relevant to my audit of the financial statements in the UK. My staff and I have fulfilled our other ethical responsibilities in accordance with these requirements.

I believe that the audit evidence I have obtained is sufficient and appropriate to provide a basis for my opinion.

Conclusions relating to going concern

In auditing the financial statements, I have concluded that the Arts Council England's use of the going concern basis of accounting in the preparation of the financial statements is appropriate.

Based on the work I have performed, I have not identified any material uncertainties relating to events or conditions that, individually or collectively, may cast significant doubt on the Arts Council England's ability to continue as a going concern for a period of at least twelve months from when the financial statements are authorised for issue.

My responsibilities and the responsibilities of the Trustees and Chief Executive with respect to going concern are described in the relevant sections of this certificate.

The going concern basis of accounting for the Arts Council Lottery Distribution Accounts is adopted in consideration of the requirements set out in HM Treasury's Government Financial Reporting Manual, which require entities to adopt the going concern basis of accounting in the preparation of the financial statements where it is anticipated that the services which they provide will continue into the future.

Other information

The other information comprises the information included in the Performance and Accountability Report, but does not include the financial statements nor my auditor's certificate and report. The Trustees and Chief Executive is responsible for the other information.

My opinion on the financial statements does not cover the other information and, except to the extent otherwise explicitly stated in my certificate, I do not express any form of assurance conclusion thereon.

My responsibility is to read the other information and, in doing so, consider whether the other information is materially inconsistent with the financial statements, or my knowledge obtained in the audit, or otherwise appears to be materially misstated.

If I identify such material inconsistencies or apparent material misstatements, I am required to determine whether this gives rise to a material misstatement in the financial statements themselves. If, based on the work I have performed, I conclude that there is a material misstatement of this other information, I am required to report that fact.

I have nothing to report in this regard.

Opinion on other matters

In my opinion the part of the Remuneration and Staff Report to be audited has been properly prepared in accordance with Secretary of State directions issued under the National Lottery etc Act 1993.

In my opinion, based on the work undertaken in the course of the audit:

 the parts of the Accountability Report subject to audit have been properly prepared in accordance with Secretary of State directions made under the National Lottery etc Act 1993; and the information given in the Performance Report and Accountability Report for the financial year for which the financial statements are prepared is consistent with the financial statements and is in accordance with the applicable legal requirements.

Matters on which I report by exception

In the light of the knowledge and understanding of Arts Council England and its environment obtained in the course of the audit, I have not identified material misstatements in the Performance Report and Accountability Report.

I have nothing to report in respect of the following matters which I report to you if, in my opinion:

- Adequate accounting records have not been kept by the Arts Council England or returns adequate for my audit have not been received from branches not visited by my staff; or
- I have not received all of the information and explanations I require for my audit; or
- the financial statements and the parts of the Accountability Report subject to audit are not in agreement with the accounting records and returns; or
- certain disclosures of remuneration specified by HM
 Treasury's Government Financial Reporting Manual have not
 been made or parts of the Remuneration and Staff Report to
 be audited is not in agreement with the accounting records
 and returns; or
- the Governance Statement does not reflect compliance with HM Treasury's guidance.

Responsibilities of the Trustees and Chief Executive for the financial statements

As explained more fully in the Statement of the Trustees and Chief Executive's Responsibilities, the National Council and Chief Executive are responsible for:

- maintaining proper accounting records;
- providing the C&AG with access to all information of which management is aware that is relevant to the preparation of the financial statements such as records, documentation and other matters;
- providing the C&AG with additional information and explanations needed for his audit;
- providing the C&AG with unrestricted access to persons within the Arts Council England from whom the auditor determines it necessary to obtain audit evidence;
- ensuring such internal controls are in place as deemed necessary to enable the preparation of financial statement to be free from material misstatement, whether due to fraud or error;
- ensuring that the financial statements give a true and fair view and are prepared in accordance with Secretary of State directions made under the National Lottery etc Act 1993;
- ensuring that the annual report, which includes the Remuneration and Staff Report, is prepared in accordance with Secretary of State directions made under the National Lottery etc Act 1993; and

 assessing the Arts Council England's ability to continue as a going concern, disclosing, as applicable, matters related to going concern and using the going concern basis of accounting unless the Trustees and Chief Executive anticipate that the services provided by the Arts Council England will not continue to be provided in the future.

Auditor's responsibilities for the audit of the financial statements

My responsibility is to audit, certify and report on the financial statements in accordance with the National Lottery etc Act 1993.

My objectives are to obtain reasonable assurance about whether the financial statements as a whole are free from material misstatement, whether due to fraud or error, and to issue a certificate that includes my opinion. Reasonable assurance is a high level of assurance but is not a guarantee that an audit conducted in accordance with ISAs (UK) will always detect a material misstatement when it exists. Misstatements can arise from fraud or error and are considered material if, individually or in the aggregate, they could reasonably be expected to influence the economic decisions of users taken on the basis of these financial statements.

Extent to which the audit was considered capable of detecting non-compliance with laws and regulations including fraud

I design procedures in line with my responsibilities, outlined above, to detect material misstatements in respect of noncompliance with laws and regulations, including fraud. The extent to which my procedures are capable of detecting noncompliance with laws and regulations, including fraud is detailed below.

Identifying and assessing potential risks related to non-compliance with laws and regulations, including fraud

In identifying and assessing risks of material misstatement in respect of non-compliance with laws and regulations, including fraud, I:

- considered the nature of the sector, control environment and operational performance including the design of the Arts Council England's accounting policies, and key performance indicators.
- inquired of management, the Arts Council England's head of internal audit and those charged with governance, including obtaining and reviewing supporting documentation relating to the Arts Council England's policies and procedures on:
 - identifying, evaluating and complying with laws and regulations;
 - detecting and responding to the risks of fraud; and
 - the internal controls established to mitigate risks related to fraud or noncompliance with laws and regulations including the Arts Council England's controls relating to the Arts Council England's compliance with the National Lottery etc Act 1993 and Managing Public Money;
- inquired of management, the Arts Council England's head of internal audit and those charged with governance whether:
 - they were aware of any instances of non-compliance with laws and regulations;
 - they had knowledge of any actual, suspected, or alleged fraud;

 discussed with the engagement team regarding how and where fraud might occur in the financial statements and any potential indicators of fraud.

As a result of these procedures, I considered the opportunities and incentives that may exist within the Arts Council England for fraud and identified the greatest potential for fraud in the following areas: posting of unusual journals, complex transactions, bias in management estimates, and grant expenditure. In common with all audits under ISAs (UK), I am also required to perform specific procedures to respond to the risk of management override.

I obtained an understanding of the Arts Council England's framework of authority and other legal and regulatory frameworks in which the Arts Council England operates. I focused on those laws and regulations that had a direct effect on material amounts and disclosures in the financial statements or that had a fundamental effect on the operations of the Arts Council England. The key laws and regulations I considered in this context included the National Lottery etc Act 1993, and Managing Public Money.

Audit response to identified risk

To respond to the identified risks resulting from the above procedures:

- I reviewed the financial statement disclosures and testing to supporting documentation to assess compliance with provisions of relevant laws and regulations described above as having direct effect on the financial statements;
- I enquired of management, the Performance and Audit Committee and in-house legal counsel concerning actual and potential litigation and claims;

- I reviewed minutes of meetings of those charged with governance and the National Council and internal audit reports;
- in addressing the risk of fraud through management override of controls, I tested the appropriateness of journal entries and other adjustments; assessed whether the judgements on estimates are indicative of a potential bias; and evaluated the business rationale of any significant transactions that are unusual or outside the normal course of business; and
- I tested a sample of grant expenditure to gain assurance that grants had been spent on the intended purposes

I communicated relevant identified laws and regulations and potential risks of fraud to all engagement team members and remained alert to any indications of fraud or non-compliance with laws and regulations throughout the audit.

A further description of my responsibilities for the audit of the financial statements is located on the Financial Reporting Council's website at:

www.frc.org.uk/auditorsresponsibilities. This description forms part of my certificate.

Other auditor's responsibilities

I am required to obtain evidence sufficient to give reasonable assurance that the expenditure and income recorded in the financial statements have been applied to the purposes intended by Parliament and the financial transactions recorded in the financial statements conform to the authorities which govern them.

I communicate with those charged with governance regarding, among other matters, the planned scope and timing of the audit and significant audit findings, including any significant deficiencies in internal control I identify during my audit.

Report

I have no observations to make on these financial statements.

Gareth Davies Comptroller and Auditor General 26 June 2023

National Audit Office

157–197 Buckingham Palace Road Victoria London SW1W 9SP

Statement of comprehensive net expenditure for the year ended 31 March 2023

Income

Share of proceeds from the National Lottery Distribution Fund

• Note: 2

• 31 March 2023 £000: 246,755

• 31 March 2022 £000: 252,290

Investment returns on the Distribution Fund

• Note: 2

• 31 March 2023 £000: 4,952

• 31 March 2022 £000: 357

Total

• 31 March 2023 £000: 251,707

• 31 March 2022 £000: 252,647

Other income

- Note: 3
- 31 March 2023 £000: 1,095
- 31 March 2022 £000: 629

Total income

- 31 March 2023 £000: 252,802
- 31 March 2022 £000: 253,276

Expenditure

Grant expenditure:

Grant commitments made in the year

- 31 March 2023 £000: 428,375
- 31 March 2022 £000: 257,027

Less: lapsed and revoked commitments

- 31 March 2023 £000: (1,121)
- 31 March 2022 £000: (8,574)

Net grant commitments

- Note: 10
- 31 March 2023 £000: 427,254
- 31 March 2022 £000: 248,453

Other expenditure:

Invoiced Arts expenditure

- 31 March 2023 £000: 1,069
- 31 March 2022 £000: 453

Costs apportioned from Grant-in-Aid accounts

- Note: 6
- 31 March 2023 £000: 18,859
- 31 March 2022 £000: 15,907

Total expenditure

• 31 March 2023 £000: 447,182

• 31 March 2022 £000: 264,813

Total comprehensive expenditure for the year ended 31 March

• 31 March 2023 £000: (194,380)

• 31 March 2022 £000: (11,537)

All income and expenditure disclosed above relates to continuing activities. The notes on pages 327-382 form part of these accounts

Statement of financial position as at 31 March 2023

Current Assets:

Trade and other receivables

• Note: 9

• 31 March 2023 £000s: 9

• 31 March 2022 £000s: 154

Investments: balance in the National Lottery Distribution Fund

• Note: 2

• 31 March 2023 £000s: 210,799

• 31 March 2022 £000s: 193,770

Cash and cash equivalents

• Note: 14

• 31 March 2023 £000s: 962

• 31 March 2022 £000s: 11,691

Total current assets

• 31 March 2023 £000s: 211,770

• 31 March 2022 £000s: 205,615

Current Liabilities

Grant liabilities due within one year

• Note: 10

• 31 March 2023 £000s: 191,274

• 31 March 2022 £000s: 185,497

Trade and other payables

• Note: 11

• 31 March 2023 £000s: 108

• 31 March 2022 £000s: 172

Due to Grant-in-Aid accounts

• Note: 19e

• 31 March 2023 £000s: 5,195

• 31 March 2022 £000s: 7,329

Total current liabilities

• 31 March 2023 £000s: 196,577

• 31 March 2022 £000s: 192,998

Net current assets

• 31 March 2023 £000s: 15,193

• 31 March 2022 £000s: 12,617

Non-Current Liabilities

Grant liabilities due in more than one year

• Note: 10

• 31 March 2023 £000s: 228,282

• 31 March 2022 £000s: 31,326

Net Liabilities

- 31 March 2023 £000s: (213,089)
- 31 March 2022 £000s: (18,709)

Equity

General reserve

• 31 March 2023 £000s: (213,089)

• 31 March 2022 £000s: (18,709)

Total

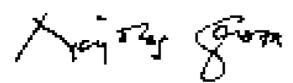
• 31 March 2023 £000s: (213,089)

• 31 March 2022 £000s: (18,709)

The notes on pages 327-382 form part of these accounts.

Work Har

Dr Darren Henley CBE Chief Executive 21 June 2023



Sir Nicholas Serota CH Chair 21 June 2023

Statement of cash flows for the year ended 31 March 2023

Cash Flows from Operating Activities

Funds received from the National Lottery Distribution Fund

• Note: 2

2022/23 £000s: 234,678
2021/22 £000s: 269,440

Other cash receipts

2022/23 £000s: 1,240
2021/22 £000s: 515

Grants paid

• Note: 10

• 2022/23 £000s: (224,521)

• 2021/22 £000s: (248,116)

Cash paid to Grant-in-Aid accounts

• 2022/23 £000s: (20,993)

• 2021/22 £000s: (10,065)

Other cash payments

• 2022/23 £000s: (1,134)

• 2021/22 £000s: (952)

Net cash inflow/(outflow) from operating activities

• Note: 12

2022/23 £000s: (10,730)2021/22 £000s: 10,822

Net increase/(decrease) in cash and cash equivalents

• Note: 13/14

• 2022/23 £000s: (10,730)

• 2021/22 £000s: 10,822

Cash and cash equivalents at beginning of period

• 2022/23 £000s: 11,692

• 2021/22 £000s: 870

Cash and cash equivalents at end of period

• 2022/23 £000s: 962

• 2021/22 £000s: 11,692

The notes on pages 327-382 form part of these accounts.

Statement of changes in equity for the year ended 31 March 2023

Closing reserve position 31 March

• General Reserve 2022/23 £000s: (18,710)

Fair Value Reserve 2022/23 £000s: –

Total Reserves 2022/23 £000s: (18,710)

• Total Reserves 2021/22 £000s: (7,172)

Transferred (to)/from the statement of comprehensive net expenditure

- General Reserve 2022/23 £000s: (194,380)
- Fair Value Reserve 2022/23 £000s: –
- Total Reserves 2022/23 £000s: (194,380)
- Total Reserves 2021/22 £000s: (11,538)

Closing reserve position 31 March

- General Reserve 2022/23 £000s: (213,090)
- Fair Value Reserve 2022/23 £000s: –
- Total Reserves 2022/23 £000s: (213,090)
- Total Reserves 2021/22 £000s: (18,710)

The notes on pages 327-382 form part of these accounts.

Notes to the Lottery distribution accounts

1. Accounting policies

1a. Basis of preparation

We have prepared these accounts in accordance with the National Lottery etc Act 1993 (as amended) and directions issued thereunder by the Secretary of State for Culture, Media and Sport with the consent of HM Treasury and the 2022/23 Government Financial Reporting Manual (FReM) issued by HM Treasury. The accounting policies contained in the FReM apply International Financial Reporting Standards (IFRS) as adapted or interpreted for the public sector context.

Where the FReM permits a choice of accounting policy, the accounting policy which is judged to be the most appropriate for the particular circumstances of the Arts Council Lottery distribution accounts for the purpose of giving a true and fair view has been selected. The particular policies adopted by the Arts Council Lottery distribution accounts are described below. They have been applied consistently in dealing with items that are considered material to the accounts.

Arts Council England continues to adopt the going concern concept in the preparation of the Lottery accounts. Grant commitments for future years have been entered into after taking account of income projections provided by the Gambling Commission. Arts Council England assumes that the Lottery will continue to operate and the transfer of operations from Camelot to Allwyn will have no material impact on Lottery income.

Last year the Statement of Financial Position showed a deficit of £19 million. This year the position has moved to a deficit of £213 million. The reason for this is that, unlike Grant-in-Aid, the full amount of Lottery grant commitments is shown in the accounts in the year when the commitment is made. In 2022/23 we entered into our new four-year investment round, which meant those National Portfolio Organisations which are being funded through the Lottery distribution accounts showed the full four-year commitment in 2022/23 of £428 million, for activity and payments which will take place over the period 2022-26. The deficit showing at the end of 2022/23 will gradually reduce over the next four years as we make payments against the grants that were committed in 2022/23.

The accounts are prepared on a historic cost basis. Separate accounts have been prepared for the activities funded from Grant-in-Aid, in accordance with the directions issued by the Secretary of State. Full consolidated accounts have not been prepared.

1b. Recognition of income and expenditure

All income and expenditure are accounted for on a receivable and payable basis. Income from the National Lottery is recognised in the Accounts when information is provided to Arts Council England by the NLDF. Grant commitments are recognised as expenditure in the Accounts when the offer is

made to the grant applicants. Grant commitments payable within one year of the balance sheet date are recognised in the balance sheet as current liabilities. Those payable more than one year from the balance sheet date are shown as grant commitments over one year. Other expenditure is recognised in the Accounts when goods and services have been received or when there is a contractual obligation to pay.

1c. National Lottery Distribution Fund

Balances held in the National Lottery Distribution Fund remain under the stewardship of the Secretary of State for Culture, Media and Sport. However, the share of these balances attributable to Arts Council England is as shown in the accounts and, at the date of the statement of financial position, has been notified by the Secretary of State for Culture, Media and Sport as being available for distribution by Arts Council England for current and future commitments.

1d. Taxation

Arts Council England, as a registered charity (1036733), is considered to pass the tests set out in paragraph 1, schedule 6 of the Finance Act 2010 and therefore it meets the definition of a charitable trust for UK income tax purposes.

Accordingly, the charity is potentially exempt from taxation in respect of income or capital gains received within categories covered by part 10 of the Income Tax Act 2007 or section 256 of the Taxation of Chargeable Gains Act 1992, to the extent that such income or gains are applied exclusively to charitable purposes. No tax charge has arisen in the year.

1e. Pensions

We provide a defined benefit pension scheme for our employees (the Arts Council Retirement Plan 1994) and are a participating employer in the West Yorkshire Pension Fund.

The Arts Council Retirement Plan is a multiemployer scheme and we cannot identify our share of the underlying assets and liabilities. As the Scheme does not monitor individual asset shares, there's no consistent reliable way of allocating the assets between employers. We have therefore accounted for this scheme as if it were a defined contribution scheme, in accordance with Charities SORP (FRS102), with the costs of the scheme being charged to the statement of financial activities. The West Yorkshire Pension Fund is also a multiemployer scheme, but, as a local government pension scheme, we are able to identify our share of the underlying assets and liabilities and have therefore accounted for this scheme in line with Charities SORP (FRS102).

All pensions adjustments are charged through the Grant-in-Aid accounts and recharged to the Lottery distribution accounts.

In order to meet the pension auto enrolment requirements, we also provide a defined contribution scheme for staff who are automatically enrolled (via The People's Pension).

1f. Apportioned costs

Arts Council England incurs indirect costs, which are shared between activities funded from Grant-in-Aid and activities funded from the National Lottery. We are required to apportion indirect costs properly between the two areas in accordance with good accounting practice. There is no material impact on the recharge to Lottery were IFRS a requirement for adoption for the Grant-in-Aid accounts.

1g. Financial instruments

In accordance with the Lottery accounts direction, realised profits and losses on investments are recognised within the Statement of Comprehensive Net Expenditure (SoCNE).

1h. Policy on reserves

Reserves held within the Lottery distribution accounts represent the difference between the amount allocated to Arts Council England and the amount committed.

2. National Lottery Distribution Fund

Balance at 1 April

2022/23 £000s: 193,7702021/22 £000s: 210,563

Share of proceeds from the National Lottery Distribution Fund

2022/23 £000s: 246,7552021/22 £000s: 252,290

Investment returns on the Distribution Fund

2022/23 £000s: 4,952
2021/22 £000s: 357

Cash drawn down

2022/23 £000s: (234,678)2021/22 £000s: (269,440)

Balance at 31 March

2022/23 £000s: 210,799
2021/22 £000s: 193,770

The balance in the National Lottery Distribution Fund at 31 March 2023 is based on the interim certificate issued by DCMS.

3. Other income

Grants and Sponsorship Received

Other central Government bodies

• 2022/23 £000s: -

• 2021/22 £000s: 50

Public Corporations

• 2022/23 £000s: 800

• 2021/22 £000s: -

Sundry

2022/23 £000s: 295
2021/22 £000s: 579

Total

2022/23 £000s: 1,095
2021/22 £000s: 629

Grants, sponsorship and donations are analysed as follows:

Other Central Government Bodies

Historic England

• 2022/23 £000s: -

• 2021/22 £000s: 50

Public Corporations

Nesta Arts and Culture LLP

• 2022/23 £000s: 800

• 2021/22 £000s: -

Sundry

Freelands Foundation

2022/23 £000s: 2162021/22 £000s: 540

Public Corporations

Other grants, sponsorship and donations

2022/23 £000s: 792021/22 £000s: 39

Total

2022/23 £000s: 1,0952021/22 £000s: 629

4. Staff costs

No operating costs are directly charged to the Lottery accounts; all costs are initially charged to Grant-in-Aid and then recharged to the Lottery accounts based on the amount of time spent on Lottery-related activities. These are disclosed in Note 6 below.

5. Pensions

Arts Council England are a participating employer in the Arts Council Retirement Plan (1994) and the West Yorkshire Pension Fund (WYPF) and also contribute to a group personal pension arrangement.

All transactions generated as a result of the FRS102 report are charged initially to the Grant-in-Aid accounts. The costs are then recharged across to the Lottery accounts in the same ratio as other salary costs. This ensures that both Grant-in-Aid and Lottery are correctly charged with their proportion of the overall pension charges. However, the assets and liabilities of the West Yorkshire Pension Fund are shown only in the Grant-in-Aid accounts.

6. Costs apportioned from Arts Council England Grant-in-Aid accounts

Staff costs

2022/23 £000s: 14,4532021/22 £000s: 11,493

Indirect staff costs

2022/23 £000s: 62
2021/22 £000s: 146

Premises

2022/23 £000s: 1,0192021/22 £000s: 1,050

Supplies and services

2022/23 £000s: 1,9752021/22 £000s: 1,873

Travel and Subsistence

• 2022/23 £000s: 251

• 2021/22 £000s: 103

Professional Fees

• 2022/23 £000s: 496

• 2021/22 £000s: 758

Central Costs

• 2022/23 £000s: 147

• 2021/22 £000s: 182

Other Recharges - contribution to Capital

• 2022/23 £000s: 457

• 2021/22 £000s: 302

Total

• 2022/23 £000s: 18,860

• 2021/22 £000s: 15,907

Corporate governance costs included above

• 2022/23 £000s: 1,242

• 2021/22 £000s: 648

7. (Decrease)/Increase in Lottery funds

Stated after charging:

(a) Auditors' remuneration

• 2022/23 £000s: 65

• 2021/22 £000s: 64

(b) Staff travel, subsistence and hospitality

• 2022/23 £000s: 251

• 2021/22 £000s: 103

The fee for the statutory audit in 2022/23 is £65,000 (2021/22: £64,375). There were no fees payable to the auditors for non-audit services.

8. Non-current assets

Lottery accounts are charged their share of the depreciation of assets employed across all Arts Council activities. All tangible fixed assets are recognised on the Grant-in-Aid balance sheet and it is not possible to allocate them across accounts.

9. Receivables

Prepayments and accrued income

- 31 March 2023 £000s: -
- 31 March 2022 £000s: –

Other receivables

- 31 March 2023 £000s: 9
- 31 March 2022 £000s: 154

Provision for doubtful debts

- 31 March 2023 £000s: -
- 31 March 2022 £000s: -

Total

- 31 March 2023 £000s: 9
- 31 March 2022 £000s: 154

10. Grant commitments

Prior to 2014/15, commitments accounted for were limited to those where there had been written acceptance from the grant recipient.

In line with the 2014/15 Lottery Directions, issued by the Secretary of State, commitments are now accounted for when the decision to award grants has been made and communicated to the grant recipient.

Grant liabilities brought forward

• 31 March 2023 £000s: 216,823

• 31 March 2022 £000s: 216,485

Grant commitments made

• 31 March 2023 £000s: 428,375

• 31 March 2022 £000s: 257,028

Less: lapsed and revoked commitments

• 31 March 2023 £000s: (1,121)

• 31 March 2022 £000s: (8,574)

Grant liabilities paid

• 31 March 2023 £000s: (224,521)

• 31 March 2022 £000s: (248,116)

Balance of grant liabilities outstanding carried forward

• 31 March 2023 £000s: 419,556

• 31 March 2022 £000s: 216,823

Ageing of Grant Liabilities:

2021/22

31 March 2023 £000s: N/A

• 31 March 2022 £000s: 185,496

2022/23

- 31 March 2023 £000s: 191,274
- 31 March 2022 £000s: 19,496

2023/24

- 31 March 2023 £000s: 121,026
- 31 March 2022 £000s: 11,831

2024/25

• 31 March 2023 £000s: 106,852

2025/26

• 31 March 2023 £000s: 404

Total

- 31 March 2023 £000s: 419,556
- 31 March 2022 £000s: 216,823

11. Current liabilities

Trade payables

- 31 March 2023 £000s: 95
- 31 March 2022 £000s: 159

Other payables

- 31 March 2023 £000s: 13
- 31 March 2022 £000s: 13

Total

- 31 March 2023 £000s: 108
- 31 March 2022 £000s: 172

12. Cash flow reconciliation

Reconciliation of Operating Surplus/(Deficit) to Net Cash Flow from Operating Activities

Operating surplus

• 2022/23 £000s: (194,380)

• 2021/22 £000s: (11,538)

Decrease in receivables and prepayments

• 2022/23 £000s: (16,884)

• 2021/22 £000s: 16,679

Decrease in payables

• 2022/23 £000s: 200,535

• 2021/22 £000s: 5,680

Net cash inflow/(outflow)

• 2022/23 £000s: (10,729)

• 2021/22 £000s: 10,821

13. Reconciliation of net cash flow to movement in funds

Increase/(decrease) in cash and cash equivalents in the year

• 2022/23 £000s: (10,729)

• 2021/22 £000s: 10,821

Funds at 1 April

• 2022/23 £000s: 11,691

• 2021/22 £000s: 870

Funds at 31 March

• 2022/23 £000s: 962

• 2021/22 £000s: 11,691

14. Cash and cash equivalents

Cash at bank and cash equivalents

• 1 April 2022 £000s: 11,691

• Cash Flow £000s: (10,729)

• 31 March 2023 £000s: 962

Total

1 April 2022 £000s: 11,691

• Cash Flow £000s: (10,729)

• 31 March 2023 £000s: 962

15. Leases

There were no commitments under non-cancellable operating leases at 31 March 2023 (31 March 2022: £nil).

16. Capital commitments

There were no contracted capital commitments as at 31 March 2023 (31 March 2022: £nil).

17. Charges on assets

Since January 2018, the standard conditions for Grant-in-Aid and Lottery capital grants for building projects of between £500,000 and £5 million give the Arts Council the option to seek security over land or buildings to prevent the assets being sold, mortgaged or put to an alternative use without the Arts Council's consent. For grants below £1 million, Arts Council England would request a deed of covenant and restriction on title. For grants above £1 million, Arts Council England would register a legal charge over the asset.

18. Reconciliation of transactions with delegate body

18a. National foundation for youth music

The National Foundation for Youth Music (NFYM) is a delegate body of Arts Council England in distributing Lottery funds. Transactions in these accounts relating to this delegation reconcile to transactions in the accounts of NFYM as follows:

Transactions in Arts Council England Accounts:

Grant commitments in the year

• 2022/23 £000s: 28,953

• 2021/22 £000s: 9,651

NFYM payables balance as at 31 March

• 2022/23 £000s: 28,953

• 2021/22 £000s: 9,651

This Reconciles to NFYM's Accounts for the Year Ended 31 March as Follows:

Balance at 1 April

• 2022/23 £000s: 3,272

• 2021/22 £000s: 4,310

Incoming Funds:

Arts Council England grant

• 2022/23 £000s: 9,651

• 2021/22 £000s: 9,651

other funds

2022/23 £000s: 2,7622021/22 £000s: 3,703

Outgoing Funds:

grant expenditure

2022/23 £000s: (10,493)2021/22 £000s: (12,448)

other expenditure

2022/23 £000s: (2,373)2021/22 £000s: (1,944)

Balance at 31 March

2022/23 £000s: 2,8192021/22 £000s: 3,272

Arts Council England receivables balance as at 31 March

2022/23 £000s: 28,9532021/22 £000s: 9,651

The 2022/23 figures were unaudited at the date of signing these accounts. The 2021/22 figures have been adjusted to reflect the audited accounts.

18b. Victoria and Albert Museum (V&A)

The Victoria and Albert Museum (V&A) is a delegate body of Arts Council England in distributing Lottery funds.

Transactions in these accounts relating to this delegation reconcile to transactions in the accounts of V&A as follows:

Transactions in Arts Council England Accounts:

Grant commitments in the year

• 2022/23 £000s: -

• 2021/22 £000s: 750

V&A payables balance as at 31 March

• 2022/23 £000s: 188

• 2021/22 £000s: 1,050

This Reconciles to V&A's Accounts for the Year Ended 31 March as Follows:

Balance at 1 April

• 2022/23 £000s: -

• 2021/22 £000s: -

Incoming Funds:

Arts Council England grant

• 2022/23 £000s: 846

• 2021/22 £000s: 638

other funds

• 2022/23 £000s: 232

• 2021/22 £000s: 115

Outgoing Funds:

grant expenditure

• 2022/23 £000s: (1,035)

• 2021/22 £000s: (592)

other expenditure

2022/23 £000s: (43)2021/22 £000s: (16)

Balance at 31 March

• 2022/23 £000s: -

• 2021/22 £000s: -

Arts Council England receivables balance as at 31 March

2022/23 £000s: 1882021/22 £000s: 1,050

The 2022/23 figures were unaudited at the date of signing these accounts. The 2021/22 figures have been adjusted to reflect the audited accounts.

18c. UK Community Foundations (UKCF)

UK Community Foundations (UKCF) is a delegate body of Arts Council England in distributing Lottery funds. Transactions in these accounts relating to this delegation reconcile to transactions in the accounts of UKCF as follows:

Transactions in Arts Council England Accounts:

Grant commitments in the year

2022/23 £000s: -

• 2021/22 £000s: 5,000

UKCF payables balance as at 31 March

2022/23 £000s: 502021/22 £000s: 50

This Reconciles to UKCF's Accounts for the Year Ended 31 March as Follows:

Balance at 1 April

• 2022/23 £000s: 60

• 2021/22 £000s: -

Incoming Funds:

Arts Council England grant

• 2022/23 £000s: -

• 2021/22 £000s: 4,950

other funds

• 2022/23 £000s: 88

• 2021/22 £000s: -

Outgoing Funds:

grant expenditure

• 2022/23 £000s: -

• 2021/22 £000s: (4,500)

other expenditure

• 2022/23 £000s: (111)

• 2021/22 £000s: (390)

Balance at 31 March

• 2022/23 £000s: 37

• 2021/22 £000s: 60

Arts Council England receivables balance as at 31 March

• 2022/23 £000s: 50

• 2021/22 £000s: 50

The 2022/23 figures were unaudited at the date of signing these accounts. The 2021/22 figures have been adjusted to reflect the audited accounts.

18d. Creative Kernow Ltd

Creative Kernow Ltd is a delegate body of Arts Council England in distributing Lottery funds.

Transactions Recorded in the Accounts:

Opening grant creditor balance as at 01 April

• 2022/23 £000s: -

Grant commitment in the year

• 2022/23 £000s: 650

Grant payments in the year

• 2022/23 £000s: -

Closing grant creditor balance as at 31 March

• 2022/23 £000s: 650

18e. Cause4 Ltd

Cause4 Ltd is a delegate body of Arts Council England in distributing Lottery funds.

Transactions Recorded in the Accounts:

Opening grant creditor balance as at 1 April

• 2022/23 £000s: -

Grant commitment in the year

• 2022/23 £000s: 1,528

Grant payments in the year

• 2022/23 £000s: (127)

Closing grant creditor balance as at 31 March

• 2022/23 £000s: 1,401

19. Financial instruments

Cash requirements for Lottery expenditure are met by drawing down against weekly forecasts of need from the balances held on behalf of the Arts Council by the National Lottery Distribution Fund. At 31 March 2022 the fund balance was £194 million. This had increased to £211 million by 31 March 2023, at which point there were £420 million of grant commitments yet to be paid out.

In budgeting for current expenditure, the Arts Council balances the anticipated outflow of cash payments against grant commitments along with forward forecasts of Lottery income provided by the Department for Culture, Media and Sport. This means that the Arts Council is exposed to little immediate credit, liquidity or market risk.

19a. Liquidity risk

In 2022/23, 99.57 per cent of Arts Council England's income derived from the National Lottery and the investment returns from the balances held with the National Lottery Distribution Fund.

At the balance sheet date, Arts Council England had net assets of:

• £000s: (213,090)

We are not exposed to significant liquidity risks, and are satisfied that we have sufficient current liquid resources to cover our projected payments of £191 million over the next financial year.

Liquid Assets as at 31 March 2023:

Market value of National Lottery Distribution Fund investments

• £000s: 210,799

Cash and cash equivalents

• £000s: 962

19b. Interest rate risk

In accordance with the National Lottery Act 1998, National Lottery income receivable by Arts Council England is passed by the National Lottery Distribution Fund to the Commissioners for the Reduction of National Debt who invest the income in a narrow band of low-risk assets such as government bonds and cash. Arts Council England has no control over the investment of funds on their behalf. The management of the National Lottery Distribution Fund meets with representatives of the Commissioners for the Reduction of National Debt on a regular basis to manage the risks associated with the investment of these monies.

At the balance sheet date, the market value of the Arts Council's share of the National Lottery Distribution Fund was £210,798,681.

2022/23

Fund Balance: 210,799

• Investment Return £000s: 4,952

Average Return: 2.32%

• Proportion of Total Income: 1.96%

2021/22

• Fund Balance: 193,770

Investment Return £000s: 357

Average Return: 0.19%

Proportion of Total Income: 0.14%

2020/21

• Fund Balance: 210,563

Investment Return £000s: 148

Average Return: 0.10%

Proportion of Total Income: 0.06%

2019/20

• Fund Balance: 256,637

• Investment Return £000s: 1,199

• Average Return: 0.72%

Proportion of Total Income: 0.48%

2018/19

• Fund Balance: 282,630

Investment Return £000s: 1,144

• Average Return: 0.67%

Proportion of Total Income: 0.51%

2017/18

• Fund Balance: 298,105

Investment Return £000s: 660

• Average Return: 0.35%

Proportion of Total Income: 0.29%

2016/17

• Fund Balance: 314,514

Investment Return £000s: 741

• Average Return: 0.34%

Proportion of Total Income: 0.32%

2015/16

Fund Balance: 334,285

Investment Return £000s: 1,095

Average Return: 0.50%

Proportion of Total Income: 0.41%

2014/15

Fund Balance: 325,697

Investment Return £000s: 1,101

Average Return: 0.50%

Proportion of Total Income: 0.40%

2013/14

• Fund Balance: 286,613

Investment Return £000s: 1,083

• Average Return: 0.50%

Proportion of Total Income: 0.47%

2012/13

• Fund Balance: 282,192

Investment Return £000s: 1,445

• Average Return: 0.78%

• Proportion of Total Income: 0.53%

Cash balances which are drawn down by Arts Council England from the National Lottery Distribution Fund to pay grant commitments and operating costs are held in an instant access variable rate bank account, which carried an interest rate of 0.22 per cent below base rate until 1 September 2019. With effect from 1 September 2019, our banking facility has been transferred to the Government Banking Service. This means that we no longer receive any interest on current account deposits.

The cash balance at the year end was £961,765.41.

19c. Foreign currency risk

Our exposure to foreign currency risk is not significant as less than 1 per cent of transactions by value are processed in currencies other than sterling.

19d. Financial assets by category

Receivables Due Within One Year

Accrued income

- 2022/2023 £000s: -
- 2021/2022 £000s: -

Other receivables

- 2022/2023 £000s: 9
- 2021/2022 £000s: 154

Total

- 2022/2023 £000s: 9
- 2021/2022 £000s: 154

Investments

National Lottery Distribution Fund

- 2022/2023 £000s: 210,799
- 2021/2022 £000s: 193,770

Cash and Cash Equivalents

Cash and cash equivalents

- 2022/2023 £000s: 962
- 2021/2022 £000s: 11,691

Total financial assets

• 2022/2023 £000s: 211,770

• 2021/2022 £000s: 205,615

19e. Financial liabilities by category

Trade payables

• 2022/2023 £000s: 95

• 2021/2022 £000s: 159

Other payables

• 2022/2023 £000s: 13

• 2021/2022 £000s: 13

Due to Arts Council Grant-in-Aid accounts

• 2022/2023 £000s: 5,195

• 2021/2022 £000s: 7,329

Grant payables falling due within one year

• 2022/2023 £000s: 191,274

• 2021/2022 £000s: 185,497

Grant payables falling due over one year

• 2022/2023 £000s: 228,282

• 2021/2022 £000s: 31,326

Total financial liabilities

• 2022/2023 £000s: 424,859

• 2021/2022 £000s: 224,324

Included within the financial liabilities are amounts such as grants outstanding and deferred income.

20. Related parties

20a. Council members

We maintain publicly available registers in which council members declare their interests, including any direct interests in grant applications made to, and commercial relationships with, the Arts Council. The declared interests in grant recipients along with amounts awarded for the year ended 31 March 2023 are detailed below.

Council Member: Sir Nicholas Serota CH

- Grants for the Year Ended 31 March 2023 £000s: –
- Balance Unpaid as at 31 March 2023 £000s: 135
- Payments Received as at 31 March 2023 £000s: –
- Organisation: Tate Gallery
- Relationship Type: Other: Advisor/ Consultant/Curator
- Grants for the Year Ended 31 March 2023 £000s: 30
- Balance Unpaid as at 31 March 2023 £000s: 3
- Payments Received as at 31 March 2023 £000s: –
- Organisation: Tate Liverpool
- Relationship Type: Other: Advisor/ Consultant/Curator
- Grants for the Year Ended 31 March 2023 £000s: 30
- Balance Unpaid as at 31 March 2023 £000s: 3
- Payments Received as at 31 March 2023 £000s: –
- Organisation: Yorkshire Youth and Music
- Relationship Type: Family Member is employee

Council Member: Andrew Miller MBE

- Grants for the Year Ended 31 March 2023 £000s: 700
- Balance Unpaid as at 31 March 2023 £000s: 490
- Payments Received as at 31 March 2023 £000s: –
- Organisation: Coventry City of Culture Trust
- Relationship Type: Advisor/Consultant
- Grants for the Year Ended 31 March 2023 £000s: 2,307
- Balance Unpaid as at 31 March 2023 £000s: 2,307
- Payments Received as at 31 March 2023 £000s: –
- Organisation: Graeae Theatre Company Ltd
- Relationship Type: Advisor/Consultant
- Grants for the Year Ended 31 March 2023 £000s: –
- Balance Unpaid as at 31 March 2023 £000s: 5
- Payments Received as at 31 March 2023 £000s: –
- Organisation: Independent Cinema Office
- Relationship Type: Office Advisor/Consultant
- Grants for the Year Ended 31 March 2023 £000s: 1,281
- Balance Unpaid as at 31 March 2023 £000s: 1,281
- Payments Received as at 31 March 2023 £000s: –
- Organisation: Royal Shakespeare Company
- Relationship Type: Trustee and Governor
- Grants for the Year Ended 31 March 2023 £000s: –
- Balance Unpaid as at 31 March 2023 £000s: 334
- Payments Received as at 31 March 2023 £000s: –
- Organisation: Shape Arts
- Relationship Type: Advisor/Consultant

- Grants for the Year Ended 31 March 2023 £000s: 307
- Balance Unpaid as at 31 March 2023 £000s: 307
- Payments Received as at 31 March 2023 £000s: –
- Organisation: Tete a Tete
- Relationship Type: Advisor/Consultant
- Grants for the Year Ended 31 March 2023 £000s: 446
- Balance Unpaid as at 31 March 2023 £000s: 446
- Payments Received as at 31 March 2023 £000s: –
- Organisation: The Audience Agency
- Relationship Type: Advisor/Consultant
- Grants for the Year Ended 31 March 2023 £000s: –
- Balance Unpaid as at 31 March 2023 £000s: 50
- Payments Received as at 31 March 2023 £000s: -
- Organisation: The Clore Leadership Programme
- Relationship Type: Advisor/Consultant
- Grants for the Year Ended 31 March 2023 £000s: 4,000
- Balance Unpaid as at 31 March 2023 £000s: 4,587
- Payments Received as at 31 March 2023 £000s: -
- Organisation: The Space
- Relationship Type: Board Member and Advisor/Consultant

Council Member: David Bryan CBE

- Grants for the Year Ended 31 March 2023 £000s: –
- Balance Unpaid as at 31 March 2023 £000s: 225
- Payments Received as at 31 March 2023 £000s: –
- Organisation: Battersea Arts Centre
- Relationship Type: Chair of organisation

- Grants for the Year Ended 31 March 2023 £000s: 507
- Balance Unpaid as at 31 March 2023 £000s: 507
- Payments Received as at 31 March 2023 £000s: –
- Organisation: Creative Lives Charity Limited
- Relationship Type: Chair of organisation

Council Member: Elisabeth Murdoch CBE

- Grants for the Year Ended 31 March 2023 £000s: 650
- Balance Unpaid as at 31 March 2023 £000s: 650
- Payments Received as at 31 March 2023 £000s: –
- Organisation: a-n The Artists Information Company
- Relationship Type: Freelands Foundation Organisation
- Grants for the Year Ended 31 March 2023 £000s: 489
- Balance Unpaid as at 31 March 2023 £000s: 489
- Payments Received as at 31 March 2023 £000s: –
- Organisation: Artcore
- Relationship Type: Freelands Foundation Organisation
- Grants for the Year Ended 31 March 2023 £000s: 603
- Balance Unpaid as at 31 March 2023 £000s: 603
- Payments Received as at 31 March 2023 £000s: –
- Organisation: Bath Spa University
- Relationship Type: Freelands Foundation Organisation
- Grants for the Year Ended 31 March 2023 £000s: 45
- Balance Unpaid as at 31 March 2023 £000s: 10
- Payments Received as at 31 March 2023 £000s: –
- Organisation: Bernie Grant Centre Partnership
- Relationship Type: Freelands Foundation Organisation

- Grants for the Year Ended 31 March 2023 £000s: 84
- Balance Unpaid as at 31 March 2023 £000s: 84
- Payments Received as at 31 March 2023 £000s: –
- Organisation: Camden Arts Centre
- Relationship Type: Freelands Foundation Organisation
- Grants for the Year Ended 31 March 2023 £000s: 319
- Balance Unpaid as at 31 March 2023 £000s: 319
- Payments Received as at 31 March 2023 £000s: –
- Organisation: Counterpoints Arts
- Relationship Type: Freelands Foundation Organisation
- Grants for the Year Ended 31 March 2023 £000s: 2,489
- Balance Unpaid as at 31 March 2023 £000s: 2,538
- Payments Received as at 31 March 2023 £000s: -
- Organisation: Firstsite Ltd
- Relationship Type: Freelands Foundation Organisation
- Grants for the Year Ended 31 March 2023 £000s: –
- Balance Unpaid as at 31 March 2023 £000s: 5
- Payments Received as at 31 March 2023 £000s: –
- Organisation: Focal Point Gallery
- Relationship Type: Freelands Foundation Organisation
- Grants for the Year Ended 31 March 2023 £000s: –
- Balance Unpaid as at 31 March 2023 £000s: –
- Payments Received as at 31 March 2023 £000s: 216
- Organisation: Freelands Foundation Organisation
- Relationship Type: Founder and Chair
- Grants for the Year Ended 31 March 2023 £000s: 306
- Balance Unpaid as at 31 March 2023 £000s: 306
- Payments Received as at 31 March 2023 £000s: -
- Organisation: Hastings Contemporary
- Relationship Type: Freelands Foundation Organisation

- Grants for the Year Ended 31 March 2023 £000s: 2,739
- Balance Unpaid as at 31 March 2023 £000s: 2,739
- Payments Received as at 31 March 2023 £000s: –
- Organisation: Ikon Gallery
- Relationship Type: Freelands Foundation Organisation
- Grants for the Year Ended 31 March 2023 £000s: –
- Balance Unpaid as at 31 March 2023 £000s: 20
- Payments Received as at 31 March 2023 £000s: –
- Organisation: Institute of International Visual Arts
- Relationship Type: Freelands Foundation Organisation
- Grants for the Year Ended 31 March 2023 £000s: 1,838
- Balance Unpaid as at 31 March 2023 £000s: 1,988
- Payments Received as at 31 March 2023 £000s: –
- Organisation: John Hansard Gallery
- Relationship Type: Freelands Foundation Organisation
- Grants for the Year Ended 31 March 2023 £000s: –
- Balance Unpaid as at 31 March 2023 £000s: 45
- Payments Received as at 31 March 2023 £000s: –
- Organisation: Leeds Museums and Galleries
- Relationship Type: Freelands Foundation Organisation
- Grants for the Year Ended 31 March 2023 £000s: –
- Balance Unpaid as at 31 March 2023 £000s: 6
- Payments Received as at 31 March 2023 £000s: –
- Organisation: MAIA
- Relationship Type: Freelands Foundation Organisation
- Grants for the Year Ended 31 March 2023 £000s: 50
- Balance Unpaid as at 31 March 2023 £000s: 50
- Payments Received as at 31 March 2023 £000s: -
- Organisation: Manchester Metropolitan University
- Relationship Type: Freelands Foundation Organisation

- Grants for the Year Ended 31 March 2023 £000s: 2,726
- Balance Unpaid as at 31 March 2023 £000s: 2,726
- Payments Received as at 31 March 2023 £000s: –
- Organisation: Modern Art Oxford
- Relationship Type: Freelands Foundation Organisation
- Grants for the Year Ended 31 March 2023 £000s: 890
- Balance Unpaid as at 31 March 2023 £000s: 890
- Payments Received as at 31 March 2023 £000s: –
- Organisation: National Art Collections Fund
- Relationship Type: Freelands Foundation Organisation
- Grants for the Year Ended 31 March 2023 £000s: –
- Balance Unpaid as at 31 March 2023 £000s: 4
- Payments Received as at 31 March 2023 £000s: –
- Organisation: Primary
- Relationship Type: Freelands Foundation Organisation
- Grants for the Year Ended 31 March 2023 £000s: 300
- Balance Unpaid as at 31 March 2023 £000s: 300
- Payments Received as at 31 March 2023 £000s: –
- Organisation: Rosetta Art Centre CIO
- Relationship Type: Freelands Foundation Organisation
- Grants for the Year Ended 31 March 2023 £000s: 1,283
- Balance Unpaid as at 31 March 2023 £000s: 1,296
- Payments Received as at 31 March 2023 £000s: –
- Organisation: Serendipity
- Relationship Type: Freelands Foundation Organisation
- Grants for the Year Ended 31 March 2023 £000s: 2,444
- Balance Unpaid as at 31 March 2023 £000s: 2,444
- Payments Received as at 31 March 2023 £000s: –
- Organisation: Sheffield Museums Trust
- Relationship Type: Freelands Foundation Organisation

- Grants for the Year Ended 31 March 2023 £000s: 855
- Balance Unpaid as at 31 March 2023 £000s: 1,435
- Payments Received as at 31 March 2023 £000s: –
- Organisation: Spike Island Artspace Ltd
- Relationship Type: Freelands Foundation Organisation
- Grants for the Year Ended 31 March 2023 £000s: 154
- Balance Unpaid as at 31 March 2023 £000s: 154
- Payments Received as at 31 March 2023 £000s: –
- Organisation: Tannery Arts Limited
- Relationship Type: Freelands Foundation Organisation
- Grants for the Year Ended 31 March 2023 £000s: –
- Balance Unpaid as at 31 March 2023 £000s: 135
- Payments Received as at 31 March 2023 £000s: –
- Organisation: Tate Gallery
- Relationship Type: Freelands Foundation Organisation
- Grants for the Year Ended 31 March 2023 £000s: 30
- Balance Unpaid as at 31 March 2023 £000s: 3
- Payments Received as at 31 March 2023 £000s: -
- Organisation: Tate Liverpool
- Relationship Type: Freelands Foundation Organisation
- Grants for the Year Ended 31 March 2023 £000s: 25
- Balance Unpaid as at 31 March 2023 £000s: 25
- Payments Received as at 31 March 2023 £000s: –
- Organisation: The African Centre
- Relationship Type: Freelands Foundation Organisation
- Grants for the Year Ended 31 March 2023 £000s: 2,768
- Balance Unpaid as at 31 March 2023 £000s: 2,768
- Payments Received as at 31 March 2023 £000s: –
- Organisation: The Hepworth Wakefield
- Relationship Type: Freelands Foundation Organisation

- Grants for the Year Ended 31 March 2023 £000s: –
- Balance Unpaid as at 31 March 2023 £000s: 40
- Payments Received as at 31 March 2023 £000s: –
- Organisation: The Public Catalogue Foundation
- Relationship Type: Freelands Foundation Organisation
- Grants for the Year Ended 31 March 2023 £000s: 382
- Balance Unpaid as at 31 March 2023 £000s: 532
- Payments Received as at 31 March 2023 £000s: –
- Organisation: University of the Arts London
- Relationship Type: Freelands Foundation Organisation
- Grants for the Year Ended 31 March 2023 £000s: –
- Balance Unpaid as at 31 March 2023 £000s: 12
- Payments Received as at 31 March 2023 £000s: –
- Organisation: Whitworth Art Gallery
- Relationship Type: Freelands Foundation Organisation
- Grants for the Year Ended 31 March 2023 £000s: 1,396
- Balance Unpaid as at 31 March 2023 £000s: 1,401
- Payments Received as at 31 March 2023 £000s: –
- Organisation: Wysing Arts Centre
- Relationship Type: Freelands Foundation Organisation

Council Member: Helen Birchenough

- Grants for the Year Ended 31 March 2023 £000s: –
- Balance Unpaid as at 31 March 2023 £000s: 50
- Payments Received as at 31 March 2023 £000s: –
- Organisation: Wiltshire Creative
- Relationship Type: Board Member

Council Member: Jamie Njoku-Goodwin

- Grants for the Year Ended 31 March 2023 £000s: 2,400
- Balance Unpaid as at 31 March 2023 £000s: 2,400
- Payments Received as at 31 March 2023 £000s: –
- Organisation: Glyndebourne Productions Ltd
- Relationship Type: London Philharmonic Orchestra, of which Jamie is Board Director, is the orchestra for Glyndebourne
- Grants for the Year Ended 31 March 2023 £000s: –
- Balance Unpaid as at 31 March 2023 £000s: 8
- Payments Received as at 31 March 2023 £000s: –
- Organisation: Music Managers Forum Ltd
- Relationship Type: This organisation is a member of UK Music and the CEO sits on their board. Jamie is the CEO of UK Music.

Council Member: Professor Roni Brown

- Grants for the Year Ended 31 March 2023 £000s: 450
- Balance Unpaid as at 31 March 2023 £000s: 450
- Payments Received as at 31 March 2023 £000s: –
- Organisation: Contemporary Dance Trust
- Relationship Type: Affiliated through employer
- Grants for the Year Ended 31 March 2023 £000s: -
- Balance Unpaid as at 31 March 2023 £000s: 3
- Payments Received as at 31 March 2023 £000s: –
- Organisation: Creative Foundation
- Relationship Type: Affiliated through employer

- Grants for the Year Ended 31 March 2023 £000s: 2,584
- Balance Unpaid as at 31 March 2023 £000s: 2,584
- Payments Received as at 31 March 2023 £000s: -
- Organisation: Farnham Maltings Association Ltd
- Relationship Type: Family member is Director
- Grants for the Year Ended 31 March 2023 £000s: –
- Balance Unpaid as at 31 March 2023 £000s: 20
- Payments Received as at 31 March 2023 £000s: –
- Organisation: Institute of International Visual Arts
- Relationship Type: Affiliated through employer
- Grants for the Year Ended 31 March 2023 £000s: 382
- Balance Unpaid as at 31 March 2023 £000s: 532
- Payments Received as at 31 March 2023 £000s: –
- Organisation: University of the Arts London
- Relationship Type: Employee

Council Member: Sukhy Johal MBE

- Grants for the Year Ended 31 March 2023 £000s: –
- Balance Unpaid as at 31 March 2023 £000s: 15
- Payments Received as at 31 March 2023 £000s: –
- Organisation: Lincoln Arts Trust Limited
- Relationship Type: Employer is accountable body
- Grants for the Year Ended 31 March 2023 £000s: –
- Balance Unpaid as at 31 March 2023 £000s: 564
- Payments Received as at 31 March 2023 £000s: –
- Organisation: The University of Lincoln
- Relationship Type: Employee

Council Member: William Bush

- Grants for the Year Ended 31 March 2023 £000s: 154
- Balance Unpaid as at 31 March 2023 £000s: 154
- Payments Received as at 31 March 2023 £000s: –
- Organisation: Shobana Jeyasingh Dance Company
- Relationship Type: Family member is Board Member

Council Member: YolanDa Brown OBE

- Grants for the Year Ended 31 March 2023 £000s: 2,400
- Balance Unpaid as at 31 March 2023 £000s: 2,400
- Payments Received as at 31 March 2023 £000s: -
- Organisation: Glyndebourne Productions Ltd
- Relationship Type: London Philharmonic Orchestra is resident orchestra
- Grants for the Year Ended 31 March 2023 £000s: –
- Balance Unpaid as at 31 March 2023 £000s: 15
- Payments Received as at 31 March 2023 £000s: –
- Organisation: PRS for Music Foundation
- Relationship Type: Board Member
- Grants for the Year Ended 31 March 2023 £000s: –
- Balance Unpaid as at 31 March 2023 £000s: 35
- Payments Received as at 31 March 2023 £000s: –
- Organisation: Southbank Centre
- Relationship Type: Advisory Board Member
- Grants for the Year Ended 31 March 2023 £000s: 28,953
- Balance Unpaid as at 31 March 2023 £000s: 28,953
- Payments Received as at 31 March 2023 £000s: –
- Organisation: The National Foundation for Youth Music
- Relationship Type: Chair of organisation

The declared interests in grant recipients along with amounts awarded for the year ended 31 March 2022 are detailed below.

Council Member: Sir Nicholas Serota CH

- Grants for the Year Ended 31 March 2022 £000s: 1,562
- Balance Unpaid as at 31 March 2022 £000s: 1,534
- Payments Received as at 31 March 2022 £000s: –
- Organisation: A New Direction London Limited
- Relationship Type: Tate Exchange organisation.
- Grants for the Year Ended 31 March 2022 £000s: 100
- Balance Unpaid as at 31 March 2022 £000s: 50
- Payments Received as at 31 March 2022 £000s: –
- Organisation: CAST (Cornubian Arts and Science Trust)
- Relationship Type: Partner is Chair of the Trust
- Grants for the Year Ended 31 March 2022 £000s: 45
- Balance Unpaid as at 31 March 2022 £000s: 4
- Payments Received as at 31 March 2022 £000s: –
- Organisation: NMC Recordings Ltd.
- Relationship Type: Sister is trustee.
- Grants for the Year Ended 31 March 2022 £000s: 270
- Balance Unpaid as at 31 March 2022 £000s: 135
- Payments Received as at 31 March 2022 £000s: –
- Organisation: Tate Gallery
- Relationship Type: Former Tate directorship remunerated.
 Ongoing curatorial advisor role on Nauman project remunerated.

Council Member: Andrew Miller MBE

- Grants for the Year Ended 31 March 2022 £000s: 205
- Balance Unpaid as at 31 March 2022 £000s: 132
- Payments Received as at 31 March 2022 £000s: –
- Organisation: Graeae Theatre Company Ltd
- Relationship Type: Advisor/consultant
- Grants for the Year Ended 31 March 2022 £000s: 50
- Balance Unpaid as at 31 March 2022 £000s: 25
- Payments Received as at 31 March 2022 £000s: –
- Organisation: Independent Cinema Office
- Relationship Type: Office Advisor/consultant
- Grants for the Year Ended 31 March 2022 £000s: 445
- Balance Unpaid as at 31 March 2022 £000s: 602
- Payments Received as at 31 March 2022 £000s: –
- Organisation: Shape London
- Relationship Type: Advisor/consultant
- Grants for the Year Ended 31 March 2022 £000s: 500
- Balance Unpaid as at 31 March 2022 £000s: 600
- Payments Received as at 31 March 2022 £000s: –
- Organisation: The Clore Leadership Programme
- Relationship Type: Other / Conference Panellist
- Grants for the Year Ended 31 March 2022 £000s: 6,348
- Balance Unpaid as at 31 March 2022 £000s: 6,236
- Payments Received as at 31 March 2022 £000s: –
- Organisation: Welsh National Opera
- Relationship Type: Trustee

Council Member: Catherine Mallyon CBE

- Grants for the Year Ended 31 March 2022 £000s: -
- Balance Unpaid as at 31 March 2022 £000s: 350
- Payments Received as at 31 March 2022 £000s: –
- Organisation: Arts & Humanities Research Council
- Relationship Type: Board Member.
- Grants for the Year Ended 31 March 2022 £000s: 2,261
- Balance Unpaid as at 31 March 2022 £000s: 2,221
- Payments Received as at 31 March 2022 £000s: –
- Organisation: City of Birmingham Symphony orchestra
- Relationship Type: Partner is a board member.
- Grants for the Year Ended 31 March 2022 £000s: –
- Balance Unpaid as at 31 March 2022 £000s: 60
- Payments Received as at 31 March 2022 £000s: -
- Organisation: National Trust
- Relationship Type: Partner is employee of National Trust Central Office.
- Grants for the Year Ended 31 March 2022 £000s: 50
- Balance Unpaid as at 31 March 2022 £000s: 25
- Payments Received as at 31 March 2022 £000s: –
- Organisation: Orchestra of the Swan
- Relationship Type: Advisory Council Member
- Grants for the Year Ended 31 March 2022 £000s: 467
- Balance Unpaid as at 31 March 2022 £000s: 459
- Payments Received as at 31 March 2022 £000s: -
- Organisation: Watermill Theatre
- Relationship Type: Partner is a board member.

Council Member: Ciara Eastell OBE

- Grants for the Year Ended 31 March 2022 £000s: 153
- Balance Unpaid as at 31 March 2022 £000s: 153
- Payments Received as at 31 March 2022 £000s: –
- Organisation: Compton Verney House Trust
- Relationship Type: Advisor/Consultant (remunerated).
 Leadership Development and Coaching for Executive Team
- Grants for the Year Ended 31 March 2022 £000s: 30
- Balance Unpaid as at 31 March 2022 £000s: 30
- Payments Received as at 31 March 2022 £000s: –
- Organisation: Double Elephant CIC
- Relationship Type: Partner is a director.
- Grants for the Year Ended 31 March 2022 £000s: 36
- Balance Unpaid as at 31 March 2022 £000s: –
- Payments Received as at 31 March 2022 £000s: –
- Organisation: Libraries Unlimited South West
- Relationship Type: Trustee and CEO (remunerated)
- Grants for the Year Ended 31 March 2022 £000s: 270
- Balance Unpaid as at 31 March 2022 £000s: 135
- Payments Received as at 31 March 2022 £000s: –
- Organisation: Tate Gallery
- Relationship Type: Advisor/Consultant (remunerated)

Council Member: David Joseph CBE

- Grants for the Year Ended 31 March 2022 £000s: 346
- Balance Unpaid as at 31 March 2022 £000s: 1,534
- Payments Received as at 31 March 2022 £000s: –
- Organisation: Julie's Bicycle
- Relationship Type: Director/Trustee

Council Member: Elisabeth Murdoch CBE

- Grants for the Year Ended 31 March 2022 £000s: 697
- Balance Unpaid as at 31 March 2022 £000s: 872
- Payments Received as at 31 March 2022 £000s: –
- Organisation: Arnolfini Gallery
- Relationship Type: Freelands Foundation Organisation
- Grants for the Year Ended 31 March 2022 £000s: 51
- Balance Unpaid as at 31 March 2022 £000s: 25
- Payments Received as at 31 March 2022 £000s: –
- Organisation: Baltic Flour Mills Visual Arts Trust
- Relationship Type: Freelands Foundation Organisation
- Grants for the Year Ended 31 March 2022 £000s: 100
- Balance Unpaid as at 31 March 2022 £000s: 50
- Payments Received as at 31 March 2022 £000s: -
- Organisation: CAST (Cornubian Arts and Science Trust)
- Relationship Type: Founder of this organisation sits on the advisory board of Freelands Foundation
- Grants for the Year Ended 31 March 2022 £000s: 300
- Balance Unpaid as at 31 March 2022 £000s: 150
- Payments Received as at 31 March 2022 £000s: –
- Organisation: Development Department, University of the Arts London
- Relationship Type: Freelands Foundation Organisation
- Grants for the Year Ended 31 March 2022 £000s: 100
- Balance Unpaid as at 31 March 2022 £000s: 90
- Payments Received as at 31 March 2022 £000s: –
- Organisation: Firstsite Ltd
- Relationship Type: Freelands Foundation Organisation

- Grants for the Year Ended 31 March 2022 £000s: –
- Balance Unpaid as at 31 March 2022 £000s: 5
- Payments Received as at 31 March 2022 £000s: –
- Organisation: Focal Point Gallery
- Relationship Type: Freelands Foundation Organisation
- Payments Received as at 31 March 2022 £000s: 540
- Organisation: Freelands Foundation Organisation
- Relationship Type: Founder and Chair.
- Grants for the Year Ended 31 March 2022 £000s: –
- Balance Unpaid as at 31 March 2022 £000s: 40
- Payments Received as at 31 March 2022 £000s: –
- Organisation: Institute of International Visual Arts
- Relationship Type: Freelands Foundation Organisation
- Grants for the Year Ended 31 March 2022 £000s: 300
- Balance Unpaid as at 31 March 2022 £000s: 150
- Payments Received as at 31 March 2022 £000s: -
- Organisation: John Hansard Gallery
- Relationship Type: Freelands Foundation Organisation
- Grants for the Year Ended 31 March 2022 £000s: -
- Balance Unpaid as at 31 March 2022 £000s: 45
- Payments Received as at 31 March 2022 £000s: –
- Organisation: Leeds Museums and Galleries
- Relationship Type: Freelands Foundation Organisation
- Grants for the Year Ended 31 March 2022 £000s: 65
- Balance Unpaid as at 31 March 2022 £000s: 1
- Payments Received as at 31 March 2022 £000s: –
- Organisation: Manchester Metropolitan University
- Relationship Type: Freelands Foundation Organisation

- Grants for the Year Ended 31 March 2022 £000s: –
- Balance Unpaid as at 31 March 2022 £000s: 1,275
- Payments Received as at 31 March 2022 £000s: –
- Organisation: Nesta Arts and Culture LLP
- Relationship Type: Freelands Foundation Organisation
- Grants for the Year Ended 31 March 2022 £000s: –
- Balance Unpaid as at 31 March 2022 £000s: 65
- Payments Received as at 31 March 2022 £000s: –
- Organisation: New Art Exchange Ltd
- Relationship Type: Freelands Foundation Organisation
- Grants for the Year Ended 31 March 2022 £000s: –
- Balance Unpaid as at 31 March 2022 £000s: 75
- Payments Received as at 31 March 2022 £000s: –
- Organisation: Site Gallery
- Relationship Type: Freelands Foundation Organisation
- Grants for the Year Ended 31 March 2022 £000s: 1,470
- Balance Unpaid as at 31 March 2022 £000s: 1,245
- Payments Received as at 31 March 2022 £000s: –
- Organisation: Spike Island Artspace Ltd
- Relationship Type: Freelands Foundation Organisation
- Grants for the Year Ended 31 March 2022 £000s: 270
- Balance Unpaid as at 31 March 2022 £000s: 135
- Payments Received as at 31 March 2022 £000s: -
- Organisation: Tate Gallery
- Relationship Type: Also Chair of Tate Modern Advisory Council. Tate was funded by Freelands Foundation

- Grants for the Year Ended 31 March 2022 £000s: 400
- Balance Unpaid as at 31 March 2022 £000s: 460
- Payments Received as at 31 March 2022 £000s: –
- Organisation: The Public Catalogue Foundation
- Relationship Type: Freelands Foundation Organisation
- Grants for the Year Ended 31 March 2022 £000s: –
- Balance Unpaid as at 31 March 2022 £000s: 43
- Payments Received as at 31 March 2022 £000s: –
- Organisation: The Whitworth, University of Manchester
- Relationship Type: Freelands Foundation Organisation
- Grants for the Year Ended 31 March 2022 £000s: –
- Balance Unpaid as at 31 March 2022 £000s: 20
- Payments Received as at 31 March 2022 £000s: -
- Organisation: Turner Contemporary
- Relationship Type: Freelands Foundation Organisation
- Grants for the Year Ended 31 March 2022 £000s: 29
- Balance Unpaid as at 31 March 2022 £000s: 31
- Payments Received as at 31 March 2022 £000s: -
- Organisation: University of Brighton (Brighton CCA)
- Relationship Type: Freelands Foundation Organisation
- Grants for the Year Ended 31 March 2022 £000s: 45
- Balance Unpaid as at 31 March 2022 £000s: 4
- Payments Received as at 31 March 2022 £000s: –
- Organisation: Wysing Arts Centre
- Relationship Type: Freelands Foundation Organisation

Council Member: Helen Birchenough

- Grants for the Year Ended 31 March 2022 £000s: 100
- Balance Unpaid as at 31 March 2022 £000s: 100
- Payments Received as at 31 March 2022 £000s: -
- Organisation: Wiltshire Creative
- Relationship Type: Board member

Council Member: Paul Roberts OBE

- Grants for the Year Ended 31 March 2022 £000s: 1,562
- Balance Unpaid as at 31 March 2022 £000s: 1,534
- Payments Received as at 31 March 2022 £000s: –
- Organisation: A New Direction London Limited
- Relationship Type: Advisor/Consultant Not remunerated
- Grants for the Year Ended 31 March 2022 £000s: –
- Balance Unpaid as at 31 March 2022 £000s: 9
- Payments Received as at 31 March 2022 £000s: –
- Organisation: Durham University
- Relationship Type: Commissioner for the ACE/Durham University Commission on Education and Creativity. Not remunerated

Council Member: Professor Roni Brown

- Grants for the Year Ended 31 March 2022 £000s: 300
- Balance Unpaid as at 31 March 2022 £000s: 150
- Payments Received as at 31 March 2022 £000s: -
- Organisation: Development Department, University of the Arts London
- Relationship Type: Pro Vice-Chancellor and Head of College, London College of Fashion (remunerated)

- Grants for the Year Ended 31 March 2022 £000s: 877
- Balance Unpaid as at 31 March 2022 £000s: 861
- Payments Received as at 31 March 2022 £000s: –
- Organisation: Farnham Maltings Association
- Relationship Type: Partner is a director
- Grants for the Year Ended 31 March 2022 £000s: –
- Balance Unpaid as at 31 March 2022 £000s: 20
- Payments Received as at 31 March 2022 £000s: –
- Organisation: Turner Contemporary
- Relationship Type: Affiliated through employer: Turner Contemporary and UCA have a financial agreement for services
- Grants for the Year Ended 31 March 2022 £000s: –
- Balance Unpaid as at 31 March 2022 £000s: 138
- Payments Received as at 31 March 2022 £000s: –
- Organisation: Whitstable Biennale
- Relationship Type: Colleague at UCA is Chair of the Board

Council Member: Ruth MacKenzie CBE

- Grants for the Year Ended 31 March 2022 £000s: –
- Balance Unpaid as at 31 March 2022 £000s: 148
- Payments Received as at 31 March 2022 £000s: –
- Organisation: Greater London Authority
- Relationship Type: Consultant for the Reopening London programme
- Grants for the Year Ended 31 March 2022 £000s: 270
- Balance Unpaid as at 31 March 2022 £000s: 135
- Payments Received as at 31 March 2022 £000s: –
- Organisation: Tate Gallery
- Relationship Type: Board member

Council Member: Sukhy Johal MBE

- Grants for the Year Ended 31 March 2022 £000s: 825
- Balance Unpaid as at 31 March 2022 £000s: 912
- Payments Received as at 31 March 2022 £000s: –
- Organisation: The University of Lincoln
- Relationship Type: Employee
- Grants for the Year Ended 31 March 2022 £000s: –
- Balance Unpaid as at 31 March 2022 £000s: 15
- Payments Received as at 31 March 2022 £000s: –
- Organisation: Lincoln Arts Trust Limited
- Relationship Type: Core LOV. The University of Lincoln acts as the accountable body for Lincoln One Venues (activity across 7 venues in total). The dedicated team report to Sukhy, who signs applications for funds. They also fund the LOV network as part of their NPO agreement, including Drill Hall.
- Grants for the Year Ended 31 March 2022 £000s: –
- Balance Unpaid as at 31 March 2022 £000s: 65
- Payments Received as at 31 March 2022 £000s: –
- Organisation: New Art Exchange Ltd
- Relationship Type: Board member
- Grants for the Year Ended 31 March 2022 £000s: –
- Balance Unpaid as at 31 March 2022 £000s: 10
- Payments Received as at 31 March 2022 £000s: –
- Organisation: Threshold Studios
- Relationship Type: Partner is a project director

20b. Directors and senior managers

Executive directors and senior managers in Arts Council England are also required to declare any direct interests in grant applications made to, and commercial relationships with, the Arts Council. The declared interests in grant recipients along with amounts awarded for the year ended 31 March 2023 are detailed below.

Director or Senior Manager: Darren Henley CBE

- Grants for the Year Ended 31 March 2023 £000s: 50
- Balance Unpaid as at 31 March 2023 £000s: 50
- Organisation: Manchester Metropolitan University
- Relationship Type: Financial donor

Director or Senior Manager: Mags Patten

- Grants for the Year Ended 31 March 2023 £000s: 603
- Balance Unpaid as at 31 March 2023 £000s: 603
- Organisation: Bath Spa University
- Relationship Type: Student at University
- Grants for the Year Ended 31 March 2023 £000s: –
- Balance Unpaid as at 31 March 2023 £000s: 50
- Organisation: The Clore Leadership Programme
- Relationship Type: Advisory group role until Sep/19

Director or Senior Manager: Simon Mellor OBE

- Grants for the Year Ended 31 March 2023 £000s: 603
- Balance Unpaid as at 31 March 2023 £000s: 603
- Organisation: Bath Spa University
- Relationship Type: Partner is employee

The declared interests in grant recipients along with amounts awarded for the year ended 31 March 2022 are detailed below.

Director or Senior Manager: Peter Knott

- Grants for the Year Ended 31 March 2022 £000s: –
- Balance Unpaid as at 31 March 2022 £000s: 6
- Organisation: De Montfort University
- Relationship Type: Partner is a senior lecturer.
- Grants for the Year Ended 31 March 2022 £000s: 409
- Balance Unpaid as at 31 March 2022 £000s: 409
- Organisation: Leicester Theatre Trust Limited
- Relationship Type: Partner is Head of Learning.
- Grants for the Year Ended 31 March 2022 £000s: –
- Balance Unpaid as at 31 March 2022 £000s: 25
- Organisation: One Dance UK
- Relationship Type: Partner is paid Chair of Young People panel.
- Grants for the Year Ended 31 March 2022 £000s: 10
- Balance Unpaid as at 31 March 2022 £000s: –
- Organisation: Subhash Viman
- Relationship Type: Partner is a board member of Subhash's company Morph Productions (Currently called Morph Dance Company).

Director or Senior Manager: Simon Mellor OBE

- Grants for the Year Ended 31 March 2022 £000s: 80
- Balance Unpaid as at 31 March 2022 £000s: 46
- Organisation: Manchester City Council
- Relationship Type: Part-time Project Director of The Factory

Director or Senior Manager: Mags Patten

- Grants for the Year Ended 31 March 2022 £000s: 500
- Balance Unpaid as at 31 March 2022 £000s: 600
- Organisation: The Clore Leadership Programme
- Relationship Type: Part of steering group

Director or Senior Manager: Kate Bellamy

- Grants for the Year Ended 31 March 2022 £000s: 750
- Balance Unpaid as at 31 March 2022 £000s: 1,050
- Organisation: The Victoria and Albert Museum
- Relationship Type: Employee

Director or Senior Manager: Liz Johnson

- Grants for the Year Ended 31 March 2022 £000s: 36
- Balance Unpaid as at 31 March 2022 £000s: 4
- Organisation: School of Law, University of Warwick
- Relationship Type: Sister is Assistant Director, Finance

The declared interests of National Council members and Executive Board are available at the following link:

https://www.artscouncil.org.uk/our-organisation/national-council

20c. Other government bodies

The Department for Culture, Media and Sport is the sponsoring department for Arts Council England and is regarded as a related party. The National Foundation for Youth Music and the Performing Rights Society for Music Foundation are similarly regarded as related parties by virtue of their funding

relationships with the Arts Council. At the year end, Arts Council England had the following balances outstanding with other Government bodies:

Balances with other DCMS Government bodies

- Payables 31 March 2023 £000s: 1,156
- Receivables 31 March 2023 £000s: –
- Payables 31 March 2022 £000s: 3,040
- Receivables 31 March 2022 £000s: –

Balances with other central Government bodies

- Payables 31 March 2023 £000s: 29
- Receivables 31 March 2023 £000s: –
- Payables 31 March 2022 £000s: –
- Receivables 31 March 2022 £000s: –

Balances with academies

- Payables 31 March 2023 £000s: 3,265
- Receivables 31 March 2023 £000s: -
- Payables 31 March 2022 £000s: 1,471
- Receivables 31 March 2022 £000s: –

Balances with local authorities

- Payables 31 March 2023 £000s: 21,884
- Receivables 31 March 2023 £000s: –
- Payables 31 March 2022 £000s: 7,923
- Receivables 31 March 2022 £000s: –

Balances with NHS Trusts

- Payables 31 March 2023 £000s: 1,445
- Receivables 31 March 2023 £000s: –
- Payables 31 March 2022 £000s: 1,361
- Receivables 31 March 2022 £000s: –

Balances with public corporations and trading funds

- Payables 31 March 2023 £000s: 0
- Receivables 31 March 2023 £000s: –
- Payables 31 March 2022 £000s: 1,413
- Receivables 31 March 2022 £000s: –

Transactions with other DCMS Government bodies

- Expenditure 31 March 2023 £000s: 1,195
- Income 31 March 2023 £000s: 11
- Expenditure 31 March 2022 £000s: 2,848
- Income 31 March 2022 £000s: 50

Transactions with other central Government bodies

- Expenditure 31 March 2023 £000s: 38
- Income 31 March 2023 £000s: –
- Expenditure 31 March 2022 £000s: -
- Income 31 March 2022 £000s: –

Transactions with academies

- Expenditure 31 March 2023 £000s: 2,850
- Income 31 March 2023 £000s: –
- Expenditure 31 March 2022 £000s: 1,069
- Income 31 March 2022 £000s: –

Transactions with local authorities

- Expenditure 31 March 2023 £000s: 18,951
- Income 31 March 2023 £000s: 2
- Expenditure 31 March 2022 £000s: 6,643
- Income 31 March 2022 £000s: –

Transactions with NHS Trusts

- Expenditure 31 March 2023 £000s: 294
- Income 31 March 2023 £000s: –
- Expenditure 31 March 2022 £000s: 325
- Income 31 March 2022 £000s: –

Transactions with public corporations and trading funds

- Expenditure 31 March 2023 £000s: -
- Income 31 March 2023 £000s: 800
- Expenditure 31 March 2022 £000s: 138
- Income 31 March 2022 £000s: –

21. Contingent assets or liabilities

The National Lottery distributors are entitled to receive a share of receipts from the sale of land on Queen Elizabeth Olympic Park in return for their contribution of an additional £675 million to the funding of the London 2012 Olympic and Paralympic Games. This was announced in 2007. The arrangements are set out in a legal agreement between the Secretary of State and the Greater London Authority (GLA) dated 29 March 2012 which sets out the distribution of funds between the GLA and the Lottery distributors (via DCMS). We continue to engage with the GLA on forecasts for land sales on the Olympic Park.

Arts Council England did not have any contingent liabilities as at 31 March 2023.

22. Events after the reporting period

In accordance with the requirements of IAS 10, events after the balance sheet date, post balance sheet events, are considered up to the date on which the accounts are authorised for issue. This is interpreted as the date of the independent auditor's report to the Trustees of Arts Council England.

There were no post balance sheet events between the year end and when the accounts were authorised for issue on the date the Comptroller and Auditor General certified the accounts. The financial accounts do not reflect events after this date.

23. Losses and special payments

Losses and special payments are payments which would not normally be made in the course of business. Examples of such payments are lease exit payments, compensation payments or ex-gratia payments. The number and value of losses during 2022/23 were as follows:

Total value of losses

- 2022/2023 £000s: -
- 2021/2022 £000s: -

Total number of losses

- 2022/2023 £000s: -
- 2021/2022 £000s: -

There were no losses or special payments during 2022/23.

10. National Lottery report

As one of the distributors of the proceeds of the National Lottery, we are required to report on a number of areas relating to how we decide to distribute Lottery funds and the administration of our grants programmes.

Policy directions

Under the National Lottery etc Act 1993, the Secretary of State issued Policy Directions in November 2007, which we must take into account from April 2008 in distributing National Lottery funds. The Policy Directions were updated in October 2016 and are set out below, with a short explanation of how the directions have been met.

The references below relate to the National Lottery etc Act 1993 as amended by the National Lottery Act 1998 and subsequent Acts.

a) The need to involve the public and local communities in making policies, setting priorities and distributing money

Our 10-year Strategy for the arts, libraries and museums, 'Let's Create', guides all of our investment, development and advocacy work. The Strategy has been shaped by the views of artists, arts and cultural organisations, the public and our many other stakeholders and partners.

b) Its assessment of the needs of the arts and culture and its priorities for addressing them

'Let's Create' sets out our commitment to our mission and our three outcomes – Creative People, Creative Places, and A Creative Country. It also brings together our responsibilities across the arts and the wider cultural sector. Alongside our delivery plan it describes what success looks like, and how we measure progress towards the outcomes.

With its focus on place and individual creativity this Strategy directs Arts Council England to work with its partners to bring about positive change throughout the arts, museums and libraries. It helps create the conditions in which art and culture can be presented and produced, experienced and appreciated as widely as possible. It enables us to focus our investment where it can achieve the greatest impact. It supports the development of worldclass museums and great libraries that engage diverse audiences. It sustains us as we work to maintain and enhance England's status as a leading cultural force in the world.

c) The need to increase access and participation for those who do not currently benefit from the cultural opportunities available in England

Evidence demonstrates that some communities are engaging very little with the arts and culture. This may be through lack of opportunities to attend and participate or because of barriers like socio-economic factors, physical accessibility, or a limited offer. We believe that everyone has the right to access the arts and culture and we want to transform the opportunities open to people in these places.

2022/23 has marked 10 years of our Creative People and Place programme. Our vision for Creative People and Places is to support the public in shaping local arts and culture provision and, in doing so, to increase attendance and participation in excellent art and culture.

In 2022 we brought 39 Creative People and Places programmes into our National Portfolio, covering 56 local authority areas and receiving investment for three years, between 2022-25. Over these three years, we're investing £38.3 million from Wigan to Walsall, and Boston to Basildon, so that more communities can choose the creativity and culture on offer in their local area.

Seed is Sedgemoor's Creative People and Places consortium, which aims to demystify and grow the arts in Sedgemoor in Somerset, with the strong belief that local people and what is important to them truly matters and that this should be the basis for future investment. They are delivering a programme of activities that make creative connections and provide opportunities for everyone in the communities of Sedgemoor to participate in arts and cultural activities, with a focus on reaching and including those who have little previous engagement with the arts.

We are now looking at the future of the Creative People and Places funding opportunity and considering a larger number of places for funding in 2025+.

d) The need to inspire children and young people, awakening their interest and involvement in the arts

The Saturday Club Trust was awarded £1.05 million to continue delivery of the National Saturday Clubs programme between 2023- 26. The programme will enable promising young people aged 13 to 16 to benefit through engagement with a range of high-quality art and design activities on Saturdays at a local college, university or cultural organisation. The fund particularly seeks to engage underrepresented groups, and those from lower socio-economic backgrounds who are unable to access opportunities through other means.

Sadler's Wells were awarded £750,000 for the National Youth Dance Company programme. Between 2023 and 2026 talented young people from all backgrounds will be provided with the chance to develop the high level performance skills needed to progress their professional careers.

We also recently announced a further £28.9 million investment in The Foundation for Youth Music for 2023-26. Youth Music will be running a number of delegated funding programmes, including the continuation of three music-based programmes, and two new programmes that seek to invest in or provide development opportunities for children and young people in other disciplines beyond music.

e) The need to foster local community initiatives which bring people together, enrich the public realm and strengthen community spirit

Through our Arts Council National Lottery Project Grants, we support a large and diverse range of projects that bring people together through engagement with creativity. Small grants to support grassroots engagement can be some of the most beneficial for strengthening community spirit.

South-East Speaks is an ambitious community project funded through National Lottery Project Grants which celebrates the centenary of Lewisham's Bellingham and Downham estates in 2023-24. As part of this project, Lewisham Music will co-create spaces where the inter-generational sharing of resident stories will inspire the creation of new music by local young people.

f) The need to support volunteering and participation in the arts and community arts

Many of the activities we support through National Lottery Project Grants provide significant opportunities for community participation. Through National Lottery Project Grants, Paperback Theatre were awarded £29,999 to develop Little but LIVE! in 2023. A community arts festival, Little but LIVE! will centre on the research and development of a new adaptation of **The Wizard of Oz**. This will be complemented by a range of live events and free participatory activities, such as workshops and open mic nights, which aim to bring the community together in a fun and creative way.

Volunteering is also at the heart of many projects we support. Liberty Choir UK were awarded £67,651 through National Lottery Project Grants to deliver weekly Liberty Choirs in three

prisons to 300 prisoners per year in 2023 and 2024, culminating in annual performances, delivered in partnership with 60 community volunteers. The project uses group singing to build music skills, increase arts participation and deliver positive 'through-the-gate' social change for some of the most excluded and underserved people, their friends and families.

g) The need to encourage new talent, innovation, and excellence and help people to develop new skills

Developing Your Creative Practice (DYCP) supports individual cultural and creative practitioners who want to take time to focus on their development. In 2022/23 we committed £14,400,000 for individuals to innovate and develop new skills to take their practice to the next level. Investing in developmental projects enormously benefits audiences in England in the longer term, as the programme enables practitioners to upskill and become better placed to make work to present to the public, reach new audiences through exploring new ways of working, and develop networks to increase opportunities to present work.

One example is Emma Houston, an acclaimed breakdancer who is on track to compete in the discipline at the Olympics in 2024. They are using £9,704 awarded through DYCP for mentorship, connecting with new collaborators from a range of movement disciplines and understanding others' experiences of working as a queer artist within hiphop culture.

This development period will allow the grant holder to ultimately present new work to the public on a national and international stage, and allow their work to reach new audiences through the networks they build on this journey.

h) The need to ensure that money is distributed for projects which promote public value and which are not intended primarily for private gain

All of our application processes require applicants for funding to clearly demonstrate the expected public benefit of their proposed activity. We give this careful consideration during our assessment processes.

i) The need to further the objectives of sustainable development

We support projects that take a holistic approach to furthering sustainable development for arts and culture organisations through our National Lottery Project Grants programme. In March 2023 we supported the Horniman Museum, as lead of the Museums and Galleries Network for Exhibition Touring (MAGNET), to deliver a project that will bring 12 partner museums together to collaborate and co-develop three ambitious new exhibitions to tour to audiences across England and work towards a future sustainable model. We awarded this project £336,000 through the Touring strand of our National Lottery Project Grants funding programme.

Building on a successful pilot, the project focuses on cocreating and launching tours of three new collections-based, inter-disciplinary exhibitions with contemporary relevant themes: A for Anthropocene, Colour, and Gender Stories. It aims to raise the quality and sustainability of museum temporary exhibitions allowing diverse geographic audiences access to collections.

It will create venue-specific content and programmes led by artists and local communities to engage wider audiences and will collaborate with other national initiatives to create an integrated nationwide sector practice for touring exhibitions, creating resources and toolkits. It aims to establish a self-funding model as a legacy after the project ends.

j) The desirability of ensuring equality of opportunity, of reducing economic and social deprivation and ensuring that all areas of England have access to the money distributed

As part of our Delivery Plan for 2021-24, we identified 54 places across England where investment in and engagement with arts and creativity is low. We refer to these as 'Priority Places'— and we're prioritising working with them from 2021 to 2024.

One such place is Barrow-in-Furness, where, through our National Lottery Project Grants funding, we've awarded Barrow Underground Music Society £28,860 for their 'Out of the City' project. This is a series of ambitious, subsidised events which will bring high quality artists to Barrow from major cities across the country. The project aims to inspire local artists and educate local trainee technicians to deliver professional cultural, artistic and musical experiences for the local community and beyond.

k) The need to support the long-term managerial viability and leadership of organisations in the arts

Several rounds of our Elevate funding programme have supported diverse-led organisations to become more resilient and adaptive to their external environment so they could realise their full creative potential. This has included building capacity, creating new partnerships and increasing earned and contributed income, which ultimately means reaching more people, reaching different people and being in a more stable

position to create high quality work. An Elevate extension year for 2022/23 allowed these organisations to continue with organisational development and resilience focused activity that could not be delivered due to the Covid-19 crisis.

One of the 44 Elevate extension recipients was Frozen Light. They are an organisation that creates exciting and original multi-sensory theatre for audiences with profound and multiple learning disabilities, touring these pieces to theatre venues and arts centres nationwide.

They used £51,500 in 2022/23 to strengthen and diversify their governance, ensuring a more culturally diverse Board that represents their community more accurately. Their plans included writing a long-term business plan, informed by a four-year artistic plan and budget they developed. Having devised a fundraising strategy they planned to collaborate with their business consultant, aiming to secure a diverse range of sustainable income. They'll also be launching bespoke digital access training that they have developed for all staff at touring venues.

I) The desirability of working jointly with other organisations, including other distributors

The 'Let's Create' Jubilee Fund was a £5 million programme that supported community and voluntary organisations in England to develop creative and cultural activities as part of Her Majesty Queen Elizabeth's Platinum Jubilee celebrations in June 2022.

Arts Council England partnered with the UK Community Foundations (UKCF) to deliver this programme, who managed the fund's distribution on behalf of their community foundation members across England. Applicants applied via UKCF for grants of up to £10,000 and were encouraged to partner with established artists, creatives and cultural organisations to develop their activities. We worked to ensure that Queen Elizabeth's Platinum Jubilee celebrations gave people throughout England the chance to experience the best of the country's culture, while also celebrating an important milestone in our national history.

m) The need to ensure that all those receiving Lottery money acknowledge it using the common Lottery branding

We recognise how important it is that the public can see how the Lottery has benefited the arts and other good causes. We make it a condition of funding for all successful applicants to acknowledge receiving Lottery funding by using the common Lottery branding.

n) The need to require an element of partnership funding, or contributions in kind from other sources, to the extent that this is reasonable to achieve for different kinds of applicants in particular areas

All our funding programmes require applicants to demonstrate their ability to attract partnership funding from other sources when this can be reasonably expected. We believe that this is important, not only because it means that our Lottery funds go further, but also because it demonstrates that the proposed activity has the support of the wider community and others.

o) The need (a) to support projects which are for a specific, time-limited purpose, (b) to ensure that Arts Council England has the necessary information and expert advice to make decisions on each application and (c) for applicants to demonstrate the financial viability of projects

We use our National Lottery funding for specific, time-limited projects. Our application materials and assessment processes have been reviewed and developed over a number of years to ensure that we have the necessary information on which to base decisions. Applicants are always asked to provide information about the financial viability of their projects (including how they will raise match funding, whether in cash or in kind) and to describe how their projects will be managed (including how they will evaluate their work and learn/share lessons).

National Lottery funding is allocated through two main channels:

1. Arts Council National Lottery Project Grants is our flagship open application programme that provides National Lottery funding to individuals and organisations and for national activities. Grants range from £1,000 to £100,000 (although we may fund activities to a higher value in exceptional circumstances) and can cover activities lasting up to three years. In 2022/23, a total of 2,984 awards were made with a total value of £99 million (2021/22: 3,720 awards with a value of £101 million).

 Development funding is used alongside our National Portfolio investment to target particular challenges, opportunities or gaps in the delivery of our priorities. It is open to any individual, organisation or consortium that meets the eligibility criteria.

Awards support additional work, rather than the running costs of arts organisations. National Portfolio Organisations that apply need to show how work supported by development funding is additional to their core programme.

In 2022/23, 1,843 awards were made with a total value of £326 million. In 2021/22, 2,858 awards were made with a total value of £152 million.

Financial directions

Under section 26(3), (3a) and 4 of the National Lottery etc Act 1993 (as amended by the National Lottery Act 1998), the Secretary of State issued Financial Directions to Arts Council England, as set out below:

The Arts Council of England ('the Council') shall comply with the requirements contained within the attached Statement of Financial Requirements, which have the status of Directions under section 26 of the National Lottery etc Act 1993, as amended ('the Act'). The Statement of Financial Requirements complements the Council's Management Statement and Financial Memorandum (MS/FM), which deals with corporate management matters and with the application of non-Lottery funds, and should be read in conjunction with the MS/FM.

We confirm that, to the best of our knowledge, we complied fully with the financial requirements in 2022/23. A copy of the Statement of Financial Requirements is publicly available.

Lottery administration costs

The Lottery Forum, which is made up of representatives from all of the Lottery distributors, has agreed, in conjunction with DCMS, to publish annually the following information about the costs of administering the distribution of Lottery funds.

From 2018/19, DCMS approved a revised methodology for calculating Lottery administration. The target is for administration costs to be below 7.75 per cent of Lottery income, calculated on a rolling three-year average of current year income and the two prior years. This is a change from the previous methodology where the target administration costs were a proportion of income for a single year. The data below shows that our administration costs for 2021/22 were approximately £1.46 million less than the target and approximately £3 million less than last year.

1. Actual Lottery administration costs

Actual Administration Costs*

• 2016/17 £M Actual: 17.85

• 2017/18 £M Actual: 16.26

• 2018/19 £M Actual: 16.35

• 2019/20 £M Actual: 17.63

• 2020/21 £M Actual: 17.10

• 2021/22 £M Actual: 15.68

• 2022/23 £M Actual: 18.76

• 2022/23 £M Target: 20.22

* Excludes exceptional items and one-off IT development costs

2. Adjusted Lottery administration costs

The figures in this table [list] are for illustration only and show administration costs adjusted for inflation using inflation rates as defined by the Treasury's GDP deflators.

Actual Administration Costs*,**

- 2016/17 £M Actual: 15.02
- 2017/18 £M Actual: 15.61
- 2018/19 £M Actual: 15.37
- 2019/20 £M Actual: 16.34
- 2020/21 £M Actual: 14.85
- 2021/22 £M Actual: 13.71
- 2022/23 £M Actual: 17.43
- 2022/23 £M Target: 18.79
- * Excludes exceptional items and one-off IT development costs
- ** Figures have been adjusted for inflation using 2015/16 as the base year

3. Actual Lottery administration costs as a proportion of lottery income

Actual Administration Costs as a % of Lottery Income*

- 2016/17 Actual: 7.82%
- 2017/18 Actual: 7.07%
- 2018/19 Actual: 7.00%
- 2019/20 Actual: 7.08%
- 2020/21 Actual: 6.75%
- 2021/22 Actual: 6.18%
- 2022/23 Actual: 7.45%
- * Excludes exceptional items and one-off it development costs

Grants Processing Times

For our National Lottery Project Grants, we have undertaken to process applications to decision within the following turnaround times:

Size of Application: Applications for funding up to and including £15,000:

Turnaround Time: 6 weeks

Size of Application: Applications for funding for £15,001 and above:

Turnaround Time: 12 weeks

Since 2009/10 we have adopted a target of processing 90 per cent of all applications within our stated turnaround times. The thresholds were increased on 1 July 2013 from £10,000 to £15,000.

Year: 2018/19

Actual

• A: 96.44%

• B: 96.19%

• C: 96.40%

Year: 2019/20

Actual

• A: 99.32%

• B: 97.42%

• C: 98.94%

Year: 2020/21

Actual

• A: 94.95%

• B: 95.50%

• C: 95.06%

Year: 2021/22

Actual

A: 99.70%B: 87.90%C: 97.30%

Year: 2022/23

Actual

A: 99.88%B: 99.80%C: 99.87%

Year: 2009/10

Target

A: 90%B: 90%C: 90%

A % of applications for up to £15,000 processed in six weeks (up to end of January 2021) or in 10 weeks (from February 2021)

B % of applications for over £15,001 processed in 12 weeks (up to end of January 2021) or in 16 weeks (from February 2021)

C Overall % of applications processed within target time

In February 2021, Arts Council England temporarily changed the National Lottery Project Grants turnaround times, from 6/12 weeks to 10/16 weeks due to the increased demand the scheme was receiving.

Policy on additionality

Arts Council England and the organisations that distribute Lottery funds on its behalf recognise and respect the additionality principles of Lottery funding. Lottery funding enables us to extend the reach and increase the impact of the activity that we could undertake if only Exchequer funds were available. Together with the other Lottery distributors who make up the Lottery Forum, we have agreed to share the following common definition of additionality:

Lottery funding is distinct from government funding and adds value. Although it does not substitute for Exchequer expenditure, where appropriate it complements government and other programmes, policies and funding.

We and our delegates will have regard to the principles of additionality and this policy when we set the strategic objectives of our Lottery-funded programmes and when we decide how each programme will operate. We have used, and will continue to use, Lottery funding to fund specific time-limited activity that would not take place without the support of the Lottery.

Image credits

In order of appearance

[These credits refer to images used in the standard print version]

- U13s Poole Is NCO Under 13 Orchestra at Lighthouse Poole / Photo © Bill Hiskett
- Paraorchestra Smoosh! At Filwood Community Centre, Knowle West Bristol. Photo © Paul Blakemore
- Black. Photo © Robert Day
- East Durham Creates. Photo © Richard Kenworthy
- Take Over Festival Sept-Dec 2018. Photo © Stephen King
- Dr Darren Henley, CBE. Chief Executive, Arts Council. Photo
 © Sunderland Echo
- Paraorchestra Smoosh! At Filwood Community Centre, Knowle West Bristol. Photo © Paul Blakemore
- Extraordinary Bodies Waldos Circus of Magic and Terror.
 Predress Images © Steve Tanner
- Sir Nicholas Serota, Ch. Chair, Arts Council England. Photo
 © Hugo Glendenning
- Journey Exchange 2021 By Community Participants and Pirate Taxi at Morland Community Hub © Len Copland, Seed
 2
- Lightpool Festival 2022. Photo © Skyshots, Karl Houghton
- A Royal Wrap Party. Photo © Stephen King
- Fatima Niemogha in Antigone Photo © Mark Mcnulty
- Zara at the Piece Hall, Halifax (Detail). Photo © Chris Payne
- Sunshine International Arts. Photo © Sia
- The Batley Variations Project by 509 Arts. Photo © Tim Smith
- Participants from Open Door at Highlights Rural Touring Craft and Conflict Exhibition at Newbiggin Maritime Centre © Jason Thompson

- Club Origami by Takeshi Matsumoto Sedance 2021 (© Summer Dean)
- Portland Promettes by Miss High Leg Kick at B-Side Festival, Dorset 2018. Photo © Paul Box
- Star Wars Time and Tide
- Stopgap Dance Company Frock, 2019 (Detail). Photo © Chris Parkes. Background – British Textile Biennial 2021 (Detail). Photo © Lee Smile
- Lipa Primary and High School. Photo © Callum Mcmorran, Canteencreate
- Winter Droving, Penrith Photo © Graham Wynne
- Abandon Normal Devices Festival Impossible Perspectives Residency. Photo © David Bewick
- Hillyfield Primary Academy. Photo © The LPA, Xavier Fiddes
- Abandon Normal Devices Festival Impossible Perspectives Residency. Photo © David Bewick
- Grandson Scott Performing in Old Boy. Photo © Jason Thompson
- Lightpool Festival 2022. Photo © Martin Bostock
- The Hatchling Trigger (Detail). Photo © Dom Moore
- I Told My Mum I Was Going on an R.E. Trip. Photo © Robert Day
- Icon Theatre. Photo © Simon Kelsey Oct 2021
- Collective Encounters. Photo © AB Photography
- Zara At The Piece Hall, Halifax. Photo © Chris Payne
- Theatre Orchard. Dizzy O Dare. Photo © Paul Blakemore
- Activity At Mima. Photo © Judy Hume

Contact and accessibility

Arts Council England The Hive 49 Lever Street Manchester M1 1FN

Website www.artscouncil.org.uk
Phone 0161 934 4317
Email enquiries@artscouncil.org.uk
Textphone 020 7973 6564

Arts Council England is the trading name of The Arts Council of England.

Charity registration number 1036733.

You can get this document in Braille, in large print, on audio CD, and in various electronic formats. Please contact us if you need any of these.

We are committed to being open and accessible. We welcome all comments on our work.

Please send these comments to our Enquiries Team at:

The Hive, 49 Lever Street, Manchester, M1 1FN. Or use the contact form on our website at:

www.artscouncil.org.uk/contact-us

© Arts Council England, 2023

ISBN 978-1-5286-4174-6 E02924984

Awarding funds from The National Lottery